2020

Twentieth Century Baseball Association











\$44-HH Austin Giovanny Gallegos Riley

Daniel Zack Ponce de Leon Littell **\$23-WC**







\$38-HH Luis Urias









\$34-GU Ranger Suarez



\$30-EA Trent Grisham

Kevin

Ginkel



\$28-AR Casey Sadler



\$26-LI Sam Hilliard

Rowan Wick **\$16-MR**



Josh **Taylor \$21-GU**







	A	В	C	D	E	F	G	H	I	J	K	L
1	TCBA FR	EE AGENT	DRAFT Ma	rch 14, 202	0							
2	TEAM	Round #1	Round #2	Round #3	Round #4	Round #5	Round #6	Round #7	Round #8	Round #9	Round #10	Round #11
3	Silver Spring	Urshela(ID)	Yamamoto	Viloria	S.Anderson	M.Barnes	T.Clark					
4	Rapidan	C.Walker	M.Kelly	Pannone	Cortez	Peters	W.Castillo	M.Taylor	Tarpley	Duggar		
5	Hilton Head	B.McKay	McGuire	Lovelady	Erlin	C.Davis						
6	Bethsda	Civale	(NE) Ford	Cordero	Bryce	Plawicki	Drury					
7	Fargo	Canning	Kikuchi	(ss) Straw	Au.Nola	Van Meter	France	Gallagher	Hale	Crichton	E.Swanson	
8	Bradenton	Cease	N.Lowe	Beaty	H.Castro	Trevino	Farmer	Fulmer				
9	Hor'shoe Bay	Haseley	Long	Munoz	Toro	Alexander	Collins	B.Martin	Agrazel	Font	C.Buchholz	M.Reynolds
10	Arlington	D.Santana	(EA) Wojciechow	T.Cole	J.Rogers	Jurado	Bowman	L.Bard	Goins			
11	Newark	(L) M.Keller	(LI) Beede	(HH) Naylor	Dubon							
12	Innisfree	Turnbull	Beeks	Buttrey	Ri.Martin	Perdomo	Walden	Ynoa	Whistler	Demerrit		
13	Waukesha	Bassit	V.Reyes	R.Ruiz	Alonso	Thaiss						
14	Gunpowder	Alberto	Thornton	Nido	Rengifo	D.Smith Jr	Cessa					
15	Rochester	(HH) Solak	Duffy	Solano	Y.Lopez	Kittrige						
16	Beacon	(ss) Houser	(LI) Webb	Santander	W.Castro	Brosseau	Margevicious					
17	Evanston	A.Young	Milone	K.Ryan	Stephanson	Murphy						
18	Morgantown	H.Ramirez	Marshall	Waguespeck	Stratton	Montero						
19	Eastport	Tauchmann	N.Anderson	Berti	T.Hill	Kinley	Quinn					
20	Farmington	Stalling	Drake	Vogt	Clase	Estevez	Maile					
21	Scranton	Sandoval	Tucker	J.Rojas	Fr.Valdez	Poche						
22	West Coast	Allard	Voth	S.Brown	Goode	Y.Garcia	Webb	Wendelken	Barlow			
23	Hereford	James	I.Diaz	Lambert	(RO) Starling	Hernandez	Chang	Diaz				
24	Long Island	Quantrill	(HH) J.Suarez	(NE) Dickerson	(NE) Baez	Rainey	A.Adams					
25	Mimosa	Cooper	Kolarek	Garneau	M.Freeman	(BB) Locastro	R.Harper	C.Gonzales	Travis	Lopes		
26	Edinburgh	(ss) N.Lopez	Tellez	(ss) Helsley	A.Bass	(ss) Daza	C.Stewart	Shafer	Wynns	D.Lugo	Newberry	
27		Draft Rookie	Austion									
	FAI	KOOKIE	Auction +					(•









1-Starling Marte, CF 2-Eric Sogard, 2B 3-Nolan Arenado, 3B 4-Michael Brantley, LF 5-Ramon Laureano, RF 6-Jean Segura, SS 7-Paul Goldschmidt, 1B 8-Roberto Perez, C

9-Gerrit Cole, P



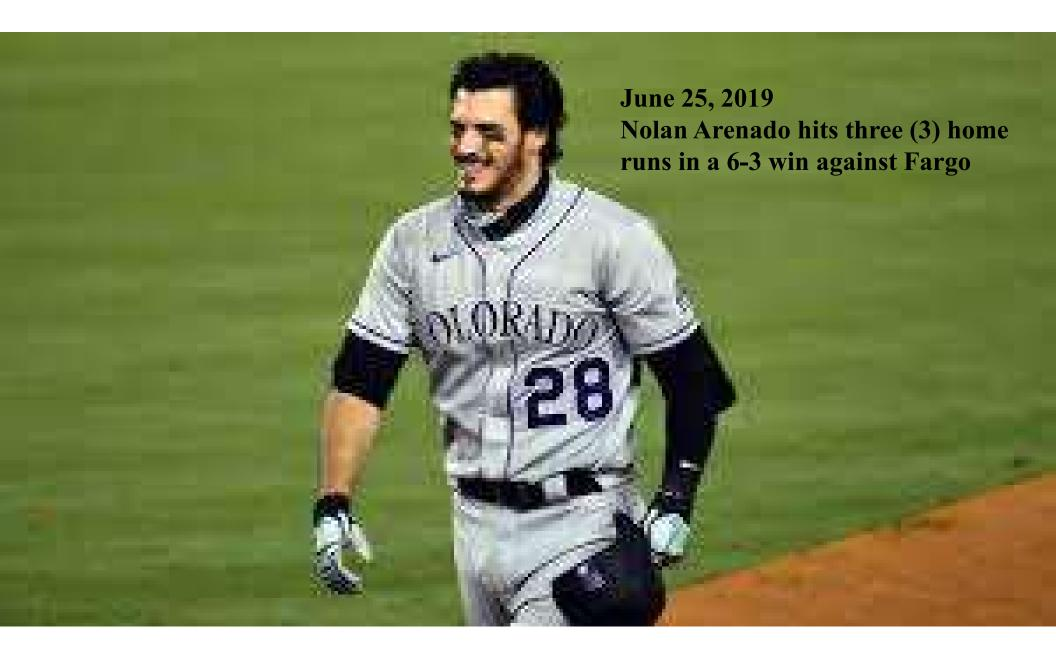
Bob Braun

207 Landover Drive Richlands, NC 28574 (919) 478-6080 Vitabob66@gmail.com

😭 U-TCBA20 - Beac	on Bra	aves - Pla	ayer Batt	ing																	
35 Players	Tm	Lg	AVG	G	AB	R	Н	2 B	3B	HR	тв	RBI	SO	BB	ASB	SB	CS	SBP	GDP		
ROE, C.	BB	TCBA	.500	20	2	1	1	0	0	0	1	1	0	1	0	0	0	-	0		
PRESSLY, R.	BB	TCBA	.500	51	2	0	1	0	0	0	1	0	0	0	0	0	0	-	0		
CASTRO, W.	BB	TCBA	.412	10	34	7	14	2	0	0	16	3	7	4	0	0	0		2	A SAM TRA	
ARENADO, N.	BB	TCBA	.345	152	592	117	204	35	3	49	392	134	86	48	10	4	6	40.0	7		
BROSSEAU, M.	BB	TCBA	.336	59	140	23	47	8	1	7	78	28	38	8	1	1	0	100.0	4		
BRANTLEY, M.	BB	TCBA	.323	137	474	70	153	32	1	24	259	84	51	41	2	1	1	50.0	11		
PEREZ, H.	BB	TCBA	.316	23	38	7	12	2	0	5	29	15	12	1	1	1	0	100.0	0		
WALKER, N.	BB	TCBA	.280	88	132	19	37	12	0	4	61	17	33	17	0	0	0	-	1	ର୍ପ	
LAUREANO, R.	BB	TCBA	.277	131	429	69	119	28	4	19	212	72	120	25	18	15	3	83.3	3	EO.	
GOLDSCHMIDT, P.	BB	TCBA	.273	162	582	83	159	22	2	32	281	100	148	64	1	1	0	100.0	8		
HEYWARD, J.	BB	TCBA	.271	94	229	44	62	8	2	11	107	30	42	22	12	9	3	75.0	1		
SOGARD, E.	BB	TCBA	.269	128	412	61	111	18	0	12	165	45	76	30	8	5	3	62.5	3	THE REAL PROPERTY OF THE REAL	
LOCASTRO, T.	BB	TCBA	.262	25	65	9	17	1	2	0	22	5	14	2	14	14	0	100.0	1		
MARTE, S.	BB	TCBA	.261	136	525	96	137	40	5	22	253	54	83	21	36	32	4	88.9	10		
SEGURA, J.	BB	TCBA	.252	151	571	70	144	30	2	15	223	54	94	29	11	9	2	81.8	5	LEAGUE LEADERS	
REDDICK, J.	BB	TCBA	.247	108	235	25	58	7	1	5	82	23	36	12	4	2	2	50.0	5	LEAGUE LEADERS	- 1
PEREZ, R.	BB	TCBA	.239	138	393	42	94	8	1	25	179	77	112	43	0	0	0		15	ARENADO	
HECHAVARRIA, A.	BB	TCBA	.234	75	171	26	40	8	1	10	80	22	42	7	3	2	1	66.7	3	NOLAN	
LEON, S.	BB	TCBA	.207	25	58	3	12	0	0	2	18	5	12	4	0	0	0	-	1	teres and	
BADER, H.	BB	TCBA	.204	66	113	25	23	3	0	4	38	13	33	16	16	12	4	75.0	2		
SUCRE, J.	BB	TCBA	.184	41	98	7	18	3	0	0	21	3	16	7	0	0	0	-	3		
PAXTON, J.	BB	TCBA	.169	29	59	5	10	3	0	0	13	3	20	2	0	0	0	-	0		
HERNANDEZ, E.	BB	TCBA	.154	10	13	1	2	0	0	0	2	1	7	0	0	0	0	-	0		N
MONTAS, F.	BB	TCBA	.150	16	40	4	6	0	0	0	6	2	11	3	0	0	0	-	0		
COLE, G.	BB	TCBA	.145	32	76	9	11	2	0	0	13	1	21	4	0	0	0	-	4		and a
JACKSON, L.	BB	TCBA	.111	47	9	0	1	0	0	0	1	0	6	2	0	0	0	-	0	4 48	-
LOPEZ, P.	BB	TCBA	.108	17	37	1	4	3	0	0	7	0	22	0	0	0	0	-	0		100
BUMGARNER, M.	BB	TCBA	.103	33	68	9	7	0	0	0	7	2	33	10	0	0	0	-	0		
KRATZ, E.	BB	TCBA	.087	12	23	2	2	2	0	0	4	1	3	3	0	0	0	-	0		
STROMAN, M.	BB	TCBA	.013	33	76	2	1	0	0	0	1	1	30	0	0	0	0	-	2	* - *	1
GILES, K.	BB	TCBA	.000	52	3	0	0	0	0	0	0	0	1	0	0	0	0	-	0		8
GOTT, T.	BB	TCBA	.000	15	2	0	0	0	0	0	0	0	1	0	0	0	0	-	0		
KAHNLE, T.	BB	TCBA	.000	51	3	0	0	0	0	0	0	0	1	0	0	0	0	-	0	PERENNIAL	
NERIS, H.	BB	TCBA	.000	60	3	0	0	0	0	0	0	0	1	0	0	0	0		0	NEL STAPS	
HENDRIKS, L.	BB	TCBA	.000	61	2	0	0	0	0	0	0	0	0	0	0	0	0	-	0	PAUL GOLDSCH MIDT	
Beacon Braves			.264	2288	5709	837	1507	277	25	246	2572	796	1212	426	137	108	29	78.8	91	ST LOUIS OMDIVUS"	-

😭 U-TCBA20 - Beac	on Bra	aves - Pla	ayer Batt	ing											[
35 Players	Tm	Lg	AVG	OBP	SLG	OPS	ISO	SECA	ТА	RCON	RC	RC/G	PA	IBB	HBP	SH	SF	
ROE, C.	BB	TCBA	.500	.500	.500	1.000	.000	.500	2.000	.5	.9	12.0	4	0	0	0	1	
PRESSLY, R.	BB	TCBA	.500	.500	.500	1.000	.000	.000	1.000	.2	.5	13.5	2	0	0	0	0	
CASTRO, W.	BB	TCBA	.412	.474	.471	.944	.059	.176	.909	3.4	7.2	8.8	38	0	0	0	0	
ARENADO, N.	BB	TCBA	.345	.392	.662	1.054	.318	.395	1.117	71.2	152.6	10.1	653	8	4	0	9	
BROSSEAU, M.	BB	TCBA	.336	.367	.557	.924	.221	.286	.897	11.2	27.8	7.6	150	0	0	0	2	
BRANTLEY, M.	BB	TCBA	.323	.377	.546	.924	.224	.310	.913	38.4	96.4	7.7	522	4	3	0	4	
PEREZ, H.	BB	TCBA	.316	.333	.763	1.096	.447	.500	1.192	5.0	9.9	10.3	39	0	0	0	0	
WALKER, N.	BB	TCBA	.280	.362	.462	.825	.182	.311	.813	6.7	23.3	6.5	150	0	0	0	0	
LAUREANO, R.	BB	TCBA	.277	.317	.494	.811	.217	.303	.804	18.5	69.5	5.8	461	2	2	0	5	
GOLDSCHMIDT, P.	BB	TCBA	.273	.347	.483	.829	.210	.321	.810	28.5	100.2	6.2	652	3	3	0	3	
HEYWARD, J.	BB	TCBA	.271	.335	.467	.802	.197	.319	.813	9.4	37.7	5.9	255	2	1	1	2	
SOGARD, E.	BB	TCBA	.269	.318	.400	.718	.131	.209	.651	2.8	53.6	4.7	444	1	0	0	2	
LOCASTRO, T.	BB	TCBA	.262	.351	.338	.690	.077	.323	.918	4.5	10.7	5.9	74	0	7	0	0	
MARTE, S.	BB	TCBA	.261	.306	.482	.788	.221	.314	.796	21.9	78.6	5.2	563	1	14	1	2	
SEGURA, J.	BB	TCBA	.252	.296	.391	.686	.138	.201	.618	-1.7	67.6	4.2	609	0	7	0	2	
REDDICK, J.	BB	TCBA	.247	.282	.349	.631	.102	.153	.522	-6.6	22.0	3.2	248	0	0	0	1	
PEREZ, R.	BB	TCBA	.239	.314	.455	.770	.216	.326	.707	9.5	52.9	4.6	437	4	0	0	0	
HECHAVARRIA, A.	BB	TCBA	.234	.280	.468	.748	.234	.281	.689	2.0	21.6	4.3	183	1	4	1	0	
LEON, S.	BB	TCBA	.207	.270	.310	.580	.103	.172	.489	-2.5	5.0	2.8	64	0	1	1	0	
BADER, H.	BB	TCBA	.204	.333	.336	.670	.133	.345	.750	1.3	14.5	4.0	136	0	6	1	0	
SUCRE, J.	BB	TCBA	.184	.252	.214	.467	.031	.102	.361	-7.7	5.2	1.7	107	1	2	0	0	
PAXTON, J.	BB	TCBA	.169	.197	.220	.417	.051	.085	.306	-6.0	2.9	1.5	66	0	0	5	0	
HERNANDEZ, E.	BB	TCBA	.154	.154	.154	.308	.000	.000	.182	-1.8	.4	.8	14	0	0	1	0	
MONTAS, F.	BB	TCBA	.150	.209	.150	.359	.000	.075	.265	-4.8	1.6	1.2	45	0	0	2	0	
COLE, G.	BB	TCBA	.145	.185	.171	.356	.026	.079	.246	-9.2	2.3	.8	89	0	0	8	1	
JACKSON, L.	BB	TCBA	.111	.273	.111	.384	.000	.222	.375	9	.5	1.5	12	0	0	1	0	
LOPEZ, P.	BB	TCBA	.108	.108	.189	.297	.081	.081	.212	-5.4	.9	.6	42	0	0	5	0	
BUMGARNER, M.	BB	TCBA	.103	.218	.103	.321	.000	.147	.279	-8.7	2.5	1.0	83	0	0	5	0	
KRATZ, E.	BB	TCBA	.087	.222	.174	.396	.087	.217	.381	-2.3	1.1	1.4	27	0	1	0	0	
STROMAN, M.	BB	TCBA	.013	.013	.013	.026	.000	.000	.013	-18.3	0	0	80	0	0	4	0	
GILES, K.	BB	TCBA	.000	.000	.000	.000	.000	.000	.000	8	.0	.0	3	0	0	0	0	
GOTT, T.	BB	TCBA	.000	.000	.000	.000	.000	.000	.000	5	.0	.0	3	0	0	1	0	
KAHNLE, T.	BB	TCBA	.000	.000	.000	.000	.000	.000	.000	8	.0	.0	3	0	0	0	0	
NERIS, H.	BB	TCBA	.000	.000	.000	.000	.000	.000	.000	8	.0	.0	3	0	0	0	0	
HENDRIKS, L.	BB	TCBA	.000	.000	.000	.000	.000	.000	.000	5	.0	.0	2	0	0	0	0	
Beacon Braves			.264	.319	.451	.770	.187	.275	.731	155.9	830.4	5.1	6263	27	55	37	34	

😭 U-TCBA20 - Be	acon E	Braves - P	layer Pit	ching															×	
16 Pitchers	Tm	Lg	w				RA G				QS	IP	н	R EF						
PRESSLY, R.	BB	TCBA	7	3	.700		.77 51		0	0	0	61.0	32	13 12	27	62				
GILES, K.	BB	TCBA	7	2	.778	5 2	.07 52	. 0	0	0	0	61.0	28	16 14	4 8	66	21	1		
SUCRE, J.	BB	TCBA	0	0	18	0 2	.25 2	. 0	0	0	0	4.0	2	1 1	10	1	4	4		
ROE, C.	BB	TCBA	2	1	.667	2 2	.32 20	0	0	0	0	31.0	24	16 8	B 3	37	18	B		
HENDRIKS, L.	BB	TCBA	5	6	.455	36 2	.88 61	0	0	0	0	65.2	38	23 2	19	74	19	9		
LOPEZ, P.	BB	TCBA	12	3	.800	0 2	.91 17	17	1	1	10	105.0	89	34 34	4 12	89	26	6		
COLE, G.	BB	TCBA	17	7	.708	0 3	.04 32	31	8	3	21	224.2	149	79 70	5 39	281	53	3		
MONTAS, F.	BB	TCBA	7	4	.636	0 3	.24 16	16	1	1	9	108.1	86	46 39	9 17	114	23	3		
STROMAN, M.	BB	TCBA	12	5	.706	0 3	.35 33	33	3	1	19	206.2	164	85 7	7 29	194	58	В		
NERIS, H.	BB	TCBA	2	0 1	.000	3 3	.77 60	0	0	0	0	57.1	39	25 24	4 8	61	23	3		
PAXTON, J.	BB	TCBA	15	7	.682	0 3	.87 29	27	4	2	15	172.0	152	78 74	4 29	183	73	3		
BUMGARNER, M.	BB	TCBA	16	8	.667	0 4	.51 33	33	3	1	16	211.1	206 1	08 10	6 34	202	71	1		Tepes
JACKSON, L.	BB	TCBA	2	1	.667	4 4	.88 47	0	0	0	0	55.1	64	34 30	0 12	59	34	4		
KAHNLE, T.	BB	TCBA	4	5	.444	0 5	.07 51	0	0	0	0	60.1	49	35 34	4 9	65	24	4		
GOTT, T.	BB	TCBA	1	0 1	.000	2 6	.10 15	0	0	0	0	20.2	27	15 14	4 3	20	4	4		
HERNANDEZ, E.	BB	TCBA	0	1	.000	1 6	.39 10	5	1	0	1	43.2	69	36 3	1 10	41	17	7		
Beacon Braves			109	53	.673	55 3	.60 529	162	21	9	91 1	488.0	1218 6	44 59	5 229	1549	487	7		
																				Giany
16 Pitchers	Tm	Lg	SUP/9) R/9	ER4	A BF/	9 BR/9	H/9	BB/9	SO/9	HR/9	ERPT	OBA	BF	BR	IBB	НВ	WP	вк	Guan Guan
16 Pitchers PRESSLY, R.	Tm BB	Lg TCBA	SUP/9		_			H/9 4.7	BB/9 2.5	SO/9 9.1	HR/9 1.03	ERPT 18.2		BF 232	BR 49	IBB 2	HB 0	WP 1	BK 0	Gian Gian
			-	1.92	2 1.7	7 34.	2 7.2						OBA					<u>WP</u> 1 0		Gian gian
PRESSLY, R.	BB	TCBA	.0) 1.92) 2.36	2 1.77 6 2.07	7 34. 7 34.	2 7.2 1 7.1	4.7 4.1	2.5	9.1	1.03	18.2	OBA .150	232	49		0	WP 1 0 1	0	Gian -
PRESSLY, R. GILES, K.	BB BB	TCBA TCBA	0. 0.) 1.92) 2.36) 2.25	2 1.77 6 2.07 5 2.25	7 34. 7 34. 5 36.	2 7.2 1 7.1 0 13.5	4.7 4.1 4.5	2.5 3.0	9.1 9.7	1.03 1.18	18.2 16.2	OBA .150 .135	232 231	49 48	2	0 0	WP 1 0 1 0	0 0	
PRESSLY, R. GILES, K. SUCRE, J.	BB BB BB	TCBA TCBA TCBA	0. 0. 0.) 1.92) 2.36) 2.25) 4.65	2 1.77 6 2.07 5 2.29 5 2.32	7 34. 7 34. 5 36. 2 39.	2 7.2 1 7.1 0 13.5 8 12.8	4.7 4.1 4.5	2.5 3.0 9.0	9.1 9.7 2.3	1.03 1.18 .00	18.2 16.2 1.0	OBA .150 .135 .167	232 231 16	49 48 6	2	0 0 0	1 0 1	0 0 0	Gran Contraction of the second
PRESSLY, R. GILES, K. SUCRE, J. ROE, C.	BB BB BB BB	TCBA TCBA TCBA TCBA	0. 0. 0. 0.) 1.92) 2.36) 2.25) 4.65) 3.15	2 1.77 6 2.07 5 2.29 5 2.32 5 2.88	7 34. 7 34. 5 36. 2 39. 8 35.	2 7.2 1 7.1 0 13.5 8 12.8 1 8.1	4.7 4.1 4.5 7.0 5.2	2.5 3.0 9.0 5.2	9.1 9.7 2.3 10.7	1.03 1.18 .00 .87	18.2 16.2 1.0 7.3	OBA .150 .135 .167 .205	232 231 16 137	49 48 6 44	2	0 0 0 2	1 0 1 0	0 0 0 0	Grand Grand House
PRESSLY, R. GILES, K. SUCRE, J. ROE, C. HENDRIKS, L.	BB BB BB BB BB	TCBA TCBA TCBA TCBA TCBA TCBA	0. 0. 0. 0.) 1.92) 2.36) 2.25) 4.65) 3.15 2 2.91	2 1.77 6 2.07 5 2.25 5 2.32 5 2.32 5 2.88 1 2.91	7 34.1 7 34.1 5 36.1 2 39.1 8 35.1 1 36.1	2 7.2 1 7.1 0 13.5 8 12.8 1 8.1 0 10.4	4.7 4.1 4.5 7.0 5.2 7.6	2.5 3.0 9.0 5.2 2.6	9.1 9.7 2.3 10.7 10.1	1.03 1.18 .00 .87 1.23	18.2 16.2 1.0 7.3 11.5	OBA .150 .135 .167 .205 .165	232 231 16 137 256	49 48 6 44 59	2	0 0 0 2 2	1 0 1 0 2	0 0 0 0	P PLIMA ADISON
PRESSLY, R. GILES, K. SUCRE, J. ROE, C. HENDRIKS, L. LOPEZ, P.	BB BB BB BB BB BB	TCBA TCBA TCBA TCBA TCBA TCBA	.0 .0 .0 .0 .0 6.2	1.92 2.36 2.25 4.65 3.15 2.91 3.16	2 1.77 6 2.07 5 2.29 5 2.32 5 2.32 5 2.88 1 2.97 6 3.04	7 34.: 7 34.: 5 36.: 2 39.: 8 35.: 1 36.: 4 34.:	2 7.2 1 7.1 0 13.5 8 12.8 1 8.1 0 10.4 7 8.2	4.7 4.1 4.5 7.0 5.2 7.6	2.5 3.0 9.0 5.2 2.6 2.1	9.1 9.7 2.3 10.7 10.1 7.6	1.03 1.18 .00 .87 1.23 1.03	18.2 16.2 1.0 7.3 11.5 18.0	OBA .150 .135 .167 .205 .165 .234	232 231 16 137 256 420	49 48 6 44 59 121	2	0 0 2 2 7	1 0 1 0 2	0 0 0 0 0	P BUMICARNER
PRESSLY, R. GILES, K. SUCRE, J. ROE, C. HENDRIKS, L. LOPEZ, P. COLE, G.	BB BB BB BB BB BB	TCBA TCBA TCBA TCBA TCBA TCBA TCBA	.0 .0 .0 .0 6.2 5.3	1.92 2.36 2.25 4.65 3.15 2.91 3.16 3.16 3.16 3.16 3.16	2 1.77 6 2.07 5 2.29 5 2.33 5 2.88 1 2.99 6 3.04 2 3.24	7 34.: 7 34.: 5 36.: 2 39.: 8 35.: 1 36.: 4 34.: 4 36.:	2 7.2 1 7.1 0 13.5 8 12.8 1 8.1 0 10.4 7 8.2 8 9.9	4.7 4.1 4.5 7.0 5.2 7.6 6.0	2.5 3.0 9.0 5.2 2.6 2.1 2.1	9.1 9.7 2.3 10.7 10.1 7.6 11.3	1.03 1.18 .00 .87 1.23 1.03 1.56	18.2 16.2 1.0 7.3 11.5 18.0 35.2	OBA .150 .135 .167 .205 .165 .234 .186	232 231 16 137 256 420 867	49 48 6 44 59 121 205	2 1 0 0 1 1	0 0 2 2 7 4	1 0 1 0 2 0 0	0 0 0 0 0 0	P BUMGARNER
PRESSLY, R. GILES, K. SUCRE, J. ROE, C. HENDRIKS, L. LOPEZ, P. COLE, G. MONTAS, F.	BB BB BB BB BB BB BB	TCBA TCBA TCBA TCBA TCBA TCBA TCBA TCBA	.0 .0 .0 .0 6.2 5.3 6.2	1.92 2.36 2.36 2.25 4.65 3.15 2.91 3.16 3.3.16 3.3.16 3.3.16 3.3.16 3.3.17	2 1.77 6 2.07 5 2.29 5 2.32 5 2.88 1 2.97 6 3.04 2 3.24 0 3.33	7 34.1 7 34.2 5 36.1 2 39.1 8 35.2 1 36.1 4 34.2 5 36.1 36.1 36.1 5 36.1	2 7.2 1 7.1 0 13.5 8 12.8 1 8.1 0 10.4 7 8.2 8 9.9 7 10.1	4.7 4.1 4.5 7.0 5.2 7.6 6.0 7.1	2.5 3.0 9.0 5.2 2.6 2.1 2.1 1.9	9.1 9.7 2.3 10.7 10.1 7.6 11.3 9.5	1.03 1.18 .00 .87 1.23 1.03 1.56 1.41	18.2 16.2 1.0 7.3 11.5 18.0 35.2 14.6	OBA .150 .135 .167 .205 .165 .234 .186 .213	232 231 16 137 256 420 867 443	49 48 6 44 59 121 205 119	2 1 0 0 1 1 0	0 0 2 2 7 4 10	1 0 1 0 2 0 0 2	0 0 0 0 0 0 0	P BUMCARNER
PRESSLY, R. GILES, K. SUCRE, J. ROE, C. HENDRIKS, L. LOPEZ, P. COLE, G. MONTAS, F. STROMAN, M.	BB BB BB BB BB BB BB BB	TCBA TCBA TCBA TCBA TCBA TCBA TCBA TCBA	.0 .0 .0 .0 6.2 5.3 6.2 4.7	1.92 2.36 2.25 4.65 3.15 2.91 3.16 2.3.82 3.70 3.92	2 1.77 5 2.01 5 2.25 5 2.32 5 2.34 5 2.86 1 2.91 6 3.04 2 3.24 0 3.33 2 3.77	7 34.1 7 34.2 5 36.1 2 39.1 8 35.2 1 36.1 4 34.1 5 36.1 5 36.1 7 36.2 7 36.3 7 36.3	2 7.2 1 7.1 0 13.5 8 12.8 1 8.1 0 10.4 7 8.2 8 9.9 7 10.1 3 9.1	4.7 4.1 4.5 7.0 5.2 7.6 6.0 7.1 7.1	2.5 3.0 9.0 5.2 2.6 2.1 2.1 1.9 2.5	9.1 9.7 2.3 10.7 10.1 7.6 11.3 9.5 8.4	1.03 1.18 .00 .87 1.23 1.03 1.56 1.41 1.26	18.2 16.2 1.0 7.3 11.5 18.0 35.2 14.6 25.3	OBA .150 .135 .167 .205 .165 .234 .186 .213 .213	232 231 16 137 256 420 867 443 843	49 48 6 44 59 121 205 119 231	2 1 0 0 1 1 0 0	0 0 2 2 7 4 10 9	1 0 1 0 2 0 0 0 2 6	0 0 0 0 0 0 0 0	
PRESSLY, R. GILES, K. SUCRE, J. ROE, C. HENDRIKS, L. LOPEZ, P. COLE, G. MONTAS, F. STROMAN, M. NERIS, H.	BB BB BB BB BB BB BB BB BB	TCBA TCBA TCBA TCBA TCBA TCBA TCBA TCBA	.0 .0 .0 6.2 5.3 6.2 4.7 .0	1.92 2.36 2.25 4.65 3.15 2.91 3.16 2.3.82 7.3.70 3.92 4.08	2 1.77 6 2.07 5 2.29 5 2.32 5 2.88 1 2.97 6 3.04 2 3.24 0 3.33 2 3.77 8 3.88	7 34. 7 34. 5 36. 2 39. 8 35. 1 36. 4 36. 5 36. 7 36 7 36 7 36 7 38	2 7.2 1 7.1 0 13.5 8 12.8 1 8.1 0 10.4 7 8.2 8 9.9 7 10.1 3 9.1 3 12.1	4.7 4.1 4.5 7.0 5.2 7.6 6.0 7.1 7.1 6.1	2.5 3.0 9.0 5.2 2.6 2.1 2.1 1.9 2.5 2.8	9.1 9.7 2.3 10.7 10.1 7.6 11.3 9.5 8.4 9.6	1.03 1.18 .00 .87 1.23 1.03 1.56 1.41 1.26 1.26	18.2 16.2 1.0 7.3 11.5 18.0 35.2 14.6 25.3 4.4	OBA .150 .135 .167 .205 .165 .234 .186 .213 .213 .213 .194	232 231 16 137 256 420 867 443 843 231	49 48 6 44 59 121 205 119 231 58	2 1 0 0 1 1 1 0 0 5	0 0 2 2 7 4 10 9 1	1 0 1 0 2 0 0 0 2 6	0 0 0 0 0 0 0 0 0	P BUMGARNER
PRESSLY, R. GILES, K. SUCRE, J. ROE, C. HENDRIKS, L. LOPEZ, P. COLE, G. MONTAS, F. STROMAN, M. NERIS, H. PAXTON, J.	BB BB BB BB BB BB BB BB BB BB	TCBA TCBA TCBA TCBA TCBA TCBA TCBA TCBA	.0 .0 .0 6.2 5.3 6.2 4.7 .0 4.7	1.92 2.360 2.250 4.65 3.152 2.91 3.162 3.162 3.316 3.316 3.316 3.317 3.316 3.316 3.316 3.316 3.316 3.317 3.327 3.92 7 4.08 5 4.60	2 1.77 6 2.07 5 2.29 5 2.88 1 2.97 6 3.04 2 3.24 0 3.33 2 3.77 8 3.88 0 4.57	7 34. 7 34. 5 36. 2 39.4 8 35. 1 36.4 4 36.4 5 36.6 7 36.7 7 36.3 7 38.3 1 38.4	2 7.2 1 7.1 0 13.5 8 12.8 1 8.1 0 10.4 7 8.2 8 9.9 7 10.1 3 9.1 3 12.1 5 12.3	4.7 4.1 4.5 7.0 5.2 7.6 6.0 7.1 7.1 6.1 8.0	2.5 3.0 9.0 5.2 2.6 2.1 2.1 1.9 2.5 2.8 3.8	9.1 9.7 2.3 10.7 10.1 7.6 11.3 9.5 8.4 9.6 9.6	1.03 1.18 .00 .87 1.23 1.03 1.56 1.41 1.26 1.26 1.52	18.2 16.2 1.0 7.3 11.5 18.0 35.2 14.6 25.3 4.4 11.1	OBA .150 .135 .167 .205 .165 .234 .186 .213 .213 .213 .194 .237	232 231 16 137 256 420 867 443 843 231 732	49 48 6 44 59 121 205 119 231 58 231	2 1 0 0 1 1 1 0 0 5 0	0 0 2 2 7 4 10 9 1 6	1 0 1 0 2 0 0 0 2 6	0 0 0 0 0 0 0 0 0	BUMCARNER
PRESSLY, R. GILES, K. SUCRE, J. ROE, C. HENDRIKS, L. LOPEZ, P. COLE, G. MONTAS, F. STROMAN, M. NERIS, H. PAXTON, J. BUMGARNER, M.	BB BB BB BB BB BB BB BB BB BB BB	TCBA TCBA TCBA TCBA TCBA TCBA TCBA TCBA	.0 .0 .0 6.2 5.3 6.2 4.7 .0 4.7 5.5	1.92 2.36 2.25 4.65 3.15 2.91 3.16 2.382 3.16 3.316 3.317 3.32 3.32 3.92 4.08 5.53	2 1.77 6 2.07 5 2.29 5 2.33 5 2.86 1 2.97 6 3.04 2 3.24 0 3.32 2 3.77 8 3.88 0 4.57 3 4.88	7 34 7 34 5 36 2 39 8 35 1 36 4 36 7 36 7 36 7 36 7 38 1 38 8 41	2 7.2 1 7.1 0 13.5 8 12.8 1 8.1 0 10.4 7 8.2 8 9.9 7 10.1 3 9.1 3 12.1 5 12.3 2 16.1	4.7 4.1 4.5 7.0 5.2 7.6 6.0 7.1 7.1 6.1 8.0 8.8 10.4	2.5 3.0 9.0 5.2 2.6 2.1 2.1 1.9 2.5 2.8 3.8 3.0	9.1 9.7 2.3 10.7 10.1 7.6 11.3 9.5 8.4 9.6 9.6 8.6	1.03 1.18 .00 .87 1.23 1.03 1.56 1.41 1.26 1.26 1.52 1.45	18.2 16.2 1.0 7.3 11.5 18.0 35.2 14.6 25.3 4.4 11.1 -1.4	OBA .150 .135 .167 .205 .165 .234 .186 .213 .213 .194 .237 .252	232 231 16 137 256 420 867 443 843 231 732 905	49 48 6 44 59 121 205 119 231 58 231 288	2 1 0 0 1 1 1 0 0 5 0	0 0 2 2 7 4 10 9 1 6 11	1 0 1 0 2 0 0 0 2 6	0 0 0 0 0 0 0 0 0 0	BUNCARNER
PRESSLY, R. GILES, K. SUCRE, J. ROE, C. HENDRIKS, L. LOPEZ, P. COLE, G. MONTAS, F. STROMAN, M. NERIS, H. PAXTON, J. BUMGARNER, M. JACKSON, L.	BB BB BB BB BB BB BB BB BB BB BB BB	TCBA TCBA TCBA TCBA TCBA TCBA TCBA TCBA	.0 .0 .0 6.2 5.3 6.2 4.7 .0 4.7 5.5 .0	1.92 2.36 2.25 4.65 3.15 2.91 3.16 2.382 7.3.70 3.92 7.4.08 5.53 5.52	2 1.77 6 2.07 5 2.29 5 2.33 5 2.88 1 2.97 6 3.04 2 3.24 0 3.32 2 3.77 8 3.88 0 4.57 3 4.88 2 5.07	7 34 7 34 5 36 2 39 8 35 1 36 4 36 7 36 7 36 7 36 7 38 1 38 1 38 7 37	2 7.2 1 7.1 0 13.5 8 12.8 1 8.1 0 10.4 7 8.2 8 9.9 7 10.1 3 9.1 3 12.1 5 12.3 2 16.1 4 11.0	4.7 4.1 4.5 7.0 5.2 7.6 6.0 7.1 7.1 6.1 8.0 8.8 10.4 7.3	2.5 3.0 9.0 5.2 2.6 2.1 2.1 1.9 2.5 2.8 3.8 3.0 5.5	9.1 9.7 2.3 10.7 10.1 7.6 11.3 9.5 8.4 9.6 9.6 8.6 9.6	1.03 1.18 .00 .87 1.23 1.03 1.56 1.41 1.26 1.52 1.45 1.95	18.2 16.2 1.0 7.3 11.5 18.0 35.2 14.6 25.3 4.4 11.1 -1.4 -2.6	OBA .150 .135 .167 .205 .165 .234 .186 .213 .213 .213 .194 .237 .252 .298	232 231 16 137 256 420 867 443 843 231 732 905 253	49 48 6 44 59 121 205 119 231 58 231 288 99	2 1 0 0 1 1 1 0 0 5 0	0 0 2 2 7 4 10 9 1 6 11 1	1 0 1 0 2 0 0 0 2 6	0 0 0 0 0 0 0 0 0 0 0 0 0	
PRESSLY, R. GILES, K. SUCRE, J. ROE, C. HENDRIKS, L. LOPEZ, P. COLE, G. MONTAS, F. STROMAN, M. NERIS, H. PAXTON, J. BUMGARNER, M. JACKSON, L. KAHNLE, T.	BB BB BB BB BB BB BB BB BB BB BB BB BB	TCBA TCBA TCBA TCBA TCBA TCBA TCBA TCBA	.0 .0 .0 6.2 5.3 6.2 4.7 .0 4.7 5.5 .0 .0	1.92 2.36 2.25 4.65 3.15 2.91 3.16 2.382 7.3.70 3.92 7.4.08 5.53 5.52 6.53	2 1.77 6 2.07 5 2.29 5 2.32 5 2.88 1 2.97 6 3.04 2 3.24 0 3.33 2 3.77 8 3.88 0 4.57 3 4.88 2 5.00 3 6.10	7 34 7 34 5 36 2 39 8 35 1 36 4 36 5 36 7 36 7 36 7 36 7 38 1 38 1 38 7 37 0 40	2 7.2 1 7.1 0 13.5 8 12.8 1 8.1 0 10.4 7 8.2 8 9.9 7 10.1 3 9.1 3 12.1 5 12.3 2 16.1 4 11.0 9 14.4	4.7 4.1 4.5 7.0 5.2 7.6 6.0 7.1 7.1 6.1 8.0 8.8 10.4 7.3	2.5 3.0 9.0 5.2 2.6 2.1 2.1 1.9 2.5 2.8 3.8 3.0 5.5 3.4	9.1 9.7 2.3 10.7 10.1 7.6 11.3 9.5 8.4 9.6 9.6 8.6 9.6 9.7	1.03 1.18 .00 .87 1.23 1.03 1.56 1.41 1.26 1.52 1.45 1.95 1.34	18.2 16.2 1.0 7.3 11.5 18.0 35.2 14.6 25.3 4.4 11.1 -1.4 -2.6 -4.1	OBA .150 .135 .167 .205 .165 .234 .186 .213 .213 .213 .194 .237 .252 .298 .219	232 231 16 137 256 420 867 443 843 231 732 905 253 251	49 48 6 44 59 121 205 119 231 58 231 288 99 74	2 1 0 0 1 1 1 0 0 5 0 0 0 1	0 0 2 7 4 10 9 1 6 11 1 2	1 0 1 0 2 0 0 0 2 6	0 0 0 0 0 0 0 0 0 0 0 0 0 0	
PRESSLY, R. GILES, K. SUCRE, J. ROE, C. HENDRIKS, L. LOPEZ, P. COLE, G. MONTAS, F. STROMAN, M. NERIS, H. PAXTON, J. BUMGARNER, M. JACKSON, L. KAHNLE, T. GOTT, T.	BB BB BB BB BB BB BB BB BB BB BB BB BB	TCBA TCBA TCBA TCBA TCBA TCBA TCBA TCBA	.0 .0 .0 6.2 5.3 6.2 4.7 .0 4.7 5.5 .0 .0 .0	1.92 2.36 2.25 4.65 3.15 2.91 3.16 2.382 3.316 2.382 3.316 3.327 3.927 4.06 5.53 5.522 6.53 7.442	2 1.77 6 2.07 5 2.29 5 2.32 5 2.88 1 2.97 6 3.04 2 3.24 0 3.33 2 3.77 8 3.86 0 4.57 3 4.88 2 5.07 3 6.10 2 6.33	7 34 7 34 5 36 2 39 8 35 1 36 4 36 5 36 7 38 1 36 7 36 7 38 1 38 1 38 7 37 0 40 9 44	2 7.2 1 7.1 0 13.5 8 12.8 1 8.1 0 10.4 7 8.2 8 9.9 7 10.1 3 9.1 3 12.1 5 12.3 2 16.1 4 11.0 9 14.4 7 18.1	4.7 4.1 4.5 7.0 5.2 7.6 6.0 7.1 7.1 6.1 8.0 8.8 10.4 7.3 11.8 14.2	2.5 3.0 9.0 5.2 2.6 2.1 2.1 1.9 2.5 2.8 3.8 3.0 5.5 3.4 1.7	9.1 9.7 2.3 10.7 10.1 7.6 11.3 9.5 8.4 9.6 9.6 9.6 9.6 9.7 8.7	1.03 1.18 .00 .87 1.23 1.03 1.56 1.41 1.26 1.52 1.45 1.95 1.34 1.31	18.2 16.2 1.0 7.3 11.5 18.0 35.2 14.6 25.3 4.4 11.1 -1.4 -2.6 -4.1 -3.8	OBA .150 .135 .167 .205 .165 .234 .186 .213 .213 .213 .213 .194 .237 .252 .298 .219 .307	232 231 16 137 256 420 867 443 843 231 732 905 253 251 94	49 48 6 44 59 121 205 119 231 58 231 288 99 74 33	2 1 0 0 1 1 1 0 0 5 0 0 0 1	0 0 2 7 4 10 9 1 6 11 1 2	1 0 1 0 2 0 0 0 2 6	0 0 0 0 0 0 0 0 0 0 0 0 0 0	



July 6, 2019 Michael Brantley launches three (3) home runs in a 6-1 defeat of Innisfree. July 19, 2019 Gerrit Cole 1-hits the Senators while winning 14-0 in Silver Spring

August 22 Cole again throws a 1-hitter on the road. Despite allowing two unearned runs to score, he prevails, 4-2, in Waukesha. July 23, 2019 Gerrit Cole strikes out a season high 15 Senators, winning 3-1 in Silver Spring



The Braves hit only one grand slam home run this year, but it was quite a blast. On August 7, 2019 the Braves trailed the Polos, 7-5 going into the bottom of the 9th. With no outs, Beacon scored a run and loaded the bases for Nolan Arenado, who had earlier homered. His 2nd HR of the day was a walk-off grand slam.



BETHESDA BAMBINOS 2020 Opening Day Starting Lineup

1-Anthony Rizzo, 1B 2-David Dahl, CF 3-Kris Bryant, RF 4-Jorge Soler, LF 5-Miguel Sano, 3B 6-Carlos Correa, SS 7-Brandon Lowe, 2B 8-Tony Wolters, C 9-Shane Bieber, P



Frank Tedeschi


19620 Bruner Way Poolesville, MD 20837 (301) 473-2079 frankt@comcast.net

😭 U-TCBA20 - Bethe	sda Ba	ambinos ·	- Player E	Batting													(3	1
36 Players	Tm	Lg	AVG	G	AB	R	Н	2B	3B	HR	TB	RBI	SO	BB	ASB	SB	CS	SBP	GDP	
VAZQUEZ, F.	BT	TCBA	.500	55	4	0	2	0	0	0	2	1	0	0	0	0	0		1	
GUZMAN, R.	BT	TCBA	.500	2	2	1	1	1	0	0	2	1	0	0	0	0	0	-	0	
DAHL, D.	BT	TCBA	.342	118	298	68	102	20	5	21	195	67	88	26	5	3	2	60.0	3	
SMITH, K.	BT	TCBA	.338	30	65	13	22	3	0	3	34	11	11	8	0	0	0	-	0	
KENNEDY, I.	BT	TCBA	.333	49	3	1	1	0	0	1	4	1	0	0	0	0	0	27	0	
DAVIS, J.	BT	TCBA	.318	128	387	61	123	19	1	22	210	66	72	31	0	0	0		11	
RIZZO, A.	BT	TCBA	.315	131	527	100	166	31	4	29	292	76	95	59	2	2	0	100.0	8	
SOLER, J.	BT	TCBA	.309	162	635	131	196	38	0	63	423	151	176	77	2	2	0	100.0	9	
CORREA, C.	BT	TCBA	.307	101	264	48	81	12	0	27	174	56	58	30	2	2	0	100.0	10	
ROJAS, M.	BT	TCBA	.300	101	303	38	91	18	0	5	124	41	46	17	4	4	0	100.0	7	
PLAWECKI, K.	BT	TCBA	.296	21	54	10	16	6	0	2	28	10	10	4	0	0	0	-	0	
SANO, M.	BT	TCBA	.286	119	374	75	107	13	2	34	226	75	134	53	0	0	0	-	4	
BOYD, M.	BT	TCBA	.273	21	44	4	12	1	0	0	13	7	16	3	0	0	0	-	1	
WOLTERS, T.	BT	TCBA	.259	90	266	24	69	14	2	2	93	24	51	20	0	0	0		3	
McMAHON, R.	BT	TCBA	.253	146	435	74	110	16	0	23	195	50	136	59	1	1	0	100.0	6	
OZUNA, M.	BT	TCBA	.251	146	415	62	104	24	0	24	200	68	96	29	8	7	1	87.5	17	
BICHETTE, B.	BT	TCBA	.245	73	163	25	40	15	4	6	81	29	49	11	2	1	1	50.0	2	
LOWE, B.	BT	TCBA	.240	109	275	44	66	17	3	13	128	47	88	27	8	7	1	87.5	1	
BRYANT, K.	BT	TCBA	.227	146	556	109	126	25	3	29	244	78	147	53	3	3	0	100.0	9	
CIVALE, A.	BT	TCBA	.200	11	20	2	4	0	0	0	4	0	7	1	0	0	0	Southans -	0	
HAPP, I.	BT	TCBA	.197	91	142	29	28	7	2	13	78	29	43	10	4	4	0	100.0	0	
MILEY, W.	BT	TCBA	.191	27	47	8	9	1	0	0	10	4	10	6	0	0	0	855555 	2	
MURPHY, T.	BT	TCBA	.174	96	242	26	42	12	0	14	96	30	84	13	0	0	0	1	3	
BRADLEY, A.	BT	TCBA	.167	50	6	1	1	0	0	0	1	0	1	1	0	0	0		0	
SNELL, B.	BT	TCBA	.152	16	33	2	5	0	0	0	5	1	7	2	0	0	0	52	1	
MINOR, M.	BT	TCBA	.145	33	76	6	11	1	0	0	12	6	23	7	0	0	0	1	2	
PADDACK, C.	BT	TCBA	.120	24	50	3	6	0	0	0	6	1	19	0	0	0	0		1	
BIEBER, S.	BT	TCBA	.118	33	68	6	8	1	0	0	9	2	24	3	0	0	0	1	2	
BREBBIA, J.	BT	TCBA	.111	57	9	1	1	0	0	0	1	0	5	0	0	0	0		0	
CORDERO, J.	BT	TCBA	.000	33	2	0	0	0	0	0	0	0	0	0	0	0	0		0	
CLIPPARD, T.	BT	TCBA	.000	36	1	0	0	0	0	0	0	0	0	0	0	0	0		0	
HUDSON, D.	BT	TCBA	.000	46	1	0	0	0	0	0	0	0	1	0	0	0	0	12	0	
RAMIREZ, N.	SI	TCBA	.000	7	1	0	0	0	0	0	Ő	0	0	0	0	õ	0		0	
SMITH, J.	BT	TCBA	.000	19	1	Ő	0	0	0	0	Ő	0	Ő	0	0	0	0	15	1	
BRICE, A.	WC	TCBA		7	0	Ő	0	0	0	õ	ő	0	Ő	0	Ő	0	õ		0	
KIMBREL, C.	BT	TCBA		4	0	0	0	0	0	0	0	0	0	0	0	0	0		0	
Bethesda Bambinos	- 0.	TODA	.269	2338	5769	972	1550	295	26	331	2890	932	1497	550	41	36	5	87.8	104	~
Bothoodd Dumbinos			.200	2000	0.00	J.L	1000	200	20	001	2000	UUL	1101	000		00		01.0	104	*

😭 U-TCBA20 - Bethe	sda Ba	mbinos	- Player E	Batting													3 0
36 Players	Tm	Lg	AVG	OBP	SLG	OPS	ISO	SECA	TA	RCON	RC	RC/G	PA	IBB	HBP	SH	SF
VAZQUEZ, F.	BT	TCBA	.500	.500	.500	1.000	.000	.000	.667	.4	.5	4.5	4	0	0	0	0
GUZMAN, R.	BT	TCBA	.500	.500	1.000	1.500	.500	.500	2.000	.6	1.0	27.0	2	0	0	0	0
DAHL, D.	BT	TCBA	.342	.396	.654	1.051	.312	.403	1.124	36.2	78.0	10.4	328	1	2	0	2
SMITH, K.	BT	TCBA	.338	.411	.523	.934	.185	.308	.977	5.8	14.7	9.2	73	1	0	0	0
KENNEDY, I.	BT	TCBA	.333	.333	1.333	1.667	1.000	1.000	2.000	.9	1.3	18.0	3	0	0	0	0
DAVIS, J.	BT	TCBA	.318	.376	.543	.919	.225	.305	.902	30.8	77.3	7.5	428	3	7	0	3
RIZZO, A.	BT	TCBA	.315	.413	.554	.967	.239	.355	1.038	56.1	126.8	9.3	617	0	30	0	1
SOLER, J.	BT	TCBA	.309	.392	.666	1.058	.357	.482	1.145	82.2	169.7	10.2	725	2	11	0	2
CORREA, C.	BT	TCBA	.307	.383	.659	1.042	.352	.473	1.083	32.5	64.2	8.9	298	1	3	0	1
ROJAS, M.	BT	TCBA	.300	.344	.409	.753	.109	.178	.680	7.8	42.6	5.2	326	1	4	0	2
PLAWECKI, K.	BT	TCBA	.296	.367	.519	.885	.222	.296	.895	3.8	10.8	7.7	60	0	2	0	0
SANO, M.	BT	TCBA	.286	.373	.604	.977	.318	.460	1.030	37.5	87.2	8.6	429	4	0	0	2
BOYD, M.	BT	TCBA	.273	.313	.295	.608	.023	.091	.485	-1.1	4.2	3.2	50	1	0	2	1
WOLTERS, T.	BT	TCBA	.259	.331	.350	.681	.090	.165	.610	2	32.3	4.3	297	2	9	1	1
McMAHON, R.	BT	TCBA	.253	.341	.448	.789	.195	.333	.770	16.2	69.3	5.6	496	4	0	0	2
OZUNA, M.	BT	TCBA	.251	.297	.482	.779	.231	.316	.717	11.9	54.7	4.4	448	1	0	0	4
BICHETTE, B.	BT	TCBA	.245	.293	.497	.790	.252	.319	.738	4.0	23.1	4.9	174	3	0	0	0
LOWE, B.	BT	TCBA	.240	.316	.465	.781	.225	.345	.787	9.5	43.1	5.5	309	3	4	0	1
BRYANT, K.	BT	TCBA	.227	.321	.439	.760	.212	.313	.740	14.5	81.8	5.0	635	0	25	0	1
CIVALE, A.	BT	TCBA	.200	.238	.200	.438	.000	.050	.313	-1.8	1.2	1.7	23	0	0	2	0
HAPP, I.	BT	TCBA	.197	.247	.549	.796	.352	.451	.807	4.6	20.7	4.8	154	0	0	0	2
MILEY, W.	BT	TCBA	.191	.283	.213	.496	.021	.149	.400	-3.0	3.2	1.9	59	0	0	6	0
MURPHY, T.	BT	TCBA	.174	.214	.397	.611	.223	.277	.537	-9.2	20.3	2.7	257	0	0	0	2
BRADLEY, A.	BT	TCBA	.167	.286	.167	.452	.000	.167	.400	5	.4	2.0	8	0	0	1	0
SNELL, B.	BT	TCBA	.152	.200	.152	.352	.000	.061	.241	-4.0	1.0	.9	36	0	0	1	0
MINOR, M.	BT	TCBA	.145	.217	.158	.375	.013	.105	.284	-8.5	3.1	1.1	90	0	0	7	0
PADDACK, C.	BT	TCBA	.120	.120	.120	.240	.000	.000	.133	-8.2	.8	.4	56	0	0	6	0
BIEBER, S.	BT	TCBA	.118	.155	.132	.287	.015	.059	.194	-10.0	1.5	.6	76	0	0	5	0
BREBBIA, J.	BT	TCBA	.111	.111	.111	.222	.000	.000	.125	-1.5		.4	9	0	0	0	0
CORDERO, J.	BT	TCBA	.000	.000	.000	.000	.000	.000	.000	5	.0	.0	2	0	0	0	0
CLIPPARD, T.	BT	TCBA	.000	.000	.000	.000	.000	.000	.000	3	.0	.0	1	0	0	0	0
HUDSON, D.	BT	TCBA	.000	.000	.000	.000	.000	.000	.000	3	.0	.0	1	0	0	0	0
RAMIREZ, N.	SI	TCBA	.000	.000	.000	.000	.000	.000	.000	3	.0	.0	1	0	0	0	0
SMITH, J.	BT	TCBA	.000	.000	.000	.000	.000	.000	.000	3	0	0	1	0	0	0	0
BRICE, A.	WC	TCBA	-	1	-	-	-	-	-	.0	1	12	0	0	0	0	0
KIMBREL, C.	BT	TCBA	-	-	-	-	-	-	-	.0	-	-	0	0	0	0	0
Bethesda Bambinos			.269	.341	.501	.842	.232	.333	.826	305.6	999.8	6.2	6476	27	97	31	27

18 Pitchers	Tm	Lg	w	L P	CT S	V ERA	G	GS	CG	SHO	QS	IP	н	R	ER	HR SO	BB		
BRICE, A.	WC	TCBA	1	0 1.0	00	0 1.00	7	0	0	0	0	9.0	4	1	1	1 11	3		
SMITH, J.	BT	TCBA	3	1.7	50	2 1.52	19	0	0	0	0	23.2	9	4	4	2 19	11		
VAZQUEZ, F.	BT	TCBA	5	2.7	14 2	9 2.08	55	0	0	0	0	65.0	29	16	15	8 67	13		
BREBBIA, J.	BT	TCBA	3	0 1.0	00	3 2.44	57	0	0	0	0	77.1	61	24	21	5 77	21		
BRADLEY, A.	BT	TCBA	2	2 .5	00	2 2.73	50	1	0	0	1	69.1	54	22	21	7 70	28		
BIEBER, S.	BT	TCBA	15	8.6	52	0 2.86	33	32	1	1	20	208.0	159	73	66	19 221	58		
PADDACK, C.	BT	TCBA	11	4.7	33	0 3.26	24	24	0	0	18	146.1	116	57	53	23 147	32		
KIMBREL, C.	BT	TCBA	0	0	- 1	0 3.38	4	0	0	0	0	5.1	5	2	2	0 12	6		
CORDERO, J.	BT	TCBA	5	2.7	14	2 3.60	33	0	0	0	0	40.0	35	17	16	12 39	5		
MINOR, M.	BT	TCBA	18	8.6	92	0 3.72	33	33	3	1	17	222.2	170	96	92	31 202	76		
KENNEDY, I.	BT	TCBA	4	2 .6	67	3 3.74	49	0	0	0	0	65.0	56	30	27	8 58	23		
SNELL, B.	BT	TCBA	8	3.7	27	0 3.84	16	14	1	1	7	84.1	82	38	36	9 109	25		
BOYD, M.	BT	TCBA	7	3.7	00	0 3.98	21	20	2	1	11	129.0	120	60	57	26 175	30		
MILEY, W.	BT	TCBA	12	9.5	71	0 4.22	27	27	0	0	14	168.1	161	88	79	23 127	62		
CLIPPARD, T.	BT	TCBA	2	1.6	67	2 4.61	36	0	0	0	0	41.0	35	24	21	8 46	15		
RAMIREZ, N.	SI	TCBA	0	0	-	0 4.91	7	0	0	0	0	11.0	13	6	6	2 13	2		
CIVALE, A.	BT	TCBA	4	5.4	44	0 5.11	11	11	0	0	5	61.2	53	41	35	13 35	27		
HUDSON, D.	BT	TCBA	9	3.7	50	1 5.57	46	0	0	0	0	53.1	52	34	33	13 39	25		
Bethesda Bambinos	-		109 5	3 .6	73 4	4 3.56	528	162	7	4	93 1	480.1	1214	633	585 2	10 1467	462		
18 Pitchers	Tm	Lg	SUP/9	R/9	ERA	BF/9	BR/9	H/9	BB/9	SO/9	HR/9	ERPT	OBA	В	F B	R IBB	HB	WP	BK
BRICE, A.	WC	TCBA	.0	1.00	1.00	34.0	7.0	4.0	3.0	11.0	1.00	3.5	.129	3		7 0	0	0	(
SMITH, J.	BT	TCBA	.0	1.52	1.52	32.7	7.6	3.4	4.2	7.2	.76	7.7	.120	8	6 2	0 0	0	0	0
VAZQUEZ, F.	BT	TCBA	.0	2.22	2.08	33.1	6.2	4.0	1.7	9.3	1.11	17.2	.131	23	9 4	5 1	4	2	0
BREBBIA, J.	BT	TCBA	.0	2.79	2.44	35.6	9.5	7.1	2.4	9.0	.58	17.3	.217	30	6 8	2 0	0	0	
BRADLEY, A.	BT	TCBA	.9	2.86	2.73	36.9	10.5	7.0	3.5	9.1	.91	13.3	.213	28	4 8	1 1	0	0	(
BIEBER, S.	BT	TCBA	4.5	3.16	2.86	36.7	9.7	6.9	2.4	9.6	.82	37.0	.205	84	8 22	4 2	9	2	1
PADDACK, C.	BT	TCBA	6.6	3.51	3.26	35.5	9.3	7.1	1.9	9.0	1.41	19.4	.218	57	7 15	2 1	5	2	(
KIMBREL, C.	BT	TCBA	.0	3.38	3.38	45.6	18.6	8.4	10.1	20.3	.00	.6	.238	2	7 1	1 0	0	0	(
CORDERO, J.	BT	TCBA	.0	3.83	3.60	35.8	9.0	7.9	1.1	8.8	2.70	3.8	.227	15	9 4	0 0	0	1	(
MINOR, M.	BT	TCBA	6.5	3.88	3.72	36.7	10.3	6.9	3.1	8.2	1.25	18.2	.209	90	9 25	6 0	10	2	(
KENNEDY, I.	BT	TCBA	.0	4.15	3.74	37.4	10.8	7.8	2.8	8.0	1.11	5.2	.233	27	0 7	8 3	2	1	(
SNELL, B.	BT	TCBA	6.1	4.06	3.84	38.8	12.2	8.8	2.7	11.6	.96	5.7	.248	36	4 11	4 0	7	0	
BOYD, M.	BT	TCBA	7.0	4.19	3.98	36.8	10.5	8.4	2.0	12.2	1.81	6.8	.245	52	7 15	1 1	2	1	0
MILEY, W.	BT	TCBA	4.8	4.70	4.22	39.0	12.6	8.6	3.3	6.8	1.23		.248	72			13	1	0
CLIPPARD, T.	BT	TCBA	.0	5.27	4.61	38.2	11.4	7.7	3.1	10.1	1.76		.227	17		2 1	3	1	0
and the second	SI	TCBA	.0	4.91	4.91	39.3	12.3	10.6	1.6	10.6	1.64		.289	4		5 0	0	0	
RAMIREZ, N.																	1000	0.5	
	BT	TCBA	5.4	5.98	5.11	38.4	11.7	7.7	3.9	5.1	1.90	-4.5	.226	26	38	0 0	0	1	- (
RAMIREZ, N. CIVALE, A. HUDSON, D.	BT BT	TCBA TCBA	5.4 .0	5.98 5.74	5.11 5.57	38.4 39.8	11.7 12.8	7.7 8.8	3.9 3.9	5.1 6.6	1.90 2.19	-4.5	.226	26 23		00	0	1	





¥

April 14, 2019 Kris Bryant drives in nine (9) runs with a single, double and two home runs in a 21-4 route of Horseshoe Bay

Jorge Soler hit three (3) home runs with a single against Scranton on May 9, then duplicated the exact deed, two days later, on May 11 against the Spanish Flies.

1010

June 22, 2019 Carlos Correa goes six-for-six with 2 home runs, and 5 RBI in a 14-1 win at Fargo. July 19, 2019 Anthony Rizzo hits three (3) home runs and singles in a 7-1 win at Hereford. September 12, 2019 Shane Bieber strikes out 15 in 7.2 innings as Bethesda defeats Newark, 2-0. Bethesda hit nine (9) grand slams this season.

Clockwise, from right: Jorge Soler (2), Miguel Sano (2), Kris Bryant (2), Ryan McMahon, Brandon Lowe, and Carlos Correa were the hitters that connected with the bases loaded.











NEWARK EAGLES 2020 Opening Day Starting Lineup

1-Alex Avila, C 2-Justin Turner, 3B 3-JD Martinez, RF 4-Mike Ford, 1B 5- Eric Thames, LF 6-Brian Dozier, 2B 7-Jay Bruce, CF 8-Gordon Beckham, SS 9-Justin Verlander, P



Jim LaFargue

4 Ocean Avenue North Middletown, NJ 07748 (732) 495-3337 newarkeagles@gmail.com

😭 U-TCBA20 - New	/ark Ea	agles - Pla	ayer Batt	ting															3 [
36 Players	Tm	Lg	AVG	G	AB	R	Н	2B	3B	HR	TB	RBI	SO	BB	ASB	SB	CS	SBP	GDP	
McCARTHY, K.	NE	TCBA	.429	14	7	3	3	0	0	0	3	0	1	0	0	0	0	-	0	20
KENDRICK, H.	NE	TCBA	.342	119	322	51	110	19	0	14	171	48	42	35	2	1	1	50.0	6	
PENCE, H.	NE	TCBA	.312	102	295	49	92	22	0	23	183	61	69	18	4	4	0	100.0	2	
HEALY, R.	NE	TCBA	.306	24	62	14	19	5	0	9	51	14	18	5	0	0	0		1	
SIMMONS, A.	NE	TCBA	.289	126	395	49	114	21	0	13	174	53	34	16	11	10	1	90.9	7	
FISHER, D.	NE	TCBA	.271	52	96	21	26	3	1	5	46	15	33	18	4	3	1	75.0	4	
TURNER, J.	NE	TCBA	.267	109	431	73	115	23	0	29	225	62	84	37	1	0	1	.0	9	
MARTINEZ, J.	NE	TCBA	.264	146	554	100	146	41	0	39	304	98	120	63	0	0	0		13	
ENCARNACION, E.	NE	TCBA	.260	110	385	64	100	19	0	36	227	86	94	38	1	1	0	100.0	16	
ARROYO, C.	NE	TCBA	.259	13	27	4	7	1	0	1	11	5	13	1	0	0	0	-	1	
TOMLIN, J.	NE	TCBA	.250	29	4	1	1	0	0	0	1	0	1	1	0	0	0	-	0	
DOZIER, B.	NE	TCBA	.246	122	411	67	101	26	1	18	183	46	99	65	8	3	5	37.5	8	
McCUTCHEN, A.	NE	TCBA	.246	92	228	41	56	10	2	10	100	34	48	50	5	5	0	100.0	7	
GOMES, Y.	NE	TCBA	.244	59	123	12	30	6	0	5	51	19	32	12	0	0	0	-	3	
CHIRINOS, R.	NE	TCBA	.242	104	310	44	75	19	1	12	132	29	89	44	0	0	0		8	
THAMES, E.	NE	TCBA	.229	117	401	59	92	36	1	20	190	62	131	48	1	0	1	.0	1	
GONZALEZ, E.	NE	TCBA	.227	49	128	14	29	4	2	1	40	10	37	7	3	3	0	100.0	3	LEAGUE LEADERS
DICKERSON, A.	NE	TCBA	.222	84	194	22	43	15	0	4	70	22	46	10	1	1	0	100.0	6	TAUDIO A AGIORINA
FORD, M.	NE	TCBA	.216	63	125	22	27	3	0	12	66	26	35	20	0	0	0	-	3	MARTINEZ (SS)
BECKHAM, G.	NE	TCBA	.215	33	65	11	14	7	0	1	24	9	19	6	2	2	0	100.0	2	ED)
AVILA, A.	NE	TCBA	.203	77	177	34	36	7	0	11	76	29	80	45	0	0	0	-		OH BOSTON RED SOX
DUBON, M.	NE	TCBA	.196	62	112	15	22	5	0	3	36	9	23	7	6	6	0	100.0	2	97.TTT - 18
BERRIOS, J.	NE	TCBA	.179	34	67	12	12	2	0	0	14	6	15	5	0	0	0	-	0	
BRUCE, J.	NE	TCBA	.171	103	310	30 6	53	11	0	17	115	37	95	22	1	1	0	100.0	4	
VERLANDER, J.	NE	TCBA	.169	35	65	6 1	11	0	0	0	11	4	12	5	0	0	0	-		
QUINTANA, J. LESTER, J.	NE	TCBA TCBA	.161	31 27	62	2	10 6	2	0	0	12		21 25	5	0	0	0			
GONZALES, M.	NE NE	ТСВА	.103 .092	35	58 65	4	6	0	0	2	12 6	4	20	э 4	0	0	0	-	2	
HARRIS, W.	NE	ТСВА	.092	30 45	60 7	4	0	0	0	0	0	0	20	4	0	0	0	3	0	
DYSON, S.	NE	TCBA	.000	49	5	0	0	0	0	0	0	0	3	0	0	0	0	1	0	
BAEZ, M.	NE	ТСВА	.000	24	4	0	0	0	0	0	0	0	2	0	0	0	0	-	0	
PENA, F.	NE	TCBA	.000	16	3	0	0	0	0	0	0	0	1	1	0	0	0	-	0	
ROBLES, H.	NE	ТСВА	.000	57	2	0	0	0	0	0	0	0	0	6	0	0	0		0	
HARDY, B.	NE	ICDA	.000	3	0	1	0	0	0	0	0	1	0	2	0	0	0	-	0	
BRACH, B.	NE	TCBA	.000	2	1	0	0	0	0	0	0	0	1	0	0	0	0		0	
WOOD, H.	NE	TCBA	.000	38	1	1	0	0	0	0	0	0	1	0	0	0	0	1	0	
Newark Eagles	. INC	ICDA	.246	2205	5503	827	1356	307	8	285	2534	793	1348	591	50	40	10	80.0	118	TOWIN ENCARNACION
Newark Eagles			.240	2205	3303	021	1530	307	0	200	2334	195	1340	391	50	40	10	00.0	110	V LOWIN ENGARMAGIUN ////

😭 U-TCBA20 - New	ark Ea	agles - Pl	layer Batt	ting													
36 Players	Tm	Lg	AVG	OBP	SLG	OPS	ISO	SECA	ТА	RCON	RC	RC/G	PA	IBB	HBP	SH	SF
McCARTHY, K.	NE	TCBA	.429	.429	.429	.857	.000	.000	.750	.4	1.3	8.7	7	0	0	0	0
KENDRICK, H.	NE	TCBA	.342	.409	.531	.941	.189	.298	.954	29.1	69.9	8.6	359	7	2	0	0
PENCE, H.	NE	TCBA	.312	.352	.620	.973	.308	.383	1.010	28.5	66.3	8.6	319	1	2	0	3
HEALY, R.	NE	TCBA	.306	.362	.823	1.185	.516	.597	1.295	10.1	18.5	11.1	69	0	1	0	1
SIMMONS, A.	NE	TCBA	.289	.317	.441	.758	.152	.215	.696	9.6	54.9	5.0	417	0	1	4	1
FISHER, D.	NE	TCBA	.271	.386	.479	.865	.208	.417	.893	7.0	17.8	6.4	115	1	0	0	0
TURNER, J.	NE	TCBA	.267	.342	.522	.864	.255	.339	.844	24.9	76.6	6.3	483	1	13	0	2
MARTINEZ, J.	NE	TCBA	.264	.340	.549	.889	.285	.399	.876	37.2	102.5	6.5	622	2	2	0	2
ENCARNACION, E.	NE	TCBA	.260	.329	.590	.918	.330	.431	.897	29.2	70.2	6.2	432	1	4	0	5
ARROYO, C.	NE	TCBA	.259	.344	.407	.751	.148	.185	.714	.8	3.9	4.8	32	0	3	0	1
TOMLIN, J.	NE	TCBA	.250	.400	.250	.650	.000	.250	.667	.0	.5	4.5	5	0	0	0	0
DOZIER, B.	NE	TCBA	.246	.349	.445	.795	.200	.353	.780	15.0	65.1	5.4	478	1	1	0	1
McCUTCHEN, A.	NE	TCBA	.246	.381	.439	.819	.193	.434	.872	15.0	41.5	6.2	281	1	1	0	2
GOMES, Y.	NE	TCBA	.244	.314	.415	.729	.171	.268	.667	1.6	16.0	4.4	137	1	1	0	1
CHIRINOS, R.	NE	TCBA	.242	.353	.426	.779	.184	.326	.765	11.9	48.6	5.4	365	0	10	0	1
THAMES, E.	NE	TCBA	.229	.328	.474	.801	.244	.362	.801	15.5	66.5	5.8	461	0	11	0	1
GONZALEZ, E.	NE	TCBA	.227	.265	.313	.577	.086	.164	.490	-4.8	10.7	2.8	136	0	0	0	1
DICKERSON, A.	NE	TCBA	.222	.271	.361	.631	.139	.196	.535	-4.5	17.8	3.1	207	1	3	0	0
FORD, M.	NE	TCBA	.216	.359	.528	.887	.312	.472	.941	9.8	25.2	6.6	156	1	9	0	2
BECKHAM, G.	NE	TCBA	.215	.311	.369	.680	.154	.277	.660	.6	7.8	4.0	75	0	3	0	0
AVILA, A.	NE	TCBA	.203	.363	.429	.793	.226	.480	.818	8.9	29.3	5.3	223	0	0	0	1
DUBON, M.	NE	TCBA	.196	.244	.321	.565	.125	.241	.533	-3.8	9.3	2.7	119	0	0	0	0
BERRIOS, J.	NE	TCBA	.179	.236	.209	.445	.030	.104	.345	-5.9	4.2	1.8	81	0	0	9	0
BRUCE, J.	NE	TCBA	.171	.226	.371	.596	.200	.274	.533	-12.3	26.3	2.7	338	3	1	1	4
VERLANDER, J.	NE	TCBA	.169	.229	.169	.398	.000	.077	.291	-6.8	3.3	1.4	81	0	0	11	0
QUINTANA, J.	NE	TCBA	.161	.172	.194	.365	.032	.048	.245	-7.4	2.3	1.0	71	0	0	7	1
LESTER, J.	NE	TCBA	.103	.175	.207	.381	.103	.190	.321	-6.7	2.4	1.1	69	0	0	6	0
GONZALES, M.	NE	TCBA	.092	.145	.092	.237	.000	.062	.164	-10.7	1.1	.4	76	0	0	7	0
HARRIS, W.	NE	TCBA	.000	.000	.000	.000	.000	.000	.000	-1.8	.0	.0	9	0	0	2	0
DYSON, S.	NE	TCBA	.000	.000	.000	.000	.000	.000	.000	-1.3	.0	.0	5	0	0	0	0
BAEZ, M.	NE	TCBA	.000	.000	.000	.000	.000	.000	.000	-1.0	.0	.0	4	0	0	0	0
PENA, F.	NE	TCBA	.000	.250	.000	.250	.000	.333	.333	4	.1	.6	4	0	0	0	0
ROBLES, H.	NE	TCBA	.000	.000	.000	.000	.000	.000	.000	8	.0	.0	3	0	0	0	0
HARDY, B.				1.000	-	-		-		.7	.5		2	0	0	0	0
BRACH, B.	NE	TCBA	.000	.000	.000	.000	.000	.000	.000	3	.0	.0	1	0	0	0	0
WOOD, H.	NE	TCBA	.000	.000	.000	.000	.000	.000	.000	3	.0	.0	1	0	0	0	0
Newark Eagles			.246	.325	.460	.786	.214	.327	.756	187.2	835.0	5.2	6243	21	68	47	30

😭 U-TCBA20 - N	lewark	Eagles -	Player	Pito	ching																		
16 Pitchers	Tm	Lg	w	L	РСТ	sv	ERA	G	GS	CG S	SHO C	<u>s</u>		H R	ER	HR	SO	BB					1 hours
HARRIS, W.	NE	TCBA	12	2	.857	9	1.37	45	0	0	0	0 7	2.1 3	5 11	11	1	67	23					
BRACH, B.	NE	TCBA	0	0	-	0	2.25	2	0	0	0	0	4.0	2 1	1	1	5	2			1		
ROBLES, H.	NE	TCBA	9	4	.692	21	2.69	57	0	0	0	0 8	0.1 5	6 26	24	6	78	28		1	1		(A)
WOOD, H.	NE	TCBA	4	1	.800	6	2.92	38	0	0	0	0 5	2.1 3	9 21	17	5	36	14				¥	200 24
DYSON, S.	NE	TCBA	5	6	.455	2	3.42	48	0	0	0	0 6	8.1 5	3 29	26	11	67	17		1			ALLS SEA
BERRIOS, J.	NE	TCBA	16	9	.640	0	3.61	34	33	7	3	7 22	1.2 18	5 100	89	36	210	67					No.
LESTER, J.	NE	TCBA	10	4	.714	0	3.62	27	27	4	2	4 17	6.2 17	1 81	71	22	186	46					
HARDY, B.			0	0		0	3.68	3	0	0	0	0	7.1	5 4	3	1	7	2					14. 24
VERLANDER, J.	NE	TCBA	14	9	.609	0	3.84	35	35	4	1	5 22	7.1 16	1 111	97	44	288	74					- ARALL CAR
PENA, F.	NE	TCBA	2	1	.667	1	4.01	16	2	0	0	1 3	3.2 3	-		2	35	10			a a a		11115
GONZALES, M.	NE	TCBA	11	15	.423	0	4.23	35	35	6	1	3 22	3.2 22	0 126	105	29	170	67			No.	No.	The seal in the
BAEZ, M.	NE	TCBA	2	1	.667	2	4.45	24	0	0	0	0 3	2.1 4	2 17	16	4	25	12					
QUINTANA, J.	NE	TCBA	9	13	.409	0	4.58	31	30	4	2	6 19	0.2 20	4 105	97	28	166	48					
TOMLIN, J.	NE	TCBA	0	1	.000	1	4.87	29	0	0	0	0 4	4.1 5	7 26		11	35	13		- 10	6	5	21
McCARTHY, K.	NE	TCBA	1	1	.500	1	6.93	14	0	0	0	0 2	4.2 3	2 24	19	6	22	10		- 18	150		
AVILA, A.	NE	TCBA	0	0		0	9.00	2	0	0	0			2 2	10 C	0	0	2		- 11			1 1 1 1 1 1 1 1 1 1 1 1 1 1 1 1 1 1 1 1
Newark Eagles			95	67	.586	43	3.80	440	162	25	9	6 146	1.2 130	2 701	617	207	1397	435			1	-	
16 Pitchers	Tm	Lg	SUP	/9	R/9	ERA	DEM	-			SO/9		10000		BF		100				- 22	in a	22
HARRIS, W.	NE	TCBA				LINA	BF/9	BR/9	H/9	BB/9	3013	HR/9	ERPT	OBA	DF	BR	IBB	HB	WP	BK	- 10 A	1	
BRACH, B.		ICDA		.0	1.37	1.37	33.3	BR/9 6.7	H/9	BB/9 2.4	8.3	HR/9 .12		.145	268	54	<u>188</u>	<u>HB</u>	<u>WP</u>	BK 0		A	3 9 3
Divident, Di	NE	TCBA		.0 .0													<u>1BB</u> 4 0		<u>WP</u> 1 0		6	4	
ROBLES, H.	NE NE				1.37	1.37	33.3	6.7	4.4	2.4	8.3	.12	24.8	.145	268	54	4		WP 1 0 1	0		F	
		TCBA		.0	1.37 2.25	1.37 2.25	33.3 36.0	6.7 9.0	4.4 4.5	2.4 4.5	8.3 11.3	.12 2.25	24.8 1.0	.145 .143	268 16	54 4	4 0		WP 1 0 1 1	0 0		A	
ROBLES, H.	NE	TCBA TCBA		.0 .0	1.37 2.25 2.91	1.37 2.25 2.69	33.3 36.0 35.7	6.7 9.0 9.0	4.4 4.5 6.3	2.4 4.5 2.7	8.3 11.3 8.7	.12 2.25 .67	24.8 1.0 15.8	.145 .143 .197	268 16 319	54 4 80	4 0 4		WP 1 0 1 1 1	0 0 0			HOU STOR
ROBLES, H. WOOD, H. DYSON, S. BERRIOS, J.	NE NE	TCBA TCBA TCBA TCBA TCBA		.0 .0 .0	1.37 2.25 2.91 3.61	1.37 2.25 2.69 2.92	33.3 36.0 35.7 35.8	6.7 9.0 9.0 9.5	4.4 4.5 6.3 6.7	2.4 4.5 2.7 2.4	8.3 11.3 8.7 6.2	.12 2.25 .67 .86	24.8 1.0 15.8 8.9 7.8 20.7	.145 .143 .197 .206 .212 .222	268 16 319 208 275 915	54 4 80 55 72 257	4 0 4 0		WP 1 1 1 1 2	0 0 0			HOU STOR
ROBLES, H. WOOD, H. DYSON, S.	NE NE NE	TCBA TCBA TCBA TCBA	5	.0 .0 .0 .0	1.37 2.25 2.91 3.61 3.82	1.37 2.25 2.69 2.92 3.42	33.3 36.0 35.7 35.8 36.2	6.7 9.0 9.0 9.5 9.5	4.4 4.5 6.3 6.7 7.0	2.4 4.5 2.7 2.4 2.0	8.3 11.3 8.7 6.2 8.8	.12 2.25 .67 .86 1.45	24.8 1.0 15.8 8.9 7.8	.145 .143 .197 .206 .212	268 16 319 208 275	54 4 80 55 72	4 0 4 0 2		WP 1 1 1 1 2 1	0 0 0			HOU STOR
ROBLES, H. WOOD, H. DYSON, S. BERRIOS, J. LESTER, J. HARDY, B.	NE NE NE	TCBA TCBA TCBA TCBA TCBA TCBA	5 5	.0 .0 .0 .0	1.37 2.25 2.91 3.61 3.82 4.06 4.13 4.91	1.37 2.25 2.69 2.92 3.42 3.61	33.3 36.0 35.7 35.8 36.2 37.2 37.6 38.0	6.7 9.0 9.5 9.5 10.4	4.4 4.5 6.3 6.7 7.0 7.5 8.7 6.1	2.4 4.5 2.7 2.4 2.0 2.7 2.3 2.5	8.3 11.3 8.7 6.2 8.8 8.5 9.5 8.6	.12 2.25 .67 .86 1.45 1.45 1.46 1.12 1.23	24.8 1.0 15.8 8.9 7.8 20.7 16.4 .6	.145 .143 .197 .206 .212 .222 .251 .172	268 16 319 208 275 915 739 31	54 4 80 55 72 257 221 7	4 0 4 0 2 1		WP 1 0 1 1 1 2 1 0	0 0 0			HOU 570 35
ROBLES, H. WOOD, H. DYSON, S. BERRIOS, J. LESTER, J. HARDY, B. VERLANDER, J.	NE NE NE NE NE	TCBA TCBA TCBA TCBA TCBA TCBA	5 5	.0 .0 .0 .4 .1	1.37 2.25 2.91 3.61 3.82 4.06 4.13 4.91 4.39	1.37 2.25 2.69 2.92 3.42 3.61 3.62 3.68 3.84	33.3 36.0 35.7 35.8 36.2 37.2 37.6 38.0 36.5	6.7 9.0 9.5 9.5 10.4 11.3 8.6 9.5	4.4 4.5 6.3 6.7 7.0 7.5 8.7 6.1 6.4	2.4 4.5 2.7 2.4 2.0 2.7 2.3 2.5 2.9	8.3 11.3 8.7 6.2 8.8 8.5 9.5 8.6 11.4	.12 2.25 .67 .86 1.45 1.46 1.12 1.23 1.74	24.8 1.0 15.8 8.9 7.8 20.7 16.4 .6 15.5	.145 .143 .197 .206 .212 .222 .251 .172 .193	268 16 319 208 275 915 739 31 923	54 4 80 55 72 257 221 7 240	4 0 4 0 2 1 0		WP 1 1 1 1 2 1 0 1	0 0 0			HOU 5-70 35
ROBLES, H. WOOD, H. DYSON, S. BERRIOS, J. LESTER, J. HARDY, B. VERLANDER, J. PENA, F.	NE NE NE NE NE	TCBA TCBA TCBA TCBA TCBA TCBA TCBA	5 5 5	.0 .0 .0 .4 .1 .0 .0 .0	1.37 2.25 2.91 3.61 3.82 4.06 4.13 4.91 4.39 4.54	1.37 2.25 2.69 2.92 3.42 3.61 3.62 3.68 3.84 4.01	33.3 36.0 35.7 35.8 36.2 37.2 37.6 38.0 36.5 39.3	6.7 9.0 9.5 9.5 10.4 11.3 8.6 9.5 13.1	4.4 4.5 6.3 6.7 7.0 7.5 8.7 6.1 6.4 10.2	2.4 4.5 2.7 2.4 2.0 2.7 2.3 2.5 2.9 2.7	8.3 11.3 8.7 6.2 8.8 8.5 9.5 8.6 11.4 9.4	.12 2.25 .67 .86 1.45 1.46 1.12 1.23 1.74 .53	24.8 1.0 15.8 8.9 7.8 20.7 16.4 .6 15.5 1.7	.145 .143 .197 .206 .212 .222 .251 .172 .193 .284	268 16 319 208 275 915 739 31 923 147	54 4 80 55 72 257 221 7 240 49	4 0 4 0 2 1 0 0 0 0	0 0 2 4 6 4 0 5 1	WP 1 1 1 1 2 1 0 1 0	0 0 0 0 1 0 0 0 0			HOU 570 35
ROBLES, H. WOOD, H. DYSON, S. BERRIOS, J. LESTER, J. HARDY, B. VERLANDER, J. PENA, F. GONZALES, M.	NE NE NE NE NE	TCBA TCBA TCBA TCBA TCBA TCBA TCBA TCBA	5 5 5	.0 .0 .0 .4 .1 .0	1.37 2.25 2.91 3.61 3.82 4.06 4.13 4.91 4.39	1.37 2.25 2.69 2.92 3.42 3.61 3.62 3.68 3.84 4.01 4.23	33.3 36.0 35.7 35.8 36.2 37.2 37.6 38.0 36.5	6.7 9.0 9.5 9.5 10.4 11.3 8.6 9.5 13.1 12.1	4.4 4.5 6.3 6.7 7.0 7.5 8.7 6.1 6.4 10.2 8.9	2.4 4.5 2.7 2.4 2.0 2.7 2.3 2.5 2.9 2.7 2.6	8.3 11.3 8.7 6.2 8.8 8.5 9.5 8.6 11.4 9.4 6.8	.12 2.25 .67 .86 1.45 1.46 1.12 1.23 1.74 .53 1.17	24.8 1.0 15.8 8.9 7.8 20.7 16.4 .6 15.5	.145 .143 .197 .206 .212 .222 .251 .172 .193 .284 .253	268 16 319 208 275 915 739 31 923 147 969	54 4 80 55 72 257 221 7 240	4 0 4 0 2 1 0 0 0	0 0 2 4 6 4 0	WP 1 0 1 1 2 1 0 1 0 2	0 0 0 0 1 0			HOU STO 35
ROBLES, H. WOOD, H. DYSON, S. BERRIOS, J. LESTER, J. HARDY, B. VERLANDER, J. PENA, F. GONZALES, M. BAEZ, M.	NE NE NE NE NE	TCBA TCBA TCBA TCBA TCBA TCBA TCBA TCBA	5 5 5 3	.0 .0 .0 .4 .1 .0 .0 .0 .7 .0	1.37 2.25 2.91 3.61 3.82 4.06 4.13 4.91 4.39 4.54 5.07 4.73	1.37 2.25 2.69 2.92 3.42 3.61 3.62 3.68 3.84 4.01 4.23 4.45	33.3 36.0 35.7 35.8 36.2 37.2 37.6 38.0 36.5 39.3 39.0 41.8	6.7 9.0 9.5 9.5 10.4 11.3 8.6 9.5 13.1 12.1 15.0	4.4 4.5 6.3 6.7 7.0 7.5 8.7 6.1 6.4 10.2 8.9 11.7	2.4 4.5 2.7 2.4 2.0 2.7 2.3 2.5 2.9 2.7 2.6 3.3	8.3 11.3 8.7 6.2 8.8 8.5 9.5 8.6 11.4 9.4 6.8 7.0	.12 2.25 .67 .86 1.45 1.46 1.12 1.23 1.74 .53 1.17 1.11	24.8 1.0 15.8 8.9 7.8 20.7 16.4 .6 15.5 1.7 5.7 .0	.145 .143 .197 .206 .212 .222 .251 .172 .193 .284 .253 .307	268 16 319 208 275 915 739 31 923 147 969 150	54 4 80 55 72 257 221 7 240 49 300 54	4 0 4 0 2 1 0 0 0 0	0 0 2 4 6 4 0 5 1	WP 1 0 1 1 2 1 0 1 0 2 1	0 0 0 0 1 0 0 0 0			HOU 570 35
ROBLES, H. WOOD, H. DYSON, S. BERRIOS, J. LESTER, J. HARDY, B. VERLANDER, J. PENA, F. GONZALES, M. BAEZ, M. QUINTANA, J.	NE NE NE NE NE NE	TCBA TCBA TCBA TCBA TCBA TCBA TCBA TCBA	5 5 5 3	.0 .0 .0 .4 .1 .0 .0 .0 .7	1.37 2.25 2.91 3.61 3.82 4.06 4.13 4.91 4.39 4.54 5.07	1.37 2.25 2.69 2.92 3.42 3.61 3.62 3.68 3.84 4.01 4.23 4.45 4.58	33.3 36.0 35.7 35.8 36.2 37.2 37.6 38.0 36.5 39.3 39.0 41.8 38.7	6.7 9.0 9.5 9.5 10.4 11.3 8.6 9.5 13.1 12.1 15.0 12.4	4.4 4.5 6.3 6.7 7.0 7.5 8.7 6.1 6.4 10.2 8.9 11.7 9.6	2.4 4.5 2.7 2.4 2.0 2.7 2.3 2.5 2.9 2.7 2.6 3.3 2.2	8.3 11.3 8.7 6.2 8.8 8.5 9.5 8.6 11.4 9.4 6.8 7.0 7.8	.12 2.25 .67 .86 1.45 1.46 1.12 1.23 1.74 .53 1.17 1.11 1.32	24.8 1.0 15.8 8.9 7.8 20.7 16.4 .6 15.5 1.7 5.7 .0 -2.6	.145 .143 .197 .206 .212 .222 .251 .172 .193 .284 .253 .307 .272	268 16 319 208 275 915 739 31 923 147 969 150 820	54 4 80 55 72 257 221 7 240 49 300 54 263	4 0 4 0 2 1 0 0 0 0 0 2 0 1	0 0 2 4 6 4 0 5 1 15 0 12	WP 1 0 1 1 2 1 0 1 0 2 1 4	0 0 0 0 1 0 0 0 0			HOU 540 35
ROBLES, H. WOOD, H. DYSON, S. BERRIOS, J. LESTER, J. HARDY, B. VERLANDER, J. PENA, F. GONZALES, M. BAEZ, M. QUINTANA, J. TOMLIN, J.	NE NE NE NE NE NE NE NE	TCBA TCBA TCBA TCBA TCBA TCBA TCBA TCBA	5 5 5 3 4	.0 .0 .0 .4 .1 .0 .0 .0 .7 .0	1.37 2.25 2.91 3.61 3.82 4.06 4.13 4.91 4.39 4.54 5.07 4.73	1.37 2.25 2.69 2.92 3.42 3.61 3.62 3.68 3.84 4.01 4.23 4.45 4.58 4.87	33.3 36.0 35.7 35.8 36.2 37.2 37.6 38.0 36.5 39.3 39.0 41.8 38.7 40.0	6.7 9.0 9.5 9.5 10.4 11.3 8.6 9.5 13.1 12.1 15.0 12.4 13.6	4.4 4.5 6.3 6.7 7.0 7.5 8.7 6.1 6.4 10.2 8.9 11.7 9.6 11.6	2.4 4.5 2.7 2.4 2.0 2.7 2.3 2.5 2.9 2.7 2.6 3.3 2.2 2.0	8.3 11.3 8.7 6.2 8.8 8.5 9.5 8.6 11.4 9.4 6.8 7.0 7.8 7.1	.12 2.25 .67 .86 1.45 1.46 1.12 1.23 1.74 .53 1.17 1.11 1.32 2.23	24.8 1.0 15.8 8.9 7.8 20.7 16.4 .6 15.5 1.7 5.7 .0 -2.6 -2.1	.145 .143 .197 .206 .212 .222 .251 .172 .193 .284 .253 .307 .272 .315	268 16 319 208 275 915 739 31 923 147 969 150 820 197	54 4 80 55 72 257 221 7 240 49 300 54	4 0 4 0 2 1 0 0 0 0 0 2 0	0 0 2 4 6 4 0 5 1 15 0	WP 1 0 1 1 2 1 0 1 0 2 1 4 0	0 0 0 0 1 0 0 0 0			HOU 540 355
ROBLES, H. WOOD, H. DYSON, S. BERRIOS, J. LESTER, J. HARDY, B. VERLANDER, J. PENA, F. GONZALES, M. BAEZ, M. QUINTANA, J. TOMLIN, J. McCARTHY, K.	NE NE NE NE NE NE NE NE NE NE NE	TCBA TCBA TCBA TCBA TCBA TCBA TCBA TCBA	5 5 3 4	.0 .0 .0 .4 .1 .0 .0 .0 .7 .0 .5 .0 .0	1.37 2.25 2.91 3.61 3.82 4.06 4.13 4.91 4.39 4.54 5.07 4.73 4.96	1.37 2.25 2.69 2.92 3.42 3.61 3.62 3.68 3.84 4.01 4.23 4.45 4.58 4.87 6.93	33.3 36.0 35.7 35.8 36.2 37.2 37.6 38.0 36.5 39.3 39.0 41.8 38.7 40.0 42.3	6.7 9.0 9.5 9.5 10.4 11.3 8.6 9.5 13.1 12.1 15.0 12.4 13.6 16.1	4.4 4.5 6.3 6.7 7.0 7.5 8.7 6.1 6.4 10.2 8.9 11.7 9.6 11.6 11.7	2.4 4.5 2.7 2.4 2.0 2.7 2.3 2.5 2.9 2.7 2.6 3.3 2.2 2.0 3.6	8.3 11.3 8.7 6.2 8.8 8.5 9.5 8.6 11.4 9.4 6.8 7.0 7.8	.12 2.25 .67 .86 1.45 1.46 1.12 1.23 1.74 .53 1.17 1.11 1.32 2.23 2.19	24.8 1.0 15.8 8.9 7.8 20.7 16.4 .6 15.5 1.7 5.7 .0 -2.6 -2.1 -6.8	.145 .143 .197 .206 .212 .222 .251 .172 .193 .284 .253 .307 .272 .315 .314	268 16 319 208 275 915 739 31 923 147 969 150 820 197 116	54 4 80 55 72 257 221 7 240 49 300 54 263	4 0 4 0 2 1 0 0 0 0 0 2 0 1	0 0 2 4 6 4 0 5 1 15 0 12	WP 1 0 1 1 2 1 0 1 0 2 1 4 0 0 0	0 0 0 0 1 0 0 0 0 0 0 0			HOU 5-70 355
ROBLES, H. WOOD, H. DYSON, S. BERRIOS, J. LESTER, J. HARDY, B. VERLANDER, J. PENA, F. GONZALES, M. BAEZ, M. QUINTANA, J. TOMLIN, J.	NE NE NE NE NE NE NE NE NE NE	TCBA TCBA TCBA TCBA TCBA TCBA TCBA TCBA	5 5 3 4	.0 .0 .0 .4 .1 .0 .0 .0 .7 .0 .5 .0	1.37 2.25 2.91 3.61 3.82 4.06 4.13 4.91 4.39 4.54 5.07 4.73 4.96 5.28	1.37 2.25 2.69 2.92 3.42 3.61 3.62 3.68 3.84 4.01 4.23 4.45 4.58 4.87	33.3 36.0 35.7 35.8 36.2 37.2 37.6 38.0 36.5 39.3 39.0 41.8 38.7 40.0	6.7 9.0 9.5 9.5 10.4 11.3 8.6 9.5 13.1 12.1 15.0 12.4 13.6	4.4 4.5 6.3 6.7 7.0 7.5 8.7 6.1 6.4 10.2 8.9 11.7 9.6 11.6	2.4 4.5 2.7 2.4 2.0 2.7 2.3 2.5 2.9 2.7 2.6 3.3 2.2 2.0	8.3 11.3 8.7 6.2 8.8 8.5 9.5 8.6 11.4 9.4 6.8 7.0 7.8 7.1	.12 2.25 .67 .86 1.45 1.46 1.12 1.23 1.74 .53 1.17 1.11 1.32 2.23	24.8 1.0 15.8 8.9 7.8 20.7 16.4 .6 15.5 1.7 5.7 .0 -2.6 -2.1	.145 .143 .197 .206 .212 .222 .251 .172 .193 .284 .253 .307 .272 .315	268 16 319 208 275 915 739 31 923 147 969 150 820 197	54 4 80 55 72 257 221 7 240 49 300 54 263 67	4 0 4 0 2 1 0 0 0 0 0 2 0 1 3	0 0 2 4 6 4 0 5 1 15 0 12 0	WP 1 0 1 1 2 1 0 1 0 2 1 4 0 0 0 0 1 5	0 0 0 0 1 0 0 0 0 0 0 0			

PERCENTION






May 6, 2019 Jose Berrios 1-hits Long Island, 11-0.

Justin Verlander twice struck out 15 hitters in a game (June 22 in Farmington and August 3 in Morgantown), and fanned 14 batters in another (June 27 vs Hilton Head).

August 23, 2019 Andrew McCutcheon slams three (3) home runs in an 11-1 win in Horseshoe Bay. JD Martinez hit three (3) grand slam homers for Newark. The only other granny was hit by Eric Thames.



White prog Paires Poterson Newsric New York Eizabeth Jersey City

Skiladelphia Camden

Eastport



Eastport, NY

e000



EASTPORT ATHLETICS2020 Opening Day Starting Lineup1-Tommy Pham, CF2-Aaron Judge, RF3-Matt Olson, 1B4-Gleybar Torres, 2B5-Kole Calhoun, LF6-James McCann, C7-Dansby Swanson, SS8-Jeimer Candelario, 3B9-Reynaldo Lopez, P



Tom Meade 20 Fairway Drive Manorville, NY 11949 (631) 383-1718 meado13@gmail.com

U-TCBA20 - Eastpor	rt Athl	etics - Pla	ayer Batt	ing															3	MUNICIPS
34 Players	Tm	Lg	AVG	G	AB	R	н	2B	3B	HR	тв	RBI	SO	BB	ASB	SB	CS	SBP	GDP	TR .
GREENE, S.	EA	TCBA	1.000	59	1	0	1	1	0	0	2	0	0	0	0	0	0	-	0	
ANDERSON, N.	EA	TCBA	.500	66	2	0	1	0	0	0	1	0	0	0	1	1	0	100.0	0	
NUNEZ, R.	EA	TCBA	.307	110	270	39	83	17	0	13	139	46	71	29	0	0	0	-	2	
OLSON, M.	EA	TCBA	.302	111	417	76	126	24	0	35	255	88	122	28	0	0	0	-	7	
TORRES, G.	EA	TCBA	.295	139	536	103	158	27	0	42	311	110	120	51	5	4	1	80.0	12	
KNAPP, A.	EA	TCBA	.288	19	52	2	15	4	0	0	19	3	16	1	0	0	0	-	1	
MAGILL, M.	EA	TCBA	.286	19	7	0	2	0	0	0	2	1	2	1	0	0	0	-	0	
GOODRUM, N.	EA	TCBA	.282	130	429	75	121	26	4	24	227	65	144	51	9	7	2	77.8	6	
GRISHAM, T.	EA	TCBA	.280	66	132	25	37	8	2	7	70	22	30	16	5	3	2	60.0	3	
CALHOUN, K.	EA	TCBA	.274	146	529	85	145	36	0	32	277	85	166	55	3	2	1	66.7	9	
McCANN, J.	EA	TCBA	.274	114	409	61	112	25	0	21	200	61	133	21	1	1	0	100.0	6	Terrine & Witnesd /
TAUCHMAN, M.	EA	TCBA	.265	108	260	34	69	11	1	9	109	43	67	27	3	3	0	100.0	10	ROBRE
ROMINE, A.	EA	TCBA	.245	61	188	23	46	5	0	3	60	18	45	12	0	0	0	1.17	4	
BERTI, J.	EA	TCBA	.241	114	290	42	70	21	1	7	114	26	77	23	22	17	5	77.3	4	Gleyber Torres 2ND BASE
QUINN, R.	EA	TCBA	.234	26	64	11	15	1	2	3	29	5	19	7	6	5	1	83.3	0	queques nomes and onse
PHAM, T.	EA	TCBA	.234	147	578	106	135	30	2	13	208	66	116	79	31	28	3	90.3	11	
JUDGE, A.	EA	TCBA	.220	108	377	55	83	10	0	34	195	68	134	41	0	0	0		9	
CANDELARIO, J.	EA	TCBA	.217	96	230	26	50	13	1	6	83	30	64	26	1	1	0	100.0	3	
SWANSON, D.	EA	TCBA	.216	95	255	37	55	13	2	5	87	30	69	26	13	10	3	76.9	6	
VELASQUEZ, V.	EA	TCBA	.211	25	19	2	4	0	0	1	7	3	5	3	0	0	0	-	0	
FORSYTHE, L.	EA EA	TCBA TCBA	.205 .150	95	224	27 5	46	19	0	4	79	26	68	28 5	4	2	2	50.0	3	
FIERS, M. PEREZ, M.	EA	ТСВА	.150	32 30	60 41	2	9 6		1	0	10 8	4	18 16	2	0	0	0	-	0	
ARRIETA, J.	EA	TCBA	.140	23	33	2	0	0	0	0	0 4	3	16	1	0	0	0	-	0	
SOROKA, M.	EA	TCBA	.111	31	54	3	6	0	0	0	6	1	26	- 1	0	0	0		2	
LOPEZ, R.	EA	TCBA	.071	33	56	2	4	0	0	0	4	2	18		0	ő	0	1.1	1	
MENGDEN, D.	EA	TCBA	.000	10	12	0	0	ő	ő	ŏ	0	0	1	0	ő	ő	0		- 11	
WOJCIECHOWSKI, A.	EA	TCBA	.000	8	6	3	ő	ő	õ	Ő	0	Ő	- 4 I	2	0	ŏ	ő		0	
LUGO, S.	EA	TCBA	.000	66	2	3	Ő	ő	õ	Ő	Ő	Ő	0	3	Ő	õ	ő		ő	
MORONTA, R.	EA	TCBA	.000	59	3	0	0	0	Ő	Ő	0	0	- Ĩ	õ	0	0	0		0	
KINLEY, T.	EA	TCBA	.000	40	1	0	Ő	0	õ	Ő	0	Ő	0	0	Ő	ŏ	0		0	
MINAYA, J.	EA	TCBA	.000	25	2	0	0	0	0	0	0	0	1	0	0	0	0	-	0	THE TANK OF BUILDING
HILL, T.	EA	TCBA	.000	42	1	0	0	0	0	0	0	0	1	0	0	0	0	-	0	HI MAN DATA IN A PARTY AND AND A PARTY AND AND A PARTY
OLSON, T.	EA	TCBA	2	30	0	0	0	0	0	0	0	0	0	0	0	0	0	1.21	0	BILLING WAT AAT
Eastport Athletics	-		.253	2283	5540	849	1403	292	17	259	2506	809	1567	542	104	84	20	80.8	100	~

34 Players	Tm	Lg	AVG	G	AB	R	н	2B	3B	HR	тв	RBI	SO	BB	ASB	SB	CS	
GREENE, S.	EA	TCBA	1.000	59	1	0	1	1	0	0	2	0	0	0	0	0	0	
ANDERSON, N.	EA	TCBA	.500	66	2	0	1	0	0	0	1	0	0	0	1	1	0	
NUNEZ, R.	EA	TCBA	.307	110	270	39	83	17	0	13	139	46	71	29	0	0	0	
OLSON, M.	EA	TCBA	.302	111	417	76	126	24	0	35	255	88	122	28	0	0	0	
TORRES, G.	EA	TCBA	.295	139	536	103	158	27	0	42	311	110	120	51	5	4	1	
KNAPP, A.	EA	TCBA	.288	19	52	2	15	4	0	0	19	3	16	1	0	0	0	
MAGILL, M.	EA	TCBA	.286	19	7	0	2	0	0	0	2	1	2	1	0	0	0	
GOODRUM, N.	EA	TCBA	.282	130	429	75	121	26	4	24	227	65	144	51	9	7	2	
GRISHAM, T.	EA	TCBA	.280	66	132	25	37	8	2	7	70	22	30	16	5	3	2	
CALHOUN, K.	EA	TCBA	.274	146	529	85	145	36	0	32	277	85	166	55	3	2	1	
McCANN, J.	EA	TCBA	.274	114	409	61	112	25	0	21	200	61	133	21	1	1	0	
TAUCHMAN, M.	EA	TCBA	.265	108	260	34	69	11	1	9	109	43	67	27	3	3	0	1
ROMINE, A.	EA	TCBA	.245	61	188	23	46	5	0	3	60	18	45	12	0	0	0	
BERTI, J.	EA	TCBA	.241	114	290	42	70	21	1	7	114	26	77	23	22	17	5	
QUINN, R.	EA	TCBA	.234	26	64	11	15	1	2	3	29	5	19	7	6	5	1	
PHAM, T.	EA	TCBA	.234	147	578	106	135	30	2	13	208	66	116	79	31	28	3	
JUDGE, A.	EA	TCBA	.220	108	377	55	83	10	0	34	195	68	134	41	0	0	0	
CANDELARIO, J.	EA	TCBA	.217	96	230	26	50	13	1	6	83	30	64	26	1	1	0	
SWANSON, D.	EA	TCBA	.216	95	255	37	55	13	2	5	87	30	69	26	13	10	3	
VELASQUEZ, V.	EA	TCBA	.211	25	19	2	4	0	0	1	7	3	5	3	0	0	0	
FORSYTHE, L.	EA	TCBA	.205	95	224	27	46	19	1	4	79	26	68	28	4	2	2	
FIERS, M.	EA	TCBA	.150	32	60	5	9	1	0	0	10	4	18	5	0	0	0	
PEREZ, M.	EA	TCBA	.146	30	41	2	6	0	1	0	8	3	16	1	0	0	0	
ARRIETA, J.	EA	TCBA	.121	23	33	2	4	0	0	0	4	3	16	1	0	0	0	

U-TCBA20 - Eastport Athletics - Player Batting

EA

EA

TCBA

TCBA

.111

.071

31

33

54

56

3

2

SOROKA, M.

LOPEZ, R.

MENGDEN, D.	EA	TCBA	.000	10	12	0	0	0	0	0	0	0	1	0	0	0	0	-	1
WOJCIECHOWSKI, A.	EA	TCBA	.000	8	6	3	0	0	0	0	0	0	1	2	0	0	0	-	0
LUGO, S.	EA	TCBA	.000	66	2	3	0	0	0	0	0	0	0	3	0	0	0	1	0
MORONTA, R.	EA	TCBA	.000	59	3	0	0	0	0	0	0	0	1	0	0	0	0	-	0
KINLEY, T.	EA	TCBA	.000	40	1	0	0	0	0	0	0	0	0	0	0	0	0	-	0
MINAYA, J.	EA	TCBA	.000	25	2	0	0	0	0	0	0	0	1	0	0	0	0		0
HILL, T.	EA	TCBA	.000	42	1	0	0	0	0	0	0	0	1	0	0	0	0		0
OLSON, T.	EA	TCBA		30	0	0	0	0	0	0	0	0	0	0	0	0	0	<u></u>	0
Eastport Athletics			.253	2283	5540	849	1403	292	17	259	2506	809	1567	542	104	84	20	80.8	100

0

0

0

0

0

0

6

4

1

2

6

4

SBP

-100.0

-

-

-

-

80.0

77.8 60.0

66.7 100.0

100.0

83.3

90.3

100.0

76.9

50.0 -

26

18

1

4

0

0

0

0

0

0

-

-

-

-

1

-

-77.3 GDP 0

> 0 2

> 7

1

0

6

3 9

6 10

4

4

0

3

6

0

3 0

0

0

2

1

11 9

12

U-TCBA20 - Eastpor	t Athl	etics - Pla	ayer Pi	tchir	ng															X	teres
17 Pitchers	Tm	Lg	w	L	PC1	sv	ERA	G	GS	CG S	SHO	QS	IP	н	RE	R I	IR S		BB		
LUGO, S.	EA	TCBA	8	3	.727	7 4	1.79	66	0	0	0	0	85.1	52	19 1	17	4 10	4	20		A CONTRACTOR
GREENE, S.	EA	TCBA	2	4	.333	3 35	1.89	59	0	0	0	0	57.0	29	12 1	12	7 5	0	16		
MORONTA, R.	EA	TCBA	5	2	.714	1 1	2.07	59	0	0	0	0	65.1	45	15 1	15	3 7	5	37		
HILL, T.	EA	TCBA	2	0	1.000) ()	3.07	42	0	0	0	0	44.0	30	17 1	15	6 4	3	14		
MINAYA, J.	EA	TCBA	0	0		- 0	3.12	25	0	0	0	0	34.2	29	12 1	12			11		5.02
SOROKA, M.	EA	TCBA	13	8	.619	9 0	3.78	31	31	2	2	17 1	85.2	154	87 7	78	33 12		49		0.00
FIERS, M.	EA	TCBA	18	8	.692		4.32	32	32	1	0			175	98 9	91	33 15		58		
MAGILL, M.	EA	TCBA	4	0	1.000		4.38	19	0	0	0		37.0	44	20 1	18			15		
ANDERSON, N.	EA	TCBA	2	5	.286		4.46	66	0	0	0		72.2	54					23		50
LOPEZ, R.	EA	TCBA	16	9	.640		4.63	33	31	2	0			211 1	05 9		30 17		72		
PEREZ, M.	EA	TCBA	7	12	.368		4.90	30	26	0	0		43.1	167			22 12		58		
VELASQUEZ, V.	EA	TCBA	3	4	.429) 0	5.20	25	6	1	1		79.2	87	47 4	46			29		
ARRIETA, J.	EA	TCBA	4	8	.333		5.24	23	21	1	1			133					43		
KINLEY, T.	EA	TCBA	1	1	.500) 0	5.96	40	0	0	0		48.1	46					30		
OLSON, T.	EA	TCBA	0	0		- 0	8.13	30	0	0	0	0	27.2	34	25	25	5 2	7	17		
WOJCIECHOWSKI, A.	EA	TCBA	3	2	.600) ()	8.71	8	5	0	0	3	31.0	46	30 3	30	7 3	5	13		
MENGDEN, D.	EA	TCBA	1	7	.125		9.07	10	10	0	0		43.2	68		100 M			18		
Eastport Athletics			89	73	.549	9 41	4.43	598	162	7	4	69 14	39.0 1	404 7	75 70	08 2	33 131	8 5	23		FIEDC SIG
																					FIERS AV
17 Pitchers	Tm	Lg	SUP		R/9	ERA	BF/9	BR/9	H/9	BB/9	<u>SO/9</u>		ERPT				BR IBE			BK	P DAKLAND ATHLETICS
LUGO, S.	EA	TCBA		.0	2.00	1.79	34.0	7.1	5.5	1.6	11.0	.42	25.2				67 !	5 (0	
GREENE, S.	EA	TCBA		.0	1.89	1.89	34.3	7.1	4.6	2.4	7.9		16.2				45		0	0	
MORONTA, R.	EA	TCBA		.0	2.07	2.07	37.5	11.2	6.2	4.5	10.3	.41	17.3				81 4		3 0	0	
HILL, T.	EA	TCBA		.0	3.48	3.07	36.0	9.0	6.1	2.7	8.8		6.8				44		0	0	
MINAYA, J.	EA	TCBA		.0	3.12	3.12	36.3	10.9	7.5	2.9	7.8		5.2				42 (2 2	0	
SOROKA, M.	EA	TCBA		.1	4.22	3.78	36.5	9.9	7.5	2.4	6.2		13.9				05 (2 0	0	
FIERS, M.	EA	TCBA		.4	4.65	4.32	37.8	11.2	8.3	2.8	7.2		2.9				36 (3 5	0	
MAGILL, M.	EA	TCBA		.0	4.86	4.38	41.4	14.1	10.7	3.4	8.0		.3				58) 2	0	
ANDERSON, N.	EA	TCBA		.0	4.83	4.46	36.7	9.5	6.7	2.4	11.5		0				77 4		1 0	0	
LOPEZ, R.	EA	TCBA		.2	5.23	4.63	40.5	14.3	10.5	3.4	8.9		-3.6	11-000	2 C C C C	S	88		3 2	0	
PEREZ, M.	EA	TCBA		.1	5.84	4.90	40.9	14.7	10.5	3.6	8.0		-7.1				34	1	0 (0	
VELA SQUEZ, V.	EA	TCBA		.4	5.31	5.20	40.1	13.4	9.8	3.2	7.9		-6.6				19		1	0	
ARRIETA, J.	EA	TCBA		.9	6.19	5.24	40.4	14.4	10.6	3.3	7.1		-9.9				81		5 /	0	
KINLEY, T.	EA	TCBA		.0	6.33	5.96	41.0	14.3	8.6	5.2	8.2		-8.1				77 3		3 3	0	
OLSON, T.	EA	TCBA		.0	8.13	8.13	43.6	16.9	11.1	5.5	8.8		-11.3	1			52 (1	0	
WOJCIECHOWSKI, A.	EA	TCBA		.7	8.71	8.71	43.8	17.1	13.4	3.8	10.2		-14.7				59 () 3	0	
MENGDEN, D.	EA	TCBA		.7	9.07	9.07	44.3	17.7	14.0	3.7	8.2		-22.4				86 ($\frac{0}{2}$	0	
Eastport Athletics			3	.0	4.85	4.43	38.7	12.2	8.8	3.1	8.2	1.46	4.2	.253	6193	3 19	51 24	4	3 27	0	× 1990

May 7, 2019 Reynaldo Lopez strikes out 14, walking 1, as he defeats Bethesda, 3-1. August 20, 2019 Matt Olson singles, doubles and hits three home runs (5-for-5) with 5 RBI as the Athletics route the Polos, 14-3. Gleyber Torres hit three (3) of the six (6) grand slams for Eastport this year. Aaron Judge hit two and Tommy Pham hit the other.







2020 Opening Day Starting Lineup 1-Wil Myers, LF 2-Brandon Belt, RF 3-Matt Chapman, 3B 4-Christian Yelich, CF 5-Jorge Polanco, SS 6-Omar Narvaez, C 7-Matt Carpenter, 1B 8-Nicky Lopez, 2B 9-Noah Syndergaard, P



Marty Fiehl

3636 Turner Drive Endwell, NY 13760 (607) 754-4742 Mfiehl@stny.rr.com

U-TCBA20 - Scranton	Spani	sh Flies -	Player B	atting																
35 Players	Tm	Lg	AVG	G	AB	R	Н	2B	3B	HR	TB	RBI	SO	BB	ASB	SB	CS	SBP	GDP	
YELICH, C.	SS	TCBA	.321	140	507	98	163	37	3	41	329	107	124	67	19	16	3	84.2	7	
TUCKER, C.	SS	TCBA	.314	19	51	7	16	4	1	1	25	5	14	2	0	0	0	-	2	
STRAW, M.	SS	TCBA	.297	67	101	15	30	3	2	0	37	14	23	15	7	6	1	85.7	2	
NARVAEZ, O.	SS	TCBA	.296	117	392	51	116	13	0	14	171	56	75	34	0	0	0	-	5	CARLEN MARKEN
POLANCO, J.	SS	TCBA	.288	137	496	64	143	27	6	14	224	65	102	30	4	3	1	75.0	2	
BUXTON, B.	SS	TCBA	.278	109	281	47	78	32	3	13	155	45	78	19	15	13	2	86.7	3	
DAZA, Y.	SS	TCBA	.276	37	76	7	21	3	2	0	28	7	21	5	0	0	0	-	1	
POCHE, C.	SS	TCBA	.250	49	4	0	1	0	0	0	1	0	1	0	0	0	0	Sec. 3	0	
CHAPMAN, M.	SS	TCBA	.247	153	575	107	142	37	4	41	310	121	133	66	1	1	0	100.0	3	15th and 1
CRAWFORD, B.	SS	TCBA	.246	74	175	23	43	7	1	3	61	17	32	23	1	0	1	.0	1	
CARPENTER, M.	SS	TCBA	.242	126	388	64	94	26	1	21	185	54	138	61	2	0	2	.0	1	Contraction of the second second
BELT, B.	SS	TCBA	.241	130	448	74	108	26	2	15	183	45	127	78	2	1	1	50.0	1	
RODGERS, B.	SS	TCBA	.240	13	25	5	6	0	0	0	6	1	8	5	0	0	0		0	and the second s
LOPEZ, N.	SS	TCBA	.233	96	287	21	67	13	2	0	84	24	60	18	1	0	1	.0	4	
DIAZ, Y.	SS	TCBA	.229	105	240	25	55	15	0	9	97	32	44	30	0	0	0		5	LEAGUE LEADERS
ROJAS, J.	SS	TCBA	.219	96	269	32	59	12	0	- 7	92	21	86	34	6	4	2	66.7	- 4	YELICH YAL
SCHOOP, J.	SS	TCBA	.212	89	288	31	61	13	1	8	100	35	74	21	0	0	0	1112	4	CHRISTIAN MEWAUKEE BREWERS
MYERS, W.	SS	TCBA	.201	132	407	53	82	22	1	14	148	44	123	48	13	12	1	92.3	17	MILWAUKEE BIKEWENG
LOPEZ, J.	SS	TCBA	.189	51	37	4	7	0	0	0	7	2	10	1	0	0	0	-	0	ten ten
SANDOVAL, P.	SS	TCBA	.184	28	38	4	7	3	0	0	10	3	15	6	0	0	0	-	0	
LUX, G.	SS	TCBA	.182	30	44	7	8	1	0	2	15	5	16	6	2	2	0	100.0	2	A Participation of the second s
PRICE, D.	SS	TCBA	.154	22	39	2	6	1	0	0	7	0	11	4	0	0	0		0	
PIVETTA, N.	SS	TCBA	.152	43	33	3	5	0	0	0	5	0	17	2	0	0	0	-	0	
HEDGES, A.	SS	TCBA	.144	104	215	12	31	6	0	3	46	13	74	10	0	0	0	-	4	
SALE, C.	SS	TCBA	.140	28	50	3	7	2	0	1	12	8	19	4	0	0	0	-	1	
VALDEZ, F.	SS	TCBA	.111	28	9	0	1	0	0	0	1	0	2	0	0	0	0	-	0	
MAHLE, T.	SS	TCBA	.094	36	32	2	3	1	0	0	4	3	8	0	0	0	0	-	0	
SYNDERGAARD, N.	SS	TCBA	.086	34	70	3	6	1	0	2	13	2	38	4	0	0	0	-	0	
HOUSER, A.	SS	TCBA	.083	22	36	2	3	0	0	0	3	3	17	3	0	0	0	-	0	
HERRMANN, C.			.071	4	14	0	1	1	0	0	2	0	4	0	0	0	0		1	
FERGUSON, C.	SS	TCBA	.000	29	1	0	0	0	0	0	0	1	0	2	0	0	0	-	0	
HELSLEY, R.	SS	TCBA	.000	34	3	0	0	0	0	0	0	0	2	0	0	0	0	-	0	3
TREINEN, B.	SS	TCBA	.000	55	2	0	0	0	0	0	0	0	2	0	0	0	0	-	0	
ALVARADO, J.	SS	TCBA	=	29	0	0	0	0	0	0	0	0	0	0	0	0	0	(H)	0	and the second s
JIMENEZ, J.	SS	TCBA		66	0	0	0	0	0	0	0	0	0	0	0	0	0	-	0	CAS OPENING DAY
Scranton Spanish Flies			.243	2332	5633	766	1370	306	29	209	2361	733	1498	598	73	58	15	79.5	70	A Designed with the second sec

P U-TCBA20 - Scranton	n Span	ish Flies	- Player F	3atting													
35 Players	<u></u>	Lg	AVG	OBP	SLG	OPS		SECA	TA	RCON	RC	RC/G	PA		HBP		SF
YELICH, C.	SS	TCBA	.321	.401	.649	1.050	.327	.485	1.169	67.5	135.7	10.3	579		2		
TUCKER, C.	SS	TCBA	.314	.340	.490	.830	.176	.216	.730	2.1	7.7	5.6	53		0		0
STRAW, M.	SS	TCBA	.297	.388	.366	.754	.069	.267	.784	4.3	15.9	5.8	116		0		0
NARVAEZ, O.	SS	TCBA	.296	.352	.436	.788	.140	.227	.733	13.5	61.4	5.9	429		1		2
POLANCO, J.	SS	TCBA	.288	.329	.452	.781	.163	.228	.728	14.1	76.2	5.7	532		2		4
BUXTON, B.	SS	TCBA	.278	.325	.552	.876	.274	.381	.904	19.2	51.5	6.7	302		1		1
DAZA, Y.	SS	TCBA	.276	.321	.368	.689	.092	.158	.589	3	9.1	4.3	82		0		0
POCHE, C.	SS	TCBA	.250	.250	.250	.500	.000	.000	.333	3	.3	2.3	4		0		0
CHAPMAN, M.	SS	TCBA	.247	.345	.539	.884	.292	.409	.915	39.8	114.0	7.0	666				3
CRAWFORD, B.	SS	TCBA	.246	.333	.349	.682	.103	.229	.627	5	21.7	4.4	198		0		0
CARPENTER, M.	SS	TCBA	.242	.350	.477	.826	.235	.387	.838	18.8	69.1	6.3	452		3		0
BELT, B.	SS	TCBA	.241	.354	.408	.763	.167	.342	.772	14.8	72.1	5.6	531		2		3
RODGERS, B.	SS	TCBA	.240	.367	.240	.607	.000	.200	.579	3	2.7	3.8	30		0		0
LOPEZ, N.	SS	TCBA	.233	.276	.293	.569	.059	.118	.453	-13.3	23.3	2.8	308		0		3
DIAZ, Y.	SS	TCBA	.229	.315	.404	.719	.175	.300	.668	2.5	31.0	4.4	270		0	0	0
ROJAS, J.	SS	TCBA	.219	.316	.342	.658	.123	.257	.620	-2.2	30.8	3.8	309				
SCHOOP, J.	SS	TCBA	.212	.294	.347	.641	.135	.208	.580	-5.0	30.8	3.6	323	0	13	0	
MYERS, W.	SS	TCBA	.201	.284	.364	.647	.162	.307	.606	-3.5	41.0	3.2	458	3	0		3
LOPEZ, J.	SS	TCBA	.189	.211	.189	.400	.000	.027	.267	-4.0	1.6	1.4	39	0	0	1	0
SANDOVAL, P.	SS	TCBA	.184	.295	.263	.559	.079	.237	.516	-1.5	3.7	2.8	48	0	0	4	0
LUX, G.	SS	TCBA	.182	.275	.341	.615	.159	.341	.605	5	4.3	3.0	51		0		1
PRICE, D.	SS	TCBA	.154	.233	.179	.412	.026	.128	.333	-3.8	1.9	1.5	45	2			0
PIVETTA, N.	SS	TCBA	.152	.200	.152	.352	.000	.061	.250	-4.0	1.3	1.1	38		0		
HEDGES, A.	SS	TCBA	.144	.188	.214	.402	.070	.116	.309	-22.9	8.7	1.2	233		2		2
SALE, C.	SS	TCBA	.140	.200	.240	.440	.100	.180	.364	-4.6	2.6	1.5	58		0		
VALDEZ, F.	SS	TCBA	.111	.111	.111	.222	.000	.000	.125	-1.5	.1	.4	9		0		0
MAHLE, T.	SS	TCBA	.094	.094	.125	.219	.031	.031	.138	-5.5	.6	.5	41		0		0
SYNDERGAARD, N.	SS	TCBA	.086	.135	.186	.321	.100	.157	.266	-9.7	2.1	.8	78		0		0
HOUSER, A.	SS	TCBA	.083	.150	.083	.233	.000	.083	.182	-5.9	.8	.6	43		0		
HERRMANN, C.			.071	.071	.143	.214	.071	.071	.143	-2.5	.0	.0	14		0		0
FERGUSON, C.	SS	TCBA	.000	.667	.000	.667	.000	2.000	2.000	.4	.2	4.7	3		ŏ		ŏ
HELSLEY, R.	SS	TCBA	.000	.000	.000	.000	.000	.000	.000	8	.0	.0	3		ŏ		ŏ
TREINEN, B.	SS	TCBA	.000	.000	.000	.000	.000	.000	.000	5	.0	.0	2		ŏ		ŏ
ALVARADO, J.	SS	TCBA		.000	.000					.0			0		o		ő
JIMENEZ, J.	SS	TCBA								.0			0		0		ŏ
Scranton Spanish Flies		ICDA	.243	.320	.419	.739	.176	.290	.706	104.1	788.2	4.8	6347	30	52		28
Scranton Spanish Files			.243	.520	.415	.135	.170	.250	.700	104.1	100.2	4.0	0341	50	JZ	35	20

,																					
😭 U-TCBA20 - Scranton	Spani	sh Flies -	Player	Pitchi	ng															<u> </u>	
												-							topp.	5	and a second
15 Pitchers	Tm	Lg	<u>_w</u> _		PCT	SV	ERA	<u> </u>	GS		HO Q			<u>H R</u>		HR .	SO	BB			
HELSLEY, R.	SS	TCBA	3		750	7	2.20	34	0	0	0			1 11	10	2	32	8		10	
POCHE, C.	SS	TCBA	4		.571	3	2.91	49	0	0	0			2 21	19	9	67	18	- 28	1	A DAMAN AND A DAMAN
FERGUSON, C.	SS	TCBA	0		.000	2	3.13	29	0	0	0			1 14		7	46	17	10		All start Sa
JIMENEZ, J.	SS	TCBA	1		.143	9	3.75	66	0	0	0			3 32		16	82	24	10		PRA IDER
SYNDERGAARD, N.	SS	TCBA			.375	0	4.20	33	32	2		7 20				22	202	62			
SALE, C.	SS	TCBA			.545	0	4.28	28	28	2		7 16				23	205	42	1.4	1ª	
PRICE, D.	SS	TCBA	7		.500	0	4.31	22	19	1		0 12			59	23	138	44		4	
SANDOVAL, P.	SS	TCBA	7		.438	0	4.39	28	16	1	900 I	6 12			61	15	140	64	Pag		
HOUSER, A.	SS	TCBA	6		.429	0	4.80	22	21	2		7 12			64	21	85	48	10	- 15	
TREINEN, B.	SS	TCBA	3		.375	3	5.20	55	0	0	0			8 41	36	13	55	33	104	1	
LOPEZ, J.	SS	TCBA	7		.583	0	5.57	51	10	1	1	4 13				28	112	58	birm.	12	
PIVETTA, N.	SS	TCBA	6		.353	2	6.30	43	13	1	0	4 13			91	30	122	52			
VALDEZ, F.	SS	TCBA	2		286	1	6.46	28	1	0	0		5.0 5		33	9	47	22	- 1		
MAHLE, T.	SS	TCBA	3		.273	1	6.81	36	22	0	0	4 12			92	30	123	37	14		
ALVARADO, J.	SS	TCBA	1	4	200	2	7.03	29	0	0	0	0 2	4.1 3	2 22	19	7	30	9	S	ALI	
																			the second se	and a local	
Scranton Spanish Flies			68	94	.420	30	4.82	553	162	10	5 7	145	5.1 156	3 853	780	255	1486	538	0	HRIS	A TRANSCOMMUNICATI
																					P LINE OF LEVEL
15 Pitchers	Tm	Lg	SUP/	<u>9 R</u>	<u>/9 E</u>	ERA	BF/9	BR/9	H/9	BB/9	SO/9	HR/9	ERPT	OBA	BF	BR	1486 IBB	HB	WP	BK	P I BOSTON ISD SOR
15 Pitchers HEL SLEY, R.	SS	TCBA	SUP/		<u>/9 E</u> 11 2	ERA 2.20	BF/9 34.7	BR/9 8.3	H/9 6.8	BB/9	<u>SO/9</u> 7.0	HR/9 .44	ERPT 10.3	OBA .208	BF 158				WP 1	BK 1	P I ROBION RED BOX
15 Pitchers HELSLEY, R. POCHE, C.	SS SS	TCBA TCBA	SUP/	9 R 0 2.4 0 3.1	/9 E 11 2 22 2	ERA 2.20 2.91	BF/9 34.7 36.8	BR/9 8.3 10.0	H/9 6.8 8.0	BB/9 1.5 1.8	SO/9 7.0 10.3	HR/9 .44 1.38	ERPT 10.3 10.0	OBA .208 .237	BF 158 240	BR 38 65		HB	1	BK 1 0	
15 Pitchers HEL SLEY, R. POCHE, C. FERGUSON, C.	SS	TCBA TCBA TCBA	<u></u>	9 <u>R</u> 0 2.4	/9 E 41 2 22 2 98 3	ERA 2.20 2.91 3.13	BF/9 34.7 36.8 41.5	BR/9 8.3 10.0 13.6	H/9 6.8 8.0 8.8	BB/9 1.5 1.8 4.5	SO/9 7.0 10.3 13.1	HR/9 .44 1.38 1.99	ERPT 10.3 10.0 4.7	OBA .208 .237 .246	BF 158 240 146	BR 38 65 48	<u>IBB</u> 1 6 1	HB 0 1 1	1 1 0	1	
15 Pitchers HEL SLEY, R. POCHE, C. FERGUSON, C. JIMENEZ, J.	SS SS SS SS	TCBA TCBA TCBA TCBA	SUP/	9 R 0 2.4 0 3.1 0 3.9 0 4.1	/9 E 41 2 22 2 98 3 13 3	ERA 2.20 2.91 3.13 3.75	BF/9 34.7 36.8 41.5 37.5	BR/9 8.3 10.0 13.6 10.9	H/9 6.8 8.0 8.8 8.1	BB/9 1.5 1.8 4.5 2.5	SO/9 7.0 10.3 13.1 10.6	HR/9 .44 1.38 1.99 2.07	ERPT 10.3 10.0 4.7 5.5	OBA .208 .237 .246 .241	BF 158 240 146 290	BR 38 65 48 84	IBB 1 6 1 5	HB 0 1 1 2	1 1 0 0	1 0 0 0	
15 Pitchers HEL SLEY, R. POCHE, C. FERGUSON, C. JIMENEZ, J. SYNDERGAARD, N.	\$\$ \$\$ \$\$ \$\$ \$\$ \$\$	TCBA TCBA TCBA TCBA TCBA	<u>SUP/</u>	9 R 0 2.4 0 3.1 0 3.9 0 4.1 2 4.9	/9 E 41 2 22 2 98 3 13 3 55 4	ERA 2.20 2.91 3.13 3.75 4.20	BF/9 34.7 36.8 41.5 37.5 39.1	BR/9 8.3 10.0 13.6 10.9 12.9	H/9 6.8 8.0 8.8 8.1 9.7	BB/9 1.5 1.8 4.5 2.5 2.7	SO/9 7.0 10.3 13.1 10.6 8.9	HR/9 .44 1.38 1.99 2.07 .97	ERPT 10.3 10.0 4.7 5.5 5.8	OBA .208 .237 .246 .241 .275	BF 158 240 146 290 885	BR 38 65 48 84 293	<u>IBB</u> 1 6 1	HB 0 1 1 2 14	1 1 0 0 2	1 0 0	
15 Pitchers HELSLEY, R. POCHE, C. FERGUSON, C. JIMENEZ, J. SYNDERGAARD, N. SALE, C.	\$\$ \$\$ \$\$ \$\$ \$\$ \$\$ \$\$ \$\$ \$\$	TCBA TCBA TCBA TCBA TCBA TCBA	<u>SUP/</u>	9 R 0 2.4 0 3.1 0 3.5 0 4.1 2 4.1 0 4.1	/9 E 41 2 22 2 98 3 13 3 55 4	ERA 2.20 2.91 3.13 3.75 4.20 4.28	BF/9 34.7 36.8 41.5 37.5 39.1 37.8	BR/9 8.3 10.0 13.6 10.9 12.9 11.1	H/9 6.8 8.0 8.8 8.1 9.7 8.5	BB/9 1.5 1.8 4.5 2.5 2.7 2.3	SO/9 7.0 10.3 13.1 10.6 8.9 11.3	HR/9 .44 1.38 1.99 2.07 .97 1.26	ERPT 10.3 10.0 4.7 5.5 5.8 3.2	OBA .208 .237 .246 .241 .275 .243	BF 158 240 146 290 885 688	BR 38 65 48 84 293 203	IBB 1 6 1 5 2 1	HB 0 1 1 2 14 8	1 1 0 0	1 0 0 0 0 0	
15 Pitchers HELSLEY, R. POCHE, C. FERGUSON, C. JIMENEZ, J. SYNDERGAARD, N. SALE, C. PRICE, D.	\$\$ \$\$ \$\$ \$\$ \$\$ \$\$	TCBA TCBA TCBA TCBA TCBA TCBA TCBA	<u>SUP/</u>	9 R 0 2.4 0 3.1 0 3.5 0 4.1 2 4.1 0 4.1	/9 E 41 2 22 2 98 3 13 3 55 4 55 4 45 4	ERA 2.20 2.91 3.13 3.75 4.20 4.28 4.31	BF/9 34.7 36.8 41.5 37.5 39.1 37.8 38.2	BR/9 8.3 10.0 13.6 10.9 12.9 11.1 11.6	H/9 6.8 8.0 8.8 8.1 9.7 8.5 8.1	BB/9 1.5 1.8 4.5 2.5 2.7 2.3 3.1	SO/9 7.0 10.3 13.1 10.6 8.9	HR/9 .44 1.38 1.99 2.07 .97	ERPT 10.3 10.0 4.7 5.5 5.8	OBA .208 .237 .246 .241 .275 .243 .243 .237	BF 158 240 146 290 885	BR 38 65 48 84 293	IBB 1 6 1 5	HB 0 1 1 2 14 8 6	1 1 0 0 2	1 0 0 0 0	
15 Pitchers HELSLEY, R. POCHE, C. FERGUSON, C. JIMENEZ, J. SYNDERGAARD, N. SALE, C. PRICE, D. SANDOVAL, P.	\$\$ \$\$ \$\$ \$\$ \$\$ \$\$ \$\$ \$\$ \$\$	TCBA TCBA TCBA TCBA TCBA TCBA TCBA	<u>SUP/</u>	9 R 0 2.4 0 3.3 0 3.4 0 4.5 0 4.5 9 4.4	/9 E 41 2 22 2 98 3 13 3 55 4 55 4 45 4	ERA 2.20 2.91 3.13 3.75 4.20 4.28	BF/9 34.7 36.8 41.5 37.5 39.1 37.8 38.2 40.3	BR/9 8.3 10.0 13.6 10.9 12.9 11.1 11.6 14.3	H/9 6.8 8.0 8.8 8.1 9.7 8.5 8.1 9.3	BB/9 1.5 1.8 4.5 2.5 2.7 2.3 3.1 4.6	SO/9 7.0 10.3 13.1 10.6 8.9 11.3	HR/9 .44 1.38 1.99 2.07 .97 1.26 1.68 1.08	ERPT 10.3 10.0 4.7 5.5 5.8 3.2	OBA .208 .237 .246 .241 .275 .243	BF 158 240 146 290 885 688	BR 38 65 48 84 293 203	IBB 1 6 1 5 2 1	HB 0 1 2 14 8 6 5	1 1 0 0 2	1 0 0 0 0 0	
15 Pitchers HELSLEY, R. POCHE, C. FERGUSON, C. JIMENEZ, J. SYNDERGAARD, N. SALE, C. PRICE, D. SANDOVAL, P. HOUSER, A.	\$\$ \$\$ \$\$ \$\$ \$\$ \$\$ \$\$ \$\$ \$\$ \$\$ \$\$	TCBA TCBA TCBA TCBA TCBA TCBA TCBA TCBA	<u>SUP/</u>	9 R 0 2.4 0 3.2 0 3.2 0 4.2 0 4.2 0 4.2 9 4.4 9 4.4 5 5.2	/9 E 41 2 22 2 98 3 13 3 55 4 55 4 11 4 17 4	ERA 2.20 2.91 3.13 3.75 4.20 4.28 4.31 4.39 4.80	BF/9 34.7 36.8 41.5 37.5 39.1 37.8 38.2	BR/9 8.3 10.0 13.6 10.9 12.9 11.1 11.6 14.3 13.3	H/9 6.8 8.0 8.8 8.1 9.7 8.5 8.1 9.3 9.2	BB/9 1.5 1.8 4.5 2.5 2.7 2.3 3.1 4.6 3.6	SO/9 7.0 10.3 13.1 10.6 8.9 11.3 10.1	HR/9 .44 1.38 1.99 2.07 .97 1.26 1.68 1.08 1.57	ERPT 10.3 10.0 4.7 5.5 5.8 3.2 2.0 .9 -4.6	OBA .208 .237 .246 .241 .275 .243 .243 .237	BF 158 240 146 290 885 688 524	BR 38 65 48 84 293 203 159	IBB 1 6 1 5 2 1 2	HB 0 1 2 14 8 6 5 7	1 1 0 2 2 1	1 0 0 0 0 0	
15 Pitchers HEL SLEY, R. POCHE, C. FERGUSON, C. JIMENEZ, J. SYNDERGAARD, N. SALE, C. PRICE, D. SANDOVAL, P. HOUSER, A. TREINEN, B.	\$\$ \$\$ \$\$ \$\$ \$\$ \$\$ \$\$ \$\$ \$\$ \$\$ \$\$ \$\$ \$\$	TCBA TCBA TCBA TCBA TCBA TCBA TCBA TCBA	SUP/ 	9 R 0 2.4 0 3.2 0 3.2 0 4.2 0 4.2 0 4.2 9 4.4 9 4.4 5 5.2	/9 E 41 2 22 2 98 3 13 3 55 4 55 4 41 4 11 4 17 4 92 5	ERA 2.20 2.91 3.13 3.75 4.20 4.28 4.31 4.39 4.80 5.20	BF/9 34.7 36.8 41.5 37.5 39.1 37.8 38.2 40.3 39.3 40.9	BR/9 8.3 10.0 13.6 10.9 12.9 11.1 11.6 14.3	H/9 6.8 8.0 8.8 8.1 9.7 8.5 8.1 9.3	BB/9 1.5 1.8 4.5 2.5 2.7 2.3 3.1 4.6 3.6 4.3	SO/9 7.0 10.3 13.1 10.6 8.9 11.3 10.1 10.1	HR/9 .44 1.38 1.99 2.07 .97 1.26 1.68 1.08 1.57 1.88	ERPT 10.3 10.0 4.7 5.5 5.8 3.2 2.0 .9 -4.6 -5.1	OBA .208 .237 .246 .241 .275 .243 .237 .266	BF 158 240 146 290 885 688 524 560	BR 38 65 48 84 293 203 159 198 177 100	IBB 1 6 1 5 2 1 2	HB 0 1 2 14 8 6 5	1 1 0 2 2 1	1 0 0 0 0 0 0 1	
15 Pitchers HEL SLEY, R. POCHE, C. FERGUSON, C. JIMENEZ, J. SYNDERGAARD, N. SALE, C. PRICE, D. SANDOVAL, P. HOUSER, A. TREINEN, B. LOPEZ, J.	SS SS SS SS SS SS SS SS SS	TCBA TCBA TCBA TCBA TCBA TCBA TCBA TCBA	SUP/ 	9 R 0 2.4 0 3.2 0 3.2 0 4.2 0 4.2 9 4.4 9 4.4 5 5.5 0 5.9	/9 E 41 2 22 2 98 3 13 3 55 4 55 4 11 4 17 4 92 5 38 5	ERA 2.20 2.91 3.13 3.75 4.20 4.28 4.31 4.39 4.80 5.20 5.57	BF/9 34.7 36.8 41.5 37.5 39.1 37.8 38.2 40.3 39.3 40.9 41.2	BR/9 8.3 10.0 13.6 10.9 12.9 11.1 11.6 14.3 13.3 14.4 14.8	H/9 6.8 8.0 8.8 8.1 9.7 8.5 8.1 9.3 9.2 9.8 10.9	BB/9 1.5 1.8 4.5 2.5 2.7 2.3 3.1 4.6 3.6 4.3 3.5	SO/9 7.0 10.3 13.1 10.6 8.9 11.3 10.1 10.1 6.4	HR/9 .44 1.38 1.99 2.07 .97 1.26 1.68 1.08 1.57 1.88 1.88	ERPT 10.3 10.0 4.7 5.5 5.8 3.2 2.0 .9 -4.6 -5.1 -16.7	OBA .208 .237 .246 .241 .275 .243 .237 .266 .262	BF 158 240 146 290 885 688 524 560 524	BR 38 65 48 84 293 203 159 198 177 100 221	IBB - 1 6 1 5 2 1 2 0 0 0	HB 0 1 2 14 8 6 5 7	1 1 0 2 2 1	1 0 0 0 0 0 0 1 0	
15 Pitchers HEL SLEY, R. POCHE, C. FERGUSON, C. JIMENEZ, J. SYNDERGAARD, N. SALE, C. PRICE, D. SANDOVAL, P. HOUSER, A. TREINEN, B. LOPEZ, J. PIVETTA, N.	SS SS SS SS SS SS SS SS SS	TCBA TCBA TCBA TCBA TCBA TCBA TCBA TCBA	SUP/ 	9 R 0 2.4 0 3.2 0 3.2 0 4.2 0 4.2 9 4.4 9 4.4 5 5.7 5 5.7 9 6.3	/9 E 41 2 22 2 98 3 13 3 55 4 55 4 11 4 17 4 92 5 38 5	ERA 2.20 2.91 3.13 3.75 4.20 4.28 4.31 4.39 4.80 5.20	BF/9 34.7 36.8 41.5 37.5 39.1 37.8 38.2 40.3 39.3 40.9 41.2 41.0	BR/9 8.3 10.0 13.6 10.9 12.9 11.1 11.6 14.3 13.3 14.4 14.8 15.2	H/9 6.8 8.0 8.8 8.1 9.7 8.5 8.1 9.3 9.2 9.8 10.9 11.2	BB/9 1.5 1.8 4.5 2.5 2.7 2.3 3.1 4.6 3.6 4.3 3.5 3.6	SO/9 7.0 10.3 13.1 10.6 8.9 11.3 10.1 10.1 6.4 7.9	HR/9 .44 1.38 1.99 2.07 .97 1.26 1.68 1.08 1.57 1.88 1.88 1.88 2.08	ERPT 10.3 10.0 4.7 5.5 5.8 3.2 2.0 .9 -4.6 -5.1 -16.7 -26.7	OBA .208 .237 .246 .241 .275 .243 .237 .266 .262 .262 .278	BF 158 240 146 290 885 688 524 560 524 283	BR 38 65 48 84 293 203 159 198 177 100	IBB - 1 6 1 5 2 1 2 0 0 0	HB 0 1 2 14 8 6 5 7 2	1 1 0 2 2 1 2 1 2 1 1	1 0 0 0 0 0 1 0 0	
15 Pitchers HEL SLEY, R. POCHE, C. FERGUSON, C. JIMENEZ, J. SYNDERGAARD, N. SALE, C. PRICE, D. SANDOVAL, P. HOUSER, A. TREINEN, B. LOPEZ, J. PIVETTA, N. VALDEZ, F.	SS SS SS SS SS SS SS SS SS	TCBA TCBA TCBA TCBA TCBA TCBA TCBA TCBA	<u>SUP/</u> 4. 5. 3. 3. 4. 2. 2.	9 R 0 2.4 0 3.2 0 3.2 0 4.2 0 4.2 9 4.4 9 4.4 5 5.7 5 5.7 9 6.3	/9 E 41 2 22 2 38 3 55 4 55 4 11 4 17 4 38 5 38 5 44 6 04 6	ERA 2.20 2.91 3.13 3.75 4.20 4.28 4.31 4.39 4.80 5.20 5.57 6.30 6.46	BF/9 34.7 36.8 41.5 37.5 39.1 37.8 38.2 40.3 39.3 40.9 41.2 41.0 41.9	BR/9 8.3 10.0 13.6 10.9 12.9 11.1 11.6 14.3 13.3 14.4 14.8 15.2 15.7	H/9 6.8 8.0 8.8 8.1 9.7 8.5 8.1 9.3 9.2 9.8 10.9 11.2 11.2	BB/9 1.5 1.8 4.5 2.5 2.7 2.3 3.1 4.6 3.6 4.3 3.5 3.6 3.9	SO/9 7.0 10.3 13.1 10.6 8.9 11.3 10.1 10.1 6.4 7.9 7.5	HR/9 .44 1.38 1.99 2.07 .97 1.26 1.68 1.08 1.57 1.88 1.88 2.08 1.76	ERPT 10.3 10.0 4.7 5.5 5.8 3.2 2.0 .9 4.6 -5.1 -16.7 -26.7 -10.2	OBA .208 .237 .246 .241 .275 .243 .237 .266 .262 .278 .299	BF 158 240 146 290 885 688 524 560 524 283 614	BR 38 65 48 84 293 203 159 198 177 100 221 219 80	IBB - 1 6 1 5 2 1 2 0 0 0	HB 0 1 2 14 8 6 5 7 2 6	1 1 0 2 2 1 2 1 1 5	1 0 0 0 0 0 1 0 0	SYNDERGAARD
15 Pitchers HEL SLEY, R. POCHE, C. FERGUSON, C. JIMENEZ, J. SYNDERGAARD, N. SALE, C. PRICE, D. SANDOVAL, P. HOUSER, A. TREINEN, B. LOPEZ, J. PIVETTA, N.	SS SS SS SS SS SS SS SS SS SS	TCBA TCBA TCBA TCBA TCBA TCBA TCBA TCBA	<u>SUP/</u> 4. 5. 3. 3. 4. 2. 2.	9 R 0 2.4 0 3.3 0 3.4 0 4.4 0 4.4 9 4.4 5 5.5 5 5.5 9 6.3 6 6.4 2 7.0	/9 E 41 2 22 2 38 3 55 4 55 4 11 4 17 4 38 5 38 5 44 6 04 6	ERA 2.20 2.91 3.13 3.75 4.20 4.28 4.31 4.39 4.80 5.20 5.57 6.30	BF/9 34.7 36.8 41.5 37.5 39.1 37.8 38.2 40.3 39.3 40.9 41.2 41.0	BR/9 8.3 10.0 13.6 10.9 12.9 11.1 11.6 14.3 13.3 14.4 14.8 15.2	H/9 6.8 8.0 8.8 8.1 9.7 8.5 8.1 9.3 9.2 9.8 10.9 11.2	BB/9 1.5 1.8 4.5 2.5 2.7 2.3 3.1 4.6 3.6 4.3 3.5 3.6	SO/9 7.0 10.3 13.1 10.6 8.9 11.3 10.1 10.1 6.4 7.9 7.5 8.4	HR/9 .44 1.38 1.99 2.07 .97 1.26 1.68 1.08 1.57 1.88 1.88 1.88 2.08	ERPT 10.3 10.0 4.7 5.5 5.8 3.2 2.0 .9 -4.6 -5.1 -16.7 -26.7	OBA .208 .237 .246 .241 .275 .243 .237 .266 .262 .278 .299 .307	BF 158 240 146 290 885 688 524 560 524 283 614 592	BR 38 65 48 84 293 203 159 198 177 100 221 219	IBB 1 6 1 5 2 1 2 0 0 3 6 0	HB 0 1 1 2 14 8 6 5 7 2 6 5	1 1 0 2 2 1 2 1 1 5	1 0 0 0 0 0 1 0 0	
15 Pitchers HEL SLEY, R. POCHE, C. FERGUSON, C. JIMENEZ, J. SYNDERGAARD, N. SALE, C. PRICE, D. SANDOVAL, P. HOUSER, A. TREINEN, B. LOPEZ, J. PIVETTA, N. VALDEZ, F.	SS SS SS SS SS SS SS SS SS SS	TCBA TCBA TCBA TCBA TCBA TCBA TCBA TCBA	<u>SUP/</u> 4. 5. 3. 3. 4. 2. 2. 4.	9 R 0 2.4 0 3.3 0 3.4 0 4.4 0 4.4 9 4.4 5 5.5 5 5.5 9 6.3 6 6.4 2 7.0	/9 E 41 2 22 2 38 3 55 4 55 4 45 4 11 4 12 5 38 5 38 5 44 6 04 6 47 6	ERA 2.20 2.91 3.13 3.75 4.20 4.28 4.31 4.39 4.80 5.20 5.57 6.30 6.46	BF/9 34.7 36.8 41.5 37.5 39.1 37.8 38.2 40.3 39.3 40.9 41.2 41.0 41.9	BR/9 8.3 10.0 13.6 10.9 12.9 11.1 11.6 14.3 13.3 14.4 14.8 15.2 15.7	H/9 6.8 8.0 8.8 8.1 9.7 8.5 8.1 9.3 9.2 9.8 10.9 11.2 11.2	BB/9 1.5 1.8 4.5 2.5 2.7 2.3 3.1 4.6 3.6 4.3 3.5 3.6 3.9	SO/9 7.0 10.3 13.1 10.6 8.9 11.3 10.1 10.1 6.4 7.9 7.5 8.4 9.2	HR/9 .44 1.38 1.99 2.07 .97 1.26 1.68 1.08 1.57 1.88 1.88 2.08 1.76	ERPT 10.3 10.0 4.7 5.5 5.8 3.2 2.0 .9 4.6 -5.1 -16.7 -26.7 -10.2	OBA .208 .237 .246 .241 .275 .243 .237 .266 .262 .278 .299 .307 .306	BF 158 240 146 290 885 688 524 560 524 283 614 592 214	BR 38 65 48 84 293 203 159 198 177 100 221 219 80	IBB 1 6 1 5 2 1 2 0 0 3 6 0 2	HB 0 1 2 14 8 6 5 7 2 6 5 3	1 1 0 2 2 1 2 1 1 5	1 0 0 0 0 0 1 0 0	
15 Pitchers HELSLEY, R. POCHE, C. FERGUSON, C. JIMENEZ, J. SYNDERGAARD, N. SALE, C. PRICE, D. SANDOVAL, P. HOUSER, A. TREINEN, B. LOPEZ, J. PIVETTA, N. VALDEZ, F. MAHLE, T.	\$\$ \$\$ \$\$ \$\$ \$\$ \$\$ \$\$ \$\$ \$\$ \$\$ \$\$ \$\$ \$\$	TCBA TCBA TCBA TCBA TCBA TCBA TCBA TCBA	<u>SUP/</u> 4. 5. 3. 3. 4. 2. 2. 4.	9 R 0 2.4 0 3.3 0 3.4 0 3.4 0 4.4 9 4.4 5 5.5 5 5.5 9 6.3 6 6.4 2 7.0 8 7.4 0 8.7	/9 E 41 2 22 2 38 3 55 4 55 4 55 4 11 4 12 5 38 5 54 6 04 6 47 6 14 7	ERA 2.20 2.91 3.13 3.75 4.20 4.28 4.31 4.39 4.80 5.20 5.57 6.30 6.46 6.81	BF/9 34.7 36.8 41.5 37.5 39.1 37.8 38.2 40.3 39.3 40.9 41.2 41.0 41.9 41.4	BR/9 8.3 10.0 13.6 10.9 12.9 11.1 11.6 14.3 13.3 14.4 14.8 15.2 15.7 15.5	H/9 6.8 8.0 8.8 8.1 9.7 8.5 8.1 9.3 9.2 9.8 10.9 11.2 11.2 12.5	BB/9 1.5 1.8 4.5 2.5 2.7 2.3 3.1 4.6 3.6 4.3 3.5 3.6 3.9 2.7	SO/9 7.0 10.3 13.1 10.6 8.9 11.3 10.1 10.1 10.1 6.4 7.9 7.5 8.4 9.2 9.1	HR/9 .44 1.38 1.99 2.07 .97 1.26 1.68 1.08 1.57 1.88 1.88 2.08 1.76 2.22	ERPT 10.3 10.0 4.7 5.5 5.8 3.2 2.0 .9 -4.6 -5.1 -16.7 -26.7 -10.2 -31.8	OBA .208 .237 .246 .241 .275 .243 .237 .266 .262 .278 .299 .307 .306 .328	BF 158 240 146 290 885 688 524 560 524 283 614 592 214 559	BR 38 65 48 84 293 203 159 198 177 100 221 219 80 209	IBB 1 5 2 1 2 0 0 3 6 0 2 0	HB 0 1 2 14 8 6 5 7 2 6 5 3 3 3	1 1 0 2 2 1 2 1 1 5	1 0 0 0 0 0 1 0 0	

June 13, 2019 Patrick Sandoval strikes out 14 batters in 7.2 innings but drops a 2-1 decision to Hilton Head.

July 22, 2019 Matt Chapman hits three (3) home runs with a single, with six RBI in an 11-9 victory at Rapidan July 23, 2019 The very next day, Christian Yelich hits three (3) home runs, driving in eight runs, but Rapidan prevails, 14-10.

> August 3, 2019 Yelich hits three (3) home runs in Bradenton, but the 'Flies again come up short, this time 13-10

July 28, 2019 Brandon Crawford bangs out six (6) hits, one a home run in a 16-inning marathon against Silver Spring. The Senators held on to win by a 9-8 score.

August 29, 2019 Byron Buxton goes 5-for-5 with four doubles and a home run in a 13-2 triumph over Beacon. The Spanish Flies hit a half dozen grand slams this year. Matt Chapman led with a pair. Matt Carpenter, Christian Yelich, Omar Narvaez and Jorge Polanco each hit one







LONG ISLAND ISLANDERS 2020 Opening Day Starting Lineup 1-Lorenzo Cain, CF 2-Corey Seager, SS 3-Max Muncy, 1B 4-Joc Pederson, RF 5-Evan Longoria, 3B 6-Robinson Cano, 2B 7-Wilson Ramos, C 8-Brandon Dixon, LF

9-Aaron Nola, P

Jim McEneaney

242 Wyandanch Road Sayville, NY 11782 (516) 672-0692 Longislanders@verizon.net

																					1 1 1 1 1 1 1 1 1 1 1 1 1 1 1 1 1 1 1	A
😭 U-TCBA20 - Long Is	land Is	slanders -	Player I	Batting															Ξ	<u>tepe</u>	1 A	
32 Players	Tm	Lg	AVG	G	AB	R	н	2B	3B	HR	тв	RBI	so	BB	ASB	SB	CS	SBP	GDP	T.		
SEAGER, C.	LI	TCBA	.340	143	468	87	159	42	0	26	279	70	82	42	1	1	0	100.0	3	1	A V	UES
STANEK, R.	LI	TCBA	.333	62	3	0	1	0	0	0	1	2	0	0	0	0	0	<u> 2</u>	0	-0	- Q · 10	119
CANO, R.	LI	TCBA	.283	96	307	43	87	20	0	17	158	51	55	10	0	0	0	-	6	611	1 main	
GARNEAU, D.	LI	TCBA	.276	50	87	12	24	8	0	3	41	12	18	6	0	0	0	н.	2		Teles	
RAMOS, W.	MI	TCBA	.275	24	80	9	22	2	0	2	30	9	12	6	0	0	0	<u>1</u> 2	0	1	V SCO	
PEDERSON, J.	LI	TCBA	.268	127	395	82	106	27	2	31	230	68	96	36	0	0	0	-	6	-		
MUNCY, M.	LI	TCBA	.257	140	501	88	129	18	1	38	263	89	148	79	1	1	0	100.0	9	1		anial Car
CAIN, L.	LI	TCBA	.257	147	580	84	149	22	0	18	225	49	105	45	21	14	7	66.7	8	2	P	1
CONTRERAS, W.	LI	TCBA	.251	117	382	64	96	17	3	33	218	83	102	21	1	1	0	100.0	7	1	1	1
DIXON, B.	LI	TCBA	.233	114	309	38	72	12	1	17	137	46	115	20	3	3	0	100.0	5	SI	EAGER	Im
LONGORIA, E.	LI	TCBA	.230	134	470	59	108	23	1	25	208	73	100	37	1	0	1	.0	7	CC	DREY SETTOSAN	CHESTCODISES.
HILLIARD, S.	LI	TCBA	.221	80	86	12	19	4	3	4	41	16	32	12	1	1	0	100.0	1			And and a state of the
HICKS, A.	LI	TCBA	.220	89	241	40	53	9	1	11	97	32	85	31	2	1	1	50.0	1			
AHMED, N.	LI	TCBA	.217	112	258	31	56	14	1	6	90	20	57	24	3	3	0	100.0	2			
STEWART, C.	LI	TCBA	.212	82	250	28	53	9	0	7	83	21	74	15	0	0	0	-	1		Dodger	
TELLEZ, R.	LI	TCBA	.211	99	379	37	80	18	0	19	155	57	116	13	0	0	0	=	7		1 P	
NORRIS, D.	LI	TCBA	.184	23	38	4	7	0	0	0	7	3	13	5	0	0	0	÷	0			
WEBB, L.	LI	TCBA	.182	29	11	2	2	0	0	0	2	0	5	0	0	0	0	-	1			1.1
WENDLE, J.	LI	TCBA	.167	88	174	18	29	11	0	2	46	13	51	14	5	4	1	80.0	3			
SWIHART, B.	LI	TCBA	.136	106	294	21	40	5	0	8	69	22	131	16	0	0	0	-	2		The second se	
BEEDE, T.	L	TCBA	.125	35	8	1	1	0	0	0	1	0	5	0	0	0	0	÷.	0			
DeSCLAFANI, A.	u	TCBA	.121	31	58	6	7	0	0	0	7	0	30	0	0	0	0	÷	0			
NOLA, A.	u.	TCBA	.100	34	70	5	7	2	0	0	9	2	41	1	0	0	0		1			X
QUANTRILL, C.	u	TCBA	.100	41	10		1	0	0	0	1	0	0	0	0	0	0		0			
PORCELLO, R.	L	TCBA	.091	32	55	1	5	1	0	0	6	0	20	3	0	0	0	× .	3		-3/53	
RAY, R.	LI LI	TCBA	.079	33	63	2	5	0	0	0	5	1	25	0	0	0	0	-	4		- The	
ARCHER, C.	L	TCBA	.000	33	13	2	0	0	0	0	0	0	4	2	0	0	0	5	0			
CAHILL, T.	L	TCBA TCBA	.000	32	1	0	0	0	0	0	0	0	0	0	0	0	0		0			
McFARLAND, T. RAINEY, T.	LI LI	TCBA	.000	69 54	2	0	0	0	0	0	0	0	0	0	0	0	0	-	0		PACE A	
	L	TCBA	.000	51 14	0	0	0	0	0	0	0	0	0	0	0	0	0	2	0			
KELLER, M. ADAMS, A.	LI	TCBA		14 30	0	0	0	0	0	0	0	0	0	0	0	0	0	-	0		Mar A	1
	- "	ICDA	.236	2297	5594	777	1318	264	13	267	2409	739	1522	445	39	29	10	74.4	79			
Long Island Islanders			.230	2291	5594	m	1318	204	15	201	2409	139	1522	443	29	29	10	14.4	19	~	Tint	

Player Batting

32 Players	Tm	Lg	AVG	OBP	SLG	OPS	ISO	SECA	ТА	RCON	RC	RC/G	PA	IBB	HBP	SH	SF
SEAGER, C.	LI	TCBA	.340	.397	.596	.993	.256	.348	1.042	49.8	114.0	9.8	514	1	3	0	1
STANEK, R.	LI	TCBA	.333	.333	.333	.667	.000	.000	.500	0	.3	4.5	3	0	0	0	0
CANO, R.	LI	TCBA	.283	.314	.515	.829	.231	.264	.765	12.8	48.3	5.7	325	0	5	0	3
GARNEAU, D.	LI	TCBA	.276	.326	.471	.798	.195	.264	.738	3.1	13.2	5.4	95	0	1	0	1
RAMOS, W.	MI	TCBA	.275	.326	.375	.701	.100	.175	.621	.2	10.3	4.8	86	0	0	0	0
PEDERSON, J.	LI	TCBA	.268	.355	.582	.937	.314	.405	.963	33.8	83.7	7.6	451	0	18	0	2
MUNCY, M.	LI	TCBA	.257	.363	.525	.888.	.267	.427	.913	36.8	99.4	7.0	588	2	5	0	2
CAIN, L.	LI	TCBA	.257	.314	.388	.702	.131	.221	.646	1.4	71.3	4.3	631	0	4	0	1
CONTRERAS, W.	LL	TCBA	.251	.305	.571	.876	.319	.377	.857	22.0	66.3	6.0	419	0	11	0	5
DIXON, B.	LI	TCBA	.233	.278	.443	.721	.210	.285	.661	2.0	38.0	4.2	331	1	0	0	2
LONGORIA, E.	LI	TCBA	.230	.288	.443	.731	.213	.289	.670	3.7	60.0	4.3	513	0	3	0	3
HILLIARD, S.	LL	TCBA	.221	.330	.477	.807	.256	.407	.824	3.7	14.4	5.7	100	1	2	0	0
HICKS, A.	LI	TCBA	.220	.310	.402	.713	.183	.311	.684	1.6	32.2	4.6	274	0	1	0	1
AHMED, N.	LI	TCBA	.217	.289	.349	.638	.132	.236	.583	-4.3	27.6	3.7	284	1	2	0	0
STEWART, C.	LI	TCBA	.212	.278	.332	.610	.120	.180	.535	-7.6	24.4	3.3	273	1	8	0	0
TELLEZ, R.	LI	TCBA	.211	.257	.409	.666	.198	.232	.588	-5.7	39.3	3.4	408	0	12	0	4
NORRIS, D.	LI	TCBA	.184	.279	.184	.463	.000	.132	.387	-2.9	2.6	2.0	46	0	0	3	0
WEBB, L.	LI	TCBA	.182	.182	.182	.364	.000	.000	.200	-1.3	.3	.5	14	0	0	3	0
WENDLE, J.	LI	TCBA	.167	.261	.264	.526	.098	.195	.490	-9.1	13.2	2.4	199	1	9	0	2
SWIHART, B.	LI	TCBA	.136	.181	.235	.415	.099	.153	.332	-30.6	12.7	1.3	310	1	0	0	0
BEEDE, T.	LI	TCBA	.125	.125	.125	.250	.000	.000	.143	-1.3	.1	.5	8	0	0	0	0
DeSCLAFANI, A.	LI	TCBA	.121	.121	.121	.241	.000	.000	.137	-9.5	.9	.5	60	0	0	2	0
NOLA, A.	LI	TCBA	.100	.182	.129	.310	.029	.129	.250	-9.5	2.1	.8	81	0	0	4	0
QUANTRILL, C.	LI	TCBA	.100	.100	.100	.200	.000	.000	.111	-1.8	.1	.3	10	0	0	0	0
PORCELLO, R.	LI	TCBA	.091	.138	.109	.247	.018	.073	.170	-8.9	.7	.3	63	0	0	5	0
RAY, R.	LI	TCBA	.079	.079	.079	.159	.000	.000	.081	-12.2	.1	.0	65	0	0	2	0
ARCHER, C.	LI	TCBA	.000	.133	.000	.133	.000	.154	.154	-2.6	.1	.3	16	0	0	1	0
CAHILL, T.	LI	TCBA	.000	.500	.000	.500	.000	.000	1.000	.1	.1	3.5	2	0	1	0	0
McFARLAND, T.	LI	TCBA	.000	.000	.000	.000	.000	.000	.000	5	.0	.0	2	0	0	0	0
RAINEY, T.	LI	TCBA	.000	.500	.000	.500	.000	1.000	1.000	.1	.1	3.5	2	0	0	0	0
KELLER, M.	LI	TCBA	-	-	-	-	Ξ.	-	19	.0	.0	.0	1	0	0	1	0
ADAMS, A.	LI	TCBA		-	-	-	2	-	1	.0	-	12	0	0	0	0	0
Long Island Islanders			.236	.300	.431	.731	.195	.278	.680	62.9	736.6	4.5	6174	9	85	21	27

- - 2

U-TCBA20 - Long Is	land Is	slanders	- Player	Pito	ching															2	Chrome 7
17 Pitchers	Tm	Lg	w	L	PC	T SV	ERA	G	GS	CG	SHO	QS	IP	н	R ER	HR	SO	BB			
HILLIARD, S.	LI	TCBA	0	0	-	- 0		1	0	0	0	0	.0	1	1 1	0	0	0			
NOLA, A.	LI	TCBA	13	13	.50	0 0	3.85	34	34	5	2	19 2	15.0	177 1	01 92	39	255	68			
ADAMS, A.	LI	TCBA	2	1	.66	7 5	4.10	30	0	0	0	0	37.1	32	19 17	9	43	11			
KELLER, M.	LI	TCBA	0	0		- 1	4.15	14	0	0	0	0	17.1	21	10 8	1	24	10	6 C		ALL STREET
STANEK, R.	LI	TCBA	2	6	.25	0 7	4.23	62	0	0	0	0	78.2	69	46 37	9	84	49			and C. 1
McFARLAND, T.	LI	TCBA	2	3	.40	0 4	4.45	69	0	0	0	0	62.2	85	38 31	10	52	19	6 - C		ALL AND A
DeSCLAFANI, A.	LI	TCBA	10	10	.50	0 0	4.62	31	28	2	1	12 1	69.1	189 1	02 87	35	154	38			WO ME TO CO
RAINEY, T.	LI	TCBA	1	5	.16	7 4	4.68	51	0	0	0	0	57.2	50	34 30	10	69	31			THE WAY
WEBB, L.	LI	TCBA	3	1	.75	0 1	4.92	29	2	1	0	1	53.0	67	34 29	7	56	20			150
RAY, R.	LI	TCBA	7	16	.30	4 1	5.02	33	30	4	4	10 1	83.0	179 1	16 102	31	243	99			
PORCELLO, R.	LI	TCBA	7	17	.29	2 0	5.34	32	30	2	1	10 1	73.2	206 1	22 103	27	140	54	L.		
NORRIS, D.	LI	TCBA	6	9	.40	0 0	5.47	23	22	1	0	7 1	36.2	156	86 83	27	137	42			
QUANTRILL, C.	LI	TCBA	3	3	.50	0 0	6.07	41	3	0	0	1	72.2	85	56 49	15	58	19			alteria a
CAHILL, T.	LI	TCBA	1	3	.25	0 3	6.17	32	2	0	0	0	46.2	59	36 32	10	40	17			
BEEDE, T.	LI	TCBA	2	6	.25	0 1	7.03	35	4	0	0	0	64.0	77	56 50	11	71	30			
ARCHER, C.	LI	TCBA	3	7	.30	0 0	7.99	33	7	0	0	1	74.1	101	76 66	21	88	44	L		
CANO, R.	LI	TCBA	0	0		- 0	9.00	1	0	0	0	0	2.0	1	2 2	1	2	1			The second se
Long Island Islanders	-		62	100	.38	3 27	5.10	551	162	15	8	61 14	44.0 1	1555 9	35 819	263	1516	552	2		NOLA
																					AARON
17 Pitchers	Tm	Lg	SUP/	9	R/9	ERA	BF/9	BR/9	H/9	BB/9	SO/ 9	HR/9	ERPT		BF	BR	IBB	HB	WP	вк	P PHILADELPHIA PHILLIES
HILLIARD, S.	- Tm Ll	TCBA	SUP/	9	R/9	-	-	-	-	BB/9	<u>SO/9</u>	-	-	1.000	2	2	IBB 0	1	<u>WP</u>	<u></u>	AARON PTPHILADELPHIA PHILLES
HILLIARD, S. NOLA, A.		TCBA TCBA	<u>SUP/</u> 5.	1	4.23	ERA 3.85	37.6	10.5	7.4	2.8	10.7	1.63	14.4	1.000 .217	2 898	2 251					AARON PIPHILADELPHIA PHILLEP
HILLIARD, S. NOLA, A. ADAMS, A.	LI	TCBA	5.	1	-	-	-	- 10.5 10.8	7.4 7.7	-	10.7 10.4	1.63 2.17	-	1.000 .217 .229	2	2	0	1			AARON PIPHILADELPHIA PHILLES
HILLIARD, S. NOLA, A. ADAMS, A. KELLER, M.	LI LI	TCBA TCBA TCBA TCBA	5.	- 1 0	4.23	3.85 4.10 4.15	37.6 37.4 44.1	10.5 10.8 17.1	7.4 7.7 10.9	2.8	10.7 10.4 12.5	1.63 2.17 .52	14.4	1.000 .217 .229 .288	2 898 155 85	2 251 45 33	0	1 6			AARON PIPHILADELPHIA PHILLES
HILLIARD, S. NOLA, A. ADAMS, A. KELLER, M. STANEK, R.	U U U	TCBA TCBA TCBA TCBA TCBA	5.	- 1 0	4.23 4.58	3.85 4.10 4.15 4.23	37.6 37.4 44.1 39.8	- 10.5 10.8	7.4 7.7 10.9 7.9	2.8 2.4 5.2 5.0	10.7 10.4 12.5 9.6	1.63 2.17 .52 1.03	14.4 1.5 .6 1.9	1.000 .217 .229 .288 .235	2 898 155 85 348	2 251 45 33 113	0 0 1	1 6 3 2 0			AARON PIPHILADELPHIA PHILLES
HILLIARD, S. NOLA, A. ADAMS, A. KELLER, M. STANEK, R. McFARLAND, T.		TCBA TCBA TCBA TCBA TCBA TCBA	5.	- 1 0 0	4.23 4.58 5.19	3.85 4.10 4.15 4.23 4.45	37.6 37.4 44.1 39.8 40.9	10.5 10.8 17.1 12.9 14.8	7.4 7.7 10.9 7.9 12.2	2.8 2.4 5.2 5.0 1.7	10.7 10.4 12.5 9.6 7.5	1.63 2.17 .52 1.03 1.44	14.4 1.5 .6 1.9 .0	1.000 .217 .229 .288 .235 .331	2 898 155 85 348 285	2 251 45 33 113 103	0 0 1 0	1 6 3 2 0 6		0 0 0 0	PIPHLADELPHIA PHILLES
HILLIARD, S. NOLA, A. ADAMS, A. KELLER, M. STANEK, R. McFARLAND, T. DeSCLAFANI, A.		TCBA TCBA TCBA TCBA TCBA TCBA TCBA	5.	1 0 0 0 0 0	4.23 4.58 5.19 5.26 5.46 5.42	3.85 4.10 4.15 4.23 4.45 4.62	37.6 37.4 44.1 39.8 40.9 38.5	10.5 10.8 17.1 12.9 14.8 12.4	7.4 7.7 10.9 7.9 12.2 10.0	2.8 2.4 5.2 5.0 1.7 2.0	10.7 10.4 12.5 9.6 7.5 8.2	1.63 2.17 .52 1.03 1.44 1.86	14.4 1.5 .6 1.9 .0 -3.2	1.000 .217 .229 .288 .235 .331 .279	2 898 155 85 348 285 725	2 251 45 33 113 103 233	0 0 1 0	1 6 3 2 0 6 6		0 0 0 0	PIPHLADELPHIA PHILLES
HILLIARD, S. NOLA, A. ADAMS, A. KELLER, M. STANEK, R. McFARLAND, T. DeSCLAFANI, A. RAINEY, T.		TCBA TCBA TCBA TCBA TCBA TCBA TCBA TCBA	5.	1 0 0 0 0 0	4.23 4.58 5.19 5.26 5.46	3.85 4.10 4.15 4.23 4.45 4.62 4.68	37.6 37.4 44.1 39.8 40.9	10.5 10.8 17.1 12.9 14.8 12.4 12.3	7.4 7.7 10.9 7.9 12.2 10.0 7.8	2.8 2.4 5.2 5.0 1.7 2.0 4.2	10.7 10.4 12.5 9.6 7.5 8.2 10.8	1.63 2.17 .52 1.03 1.44 1.86 1.56	14.4 1.5 .6 1.9 .0 -3.2 -1.5	1.000 .217 .229 .288 .235 .331 .279 .233	2 898 155 85 348 285 725 252	2 251 45 33 113 103 233 79	0 0 1 0 5 7	1 6 3 2 0 6 6 2		0 0 0 0	PINEADELPHA PHILES
HILLIARD, S. NOLA, A. ADAMS, A. KELLER, M. STANEK, R. McFARLAND, T. De SCLAFANI, A. RAINEY, T. WEBB, L.		TCBA TCBA TCBA TCBA TCBA TCBA TCBA TCBA	5.	1 0 0 0 0 0 0 0 0	4.23 4.58 5.19 5.26 5.46 5.42	3.85 4.10 4.15 4.23 4.45 4.62 4.68 4.92	37.6 37.4 44.1 39.8 40.9 38.5 39.3 41.8	10.5 10.8 17.1 12.9 14.8 12.4 12.3 15.1	7.4 7.7 10.9 7.9 12.2 10.0 7.8 11.4	2.8 2.4 5.2 5.0 1.7 2.0 4.2 3.2	10.7 10.4 12.5 9.6 7.5 8.2 10.8 9.5	1.63 2.17 .52 1.03 1.44 1.86 1.56 1.19	14.4 1.5 .6 1.9 .0 -3.2 -1.5 -2.8	1.000 .217 .229 .288 .235 .331 .279 .233 .300	2 898 155 85 348 285 725 252 246	2 251 45 33 113 103 233 79 89	0 0 1 0 5 7	1 6 3 2 0 6 6 2 3		0 0 0 0	PINHADELPHIA PHILLES
HILLIARD, S. NOLA, A. ADAMS, A. KELLER, M. STANEK, R. McFARLAND, T. De SCLAFANI, A. RAINEY, T. WEBB, L. RAY, R.		TCBA TCBA TCBA TCBA TCBA TCBA TCBA TCBA	5. 5. 2. 4.	- 1 0 0 0 0 0 0 0 0 5	4.23 4.58 5.19 5.26 5.46 5.42 5.31	3.85 4.10 4.15 4.23 4.45 4.62 4.62 4.68 4.92 5.02	37.6 37.4 44.1 39.8 40.9 38.5 39.3	10.5 10.8 17.1 12.9 14.8 12.4 12.3	7.4 7.7 10.9 7.9 12.2 10.0 7.8	2.8 2.4 5.2 5.0 1.7 2.0 4.2 3.2 4.9	10.7 10.4 12.5 9.6 7.5 8.2 10.8 9.5 12.0	1.63 2.17 .52 1.03 1.44 1.86 1.56 1.19 1.52	- 14.4 1.5 .6 1.9 .0 -3.2 -1.5 -2.8 -11.4	1.000 .217 .229 .288 .235 .331 .279 .233 .300 .251	2 898 155 85 348 285 725 252 246 839	2 251 45 33 113 103 233 79 89 290	0 0 1 0 5 7	1 6 3 2 0 6 6 2 3 12		0 0 0 0	MARON PINHADELPHA PHILLES
HILLIARD, S. NOLA, A. ADAMS, A. KELLER, M. STANEK, R. McFARLAND, T. De SCLAFANI, A. RAINEY, T. WEBB, L. RAY, R. PORCELLO, R.		TCBA TCBA TCBA TCBA TCBA TCBA TCBA TCBA	5.	- 1 0 0 0 0 0 0 0 0 5	4.23 4.58 5.19 5.26 5.46 5.42 5.31 5.77	3.85 4.10 4.15 4.23 4.45 4.62 4.62 4.68 4.92 5.02 5.34	37.6 37.4 44.1 39.8 40.9 38.5 39.3 41.8 41.3 41.1	10.5 10.8 17.1 12.9 14.8 12.4 12.3 15.1 14.3 14.1	7.4 7.7 10.9 7.9 12.2 10.0 7.8 11.4 8.8 10.7	2.8 2.4 5.2 5.0 1.7 2.0 4.2 3.2 4.9 2.7	10.7 10.4 12.5 9.6 7.5 8.2 10.8 9.5 12.0 7.3	1.63 2.17 .52 1.03 1.44 1.86 1.56 1.19 1.52 1.40	14.4 1.5 .6 1.9 .0 -3.2 -1.5 -2.8 -11.4 -17.0	1.000 .217 .229 .288 .235 .331 .279 .233 .300 .251 .287	2 898 155 85 348 285 725 252 246 839 794	2 251 45 33 113 103 233 79 89 290 273	0 0 1 0 5 7 0 4 1	1 6 3 2 0 6 6 2 3		0 0 0 0	AARON PINHADELPHA PHILLES
HILLIARD, S. NOLA, A. ADAMS, A. KELLER, M. STANEK, R. McFARLAND, T. De SCLAFANI, A. RAINEY, T. WEBB, L. RAY, R. PORCELLO, R. NORRIS, D.		TCBA TCBA TCBA TCBA TCBA TCBA TCBA TCBA	5. 5. 2. 4.	- 1 0 0 0 0 0 0 0 0 5 8	4.23 4.58 5.19 5.26 5.46 5.42 5.31 5.77 5.70	3.85 4.10 4.15 4.23 4.45 4.62 4.68 4.92 5.02 5.34 5.47	37.6 37.4 44.1 39.8 40.9 38.5 39.3 41.8 41.3 41.1 39.4	10.5 10.8 17.1 12.9 14.8 12.4 12.3 15.1 14.3 14.1 13.2	7.4 7.7 10.9 7.9 12.2 10.0 7.8 11.4 8.8 10.7 10.3	2.8 2.4 5.2 5.0 1.7 2.0 4.2 3.2 4.9	10.7 10.4 12.5 9.6 7.5 8.2 10.8 9.5 12.0	1.63 2.17 .52 1.03 1.44 1.86 1.56 1.19 1.52 1.40 1.78	- 14.4 1.5 .6 1.9 .0 -3.2 -1.5 -2.8 -11.4	1.000 .217 .229 .288 .235 .331 .279 .233 .300 .251 .287 .287	2 898 155 348 285 725 252 246 839 794 599	2 251 45 33 113 103 233 79 89 290 273 201	0 0 1 0 5 7 0 4 1 0	1 6 3 2 0 6 6 2 3 12		0 0 0 0 0 1 0 0 0	AARON PINHADELPHA PHILLES
HILLIARD, S. NOLA, A. ADAMS, A. KELLER, M. STANEK, R. McFARLAND, T. De SCLAFANI, A. RAINEY, T. WEBB, L. RAY, R. PORCELLO, R. NORRIS, D. QUANTRILL, C.		TCBA TCBA TCBA TCBA TCBA TCBA TCBA TCBA	5. 5. 2. 4. 4.	- 1 0 0 0 0 0 0 0 0 5 8 8 8	4.23 4.58 5.19 5.26 5.46 5.42 5.31 5.77 5.70 6.32	3.85 4.10 4.15 4.23 4.45 4.62 4.62 4.68 4.92 5.02 5.34	37.6 37.4 44.1 39.8 40.9 38.5 39.3 41.8 41.3 41.1	10.5 10.8 17.1 12.9 14.8 12.4 12.3 15.1 14.3 14.1	7.4 7.7 10.9 7.9 12.2 10.0 7.8 11.4 8.8 10.7 10.3 10.5	2.8 2.4 5.2 5.0 1.7 2.0 4.2 3.2 4.9 2.7 2.8 2.4	10.7 10.4 12.5 9.6 7.5 8.2 10.8 9.5 12.0 7.3 9.0 7.2	1.63 2.17 .52 1.03 1.44 1.86 1.56 1.19 1.52 1.40 1.78 1.86	14.4 1.5 .6 1.9 .0 -3.2 -1.5 -2.8 -11.4 -17.0 -15.4 -13.0	1.000 .217 .229 .288 .235 .331 .279 .233 .300 .251 .287 .287 .287	2 898 155 348 285 725 252 246 839 794 599 324	2 251 45 33 113 103 233 79 89 290 273	0 0 1 0 5 7 0 4 1 0 1	1 6 3 2 0 6 6 2 3 12 14		0 0 0 0 0 1 0 0 0 0 0	
HILLIARD, S. NOLA, A. ADAMS, A. KELLER, M. STANEK, R. McFARLAND, T. De SCLAFANI, A. RAINEY, T. WEBB, L. RAY, R. PORCELLO, R. NORRIS, D.		TCBA TCBA TCBA TCBA TCBA TCBA TCBA TCBA	5. 5.	- 1 0 0 0 0 0 0 0 0 0 5 8 8 0	4.23 4.58 5.19 5.26 5.46 5.42 5.31 5.77 5.70 6.32 5.66	3.85 4.10 4.15 4.23 4.45 4.62 4.68 4.92 5.02 5.34 5.47	37.6 37.4 44.1 39.8 40.9 38.5 39.3 41.8 41.3 41.1 39.4	10.5 10.8 17.1 12.9 14.8 12.4 12.3 15.1 14.3 14.1 13.2	7.4 7.7 10.9 7.9 12.2 10.0 7.8 11.4 8.8 10.7 10.3	2.8 2.4 5.2 5.0 1.7 2.0 4.2 3.2 4.9 2.7 2.8	10.7 10.4 12.5 9.6 7.5 8.2 10.8 9.5 12.0 7.3 9.0	1.63 2.17 .52 1.03 1.44 1.86 1.56 1.19 1.52 1.40 1.78 1.86 1.93	14.4 1.5 .6 1.9 .0 -3.2 -1.5 -2.8 -11.4 -17.0 -15.4	1.000 .217 .229 .288 .235 .331 .279 .233 .300 .251 .287 .287 .287 .289 .312	2 898 155 348 285 725 252 246 839 794 599 324	2 251 45 33 113 103 233 79 89 290 273 201	0 0 1 0 5 7 0 4 1 0 1 0	1 6 3 2 0 6 6 2 3 12 14 3		0 0 0 0 0 1 0 0 0 0 0	
HILLIARD, S. NOLA, A. ADAMS, A. KELLER, M. STANEK, R. McFARLAND, T. De SCLAFANI, A. RAINEY, T. WEBB, L. RAY, R. PORCELLO, R. NORRIS, D. QUANTRILL, C. CAHILL, T. BEEDE, T.		TCBA TCBA TCBA TCBA TCBA TCBA TCBA TCBA	5. 5. 2. 4. 4. 3. 1.	- 1 0 0 0 0 0 0 0 0 0 0 0 0 5 8 8 8 0 8 5	4.23 4.58 5.19 5.26 5.46 5.42 5.31 5.77 5.70 6.32 5.66 6.94 6.94 7.88	3.85 4.10 4.15 4.23 4.45 4.62 4.68 4.92 5.02 5.34 5.47 6.07 6.17 7.03	37.6 37.4 44.1 39.8 40.9 38.5 39.3 41.8 41.3 41.1 39.4 40.1 40.5 42.2	10.5 10.8 17.1 12.9 14.8 12.4 12.3 15.1 14.3 14.1 13.2 13.7 14.5 15.5	7.4 7.7 10.9 7.9 12.2 10.0 7.8 11.4 8.8 10.7 10.3 10.5 11.4 10.8	2.8 2.4 5.2 5.0 1.7 2.0 4.2 3.2 4.9 2.7 2.8 2.4 2.9 4.1	10.7 10.4 12.5 9.6 7.5 8.2 10.8 9.5 12.0 7.3 9.0 7.2 7.7 10.0	1.63 2.17 .52 1.03 1.44 1.86 1.56 1.19 1.52 1.40 1.78 1.86 1.93 1.55	14.4 1.5 .6 1.9 .0 -3.2 -1.5 -2.8 -11.4 -17.0 -15.4 -13.0 -8.9 -18.3	1.000 .217 .229 .288 .235 .331 .279 .233 .300 .251 .287 .287 .287 .289 .312 .297	2 898 155 348 285 725 252 246 839 794 599 324 210 300	2 251 45 33 113 103 233 79 89 290 273 201 111 75 110	0 0 1 0 5 7 0 4 1 0 1 0 0	1 6 3 2 0 6 6 2 3 12 14 3 7 1 4		0 0 0 0 0 0 1 0 0 0 0 0 0 0	
HILLIARD, S. NOLA, A. ADAMS, A. KELLER, M. STANEK, R. McFARLAND, T. De SCLAFANI, A. RAINEY, T. WEBB, L. RAY, R. PORCELLO, R. NORRIS, D. QUANTRILL, C. CAHILL, T. BEEDE, T. ARCHER, C.		TCBA TCBA TCBA TCBA TCBA TCBA TCBA TCBA	5. 5. 2. 4. 4. 3. 1.	- 1 0 0 0 0 0 0 0 0 0 0 0 0 5 8 8 8 0 8 5	4.23 4.58 5.19 5.26 5.46 5.42 5.31 5.77 5.70 6.32 5.66 6.94 6.94	3.85 4.10 4.15 4.23 4.45 4.62 4.68 4.92 5.02 5.34 5.47 6.07 6.17	37.6 37.4 44.1 39.8 40.9 38.5 39.3 41.8 41.3 41.1 39.4 40.1 40.5 42.2 44.4	10.5 10.8 17.1 12.9 14.8 12.4 12.3 15.1 14.3 14.1 13.2 13.7 14.5 15.5 17.6	7.4 7.7 10.9 7.9 12.2 10.0 7.8 11.4 8.8 10.7 10.3 10.5 11.4 10.8 12.2	2.8 2.4 5.2 5.0 1.7 2.0 4.2 3.2 4.9 2.7 2.8 2.4 2.9	10.7 10.4 12.5 9.6 7.5 8.2 10.8 9.5 12.0 7.3 9.0 7.2 7.7 10.0 10.7	1.63 2.17 .52 1.03 1.44 1.86 1.56 1.19 1.52 1.40 1.78 1.86 1.93 1.55 2.54	14.4 1.5 .6 1.9 .0 -3.2 -1.5 -2.8 -11.4 -17.0 -15.4 -13.0 -8.9	1.000 .217 .229 .288 .235 .331 .279 .233 .300 .251 .287 .287 .289 .312 .297 .321	2 898 155 85 348 285 725 252 246 839 794 599 324 210	2 251 45 33 113 103 233 79 89 290 273 201 111 75 110 145	0 0 1 0 5 7 0 4 1 0 1 0 2 1 2	1 6 3 2 0 6 6 2 3 12 14 3 7 1 4 2		0 0 0 0 0 1 0 0 0 0 0 0 0 0 0	
HILLIARD, S. NOLA, A. ADAMS, A. KELLER, M. STANEK, R. McFARLAND, T. De SCLAFANI, A. RAINEY, T. WEBB, L. RAY, R. PORCELLO, R. NORRIS, D. QUANTRILL, C. CAHILL, T. BEEDE, T.		TCBA TCBA TCBA TCBA TCBA TCBA TCBA TCBA	5. - - 5. - 2. 4. 4. 3. 1. - 1. 1.	- 1 0 0 0 0 0 0 0 0 0 5 8 8 0 8 5 9 0	4.23 4.58 5.19 5.26 5.46 5.42 5.31 5.77 5.70 6.32 5.66 6.94 6.94 7.88	3.85 4.10 4.15 4.23 4.45 4.62 4.68 4.92 5.02 5.34 5.47 6.07 6.17 7.03	37.6 37.4 44.1 39.8 40.9 38.5 39.3 41.8 41.3 41.1 39.4 40.1 40.5 42.2	10.5 10.8 17.1 12.9 14.8 12.4 12.3 15.1 14.3 14.1 13.2 13.7 14.5 15.5	7.4 7.7 10.9 7.9 12.2 10.0 7.8 11.4 8.8 10.7 10.3 10.5 11.4 10.8	2.8 2.4 5.2 5.0 1.7 2.0 4.2 3.2 4.9 2.7 2.8 2.4 2.9 4.1	10.7 10.4 12.5 9.6 7.5 8.2 10.8 9.5 12.0 7.3 9.0 7.2 7.7 10.0	1.63 2.17 .52 1.03 1.44 1.86 1.56 1.19 1.52 1.40 1.78 1.86 1.93 1.55	14.4 1.5 .6 1.9 .0 -3.2 -1.5 -2.8 -11.4 -17.0 -15.4 -13.0 -8.9 -18.3	1.000 .217 .229 .288 .235 .331 .279 .233 .300 .251 .287 .287 .287 .289 .312 .297 .321 .125	2 898 155 348 285 725 252 246 839 794 599 324 210 300 367 9	2 251 45 33 113 103 233 79 89 290 273 201 111 75 110	0 0 1 0 5 7 0 4 1 0 1 0 0 2 1	1 6 3 2 0 6 6 2 3 12 14 3 7 1 4		0 0 0 0 0 1 0 0 0 0 0 0 0 0 0	AARON

May 25, 2019 Joc Pederson doubles twice and homers twice, knocking in seven runs, but the Islanders still drop a 9-8 decision in Bethesda.

20

June 22, 2019 Rick Porcello defeats West Coast, 11-0, tossing a 1-hitter and facing only 27 batters. Oscar Mercado singled and was erased on a GDP July 15, 2019 Daniel Norris defeats Hereford 8-7, striking out 16 batters, walking 3 others and allowing 4 home runs. August 24, 2019 Robbie Ray shuts out Evanston, 11-0, with a 3-hitter, striking out 16 Bees, walking two.



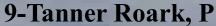
Long Island had four grand slam home runs this season. Evan Longoria (above) hit two while Lorenzo Cain (UR) and Willson Contreras (LR) hit one each








MORGANTOWN RAIDERS 2020 Opening Day Starting Lineup 1-Mookie Betts, CF 2-Trevor Story, SS 3-Eugenio Suarez, 3B 4-Josh Bell, 1B 5-Jeff McNeil, RF 6-Derek Dietrich, 2B 7-Harold Ramirez, LF 8-Jorge Alfaro, C





Gerry Hobbs

805 Lakeview Estates Morgantown, WV 26508 (304) 594-0369 Gerald.Hobbs@mail.wvu.edu


_																				
31 Players	Tm	Lg	AVG	G	AB	R	н	2B	3B	HR	тв	RBI	so	BB	ASB	SB	cs	SBP	GDP	
WICK, R.		. <u> </u>	.333	32	3	0	1	0	0	0	1	0	1	0	0	0	0	-	0	
STRATTON, C.	MR	TCBA	.300	20	10	0	3	0	0	0	3	1	1	0	0	0	0	-	0	Sm.
ALFARO, J.	MR	TCBA	.299	125	371	57	111	14	2	17	180	63	134	29	1	0	1	.0	6	100
GONZALEZ, M.	MR	TCBA	.293	127	386	45	113	11	0	15	169	64	94	15	0	0	0	-	7	1 in
McNEIL, J.	MR	TCBA	.289	113	446	71	129	29	2	22	228	71	61	23	6	3	3	50.0	6	
BELL, J.	MR	TCBA	.286	150	545	97	156	38	2	37	309	94	129	63	0	0	0	-	12	-
RAMIREZ, H.	MR	FARM	.283	104	332	39	94	14	2	12	148	46	78	14	4	2	2	50.0	5	(
JOYCE, M.	MR	TCBA	.276	98	210	22	58	5	0	6	81	28	41	33	0	0	0	-	7	
BETTS, M.	MR	TCBA	.276	153	613	110	169	32	4	24	281	65	115	89	27	17	10	63.0	10	Sucr
SMITH, W.	MR	FARM	.273	59	161	21	44	12	2	4	72	22	59	16	0	0	0	-	1	Suar
WAGUESPACK, J.			.269	17	26	4	7	2	0	0	9	1	7	3	0	0	0	-	0	
HOLT, B.	MR	TCBA	.268	112	220	35	59	10	3	3	84	20	41	28	2	1	1	50.0	2	
STORY, T.	MR	TCBA	.267	154	554	96	148	34	5	26	270	80	161	59	36	30	6	83.3	5	
SUAREZ, E.	MR	TCBA	.242	157	590	115	143	24	5	49	324	122	205	66	1	0	1	.0	15	
O'HEARN, R.	MR	TCBA	.229	75	105	16	24	5	0	6	47	15	33	11	0	0	0	-	1	
CASHNER, A.	MR	TCBA	.214	25	42	3	9	2	0	0	11	2	10	3	0	0	0	-	1	
LUCROY, J.	MR	TCBA	.208	40	72	7	15	1	0	1	19	7	12	11	0	0	0	-	3	
LUPLOW, J.	MR	TCBA	.207	107	246	41	51	15	0	17	117	40	74	34	3	3	0	100.0	5	
LORENZEN, M.	MR	TCBA	.200	66	10	2	2	0	0	1	5	1	5	0	0	0	0	-	1	
DUFFY, D.	MR	TCBA	.190	26	42	5	8	0	0	0	8	2	19	1	0	0	0	1.0	1	
DIETRICH, D.			.181	88	238	33	43	10	1	14	97	35	81	16	2	2	0	100.0	1	
KEMP, T.	MR	TCBA	.172	70	99	18	17	2	1	3	30	14	26	8	0	0	0	120	3	
MEANS, J.	MR	TCBA	.155	28	58	5	9	3	0	1	15	11	19	2	0	0	0	-	1	
ROARK, T.	MR	TCBA	.153	32	59	1	9	3	0	0	12	2	24	0	0	0	0	120	0	
WILLIAMS, T.	MR	TCBA	.121	21	33	2	4	0	0	0	4	2	15	0	0	0	0	-	1	
ANDERSON, C.	MR	TCBA	.119	26	42	5	5	0	0	0	5	6	24	5	0	0	0	-	0	
GREEN, C.	MR	TCBA	.000	55	5	1	0	0	0	0	0	0	1	0	0	0	0	-	0	
ROGERS, T.	MR	TCBA	.000	57	1	1	0	0	0	0	0	0	0	1	0	0	0		0	
MONTERO, R.	MR	TCBA	.000	28	1	0	0	0	0	0	0	0	1	0	0	0	0		0	
MARSHALL, E.	MR	TCBA	1	51	0	0	0	0	0	0	0	0	0	0	0	0	0	-	0	
PETIT, Y.	MR	TCBA	-	61	0	0	0	0	0	0	0	0	0	0	0	0	0	-	0	
Morgantown Raiders			.259	2277	5520	852	1431	266	29	258	2529	814	1471	530	82	58	24	70.7	94	~
																				· ·

|--|--|

31 Players	Tm	Lg	AVG	OBP	SLG	OPS	ISO	SECA	TA	RCON	RC	RC/G	PA	IBB	HBP	SH	SF
WICK, R.			.333	.333	.333	.667	.000	.000	.500	0	.3	4.5	3	0	0	0	0
STRATTON, C.	MR	TCBA	.300	.300	.300	.600	.000	.000	.429	4	.9	3.5	10	0	0	0	0
ALFARO, J.	MR	TCBA	.299	.357	.485	.842	.186	.261	.809	19.2	65.1	6.4	414	2	7	1	5
GONZALEZ, M.	MR	TCBA	.293	.320	.438	.758	.145	.184	.668	7.5	53.5	5.0	412	0	3	2	5
McNEIL, J.	MR	TCBA	.289	.348	.511	.859	.222	.274	.837	24.7	79.7	6.5	491	2	19	0	3
BELL, J.	MR	TCBA	.286	.361	.567	.928	.281	.396	.933	44.8	111.4	7.5	612	3	2	0	2
RAMIREZ, H.	MR	FARM	.283	.315	.446	.761	.163	.205	.678	5.6	45.3	5.0	349	1	2	0	1
JOYCE, M.	MR	TCBA	.276	.368	.386	.754	.110	.267	.717	6.9	31.1	5.1	247	1	0	0	4
BETTS, M.	MR	TCBA	.276	.367	.458	.826	.183	.339	.836	31.2	106.3	6.2	705	3	1	0	2
SMITH, W.	MR	FARM	.273	.362	.447	.809	.174	.273	.805	7.5	27.9	6.3	185	1	7	0	1
WAGUESPACK, J.			.269	.345	.346	.691	.077	.192	.632	.1	3.7	4.0	35	0	0	6	0
HOLT, B.	MR	TCBA	.268	.352	.382	.734	.114	.241	.695	4.1	31.4	5.1	250	1	1	0	1
STORY, T.	MR	TCBA	.267	.339	.487	.827	.220	.370	.868	31.2	97.2	6.3	619	3	3	0	3
SUAREZ, E.	MR	TCBA	.242	.333	.549	.882	.307	.417	.881	38.2	108.3	6.2	681	0	18	0	7
O'HEARN, R.	MR	TCBA	.229	.299	.448	.747	.219	.324	.707	1.8	14.6	4.8	117	0	0	0	1
CASHNER, A.	MR	TCBA	.214	.267	.262	.529	.048	.119	.412	-2.4	3.1	2.2	49	0	0	4	0
LUCROY, J.	MR	TCBA	.208	.310	.264	.573	.056	.208	.500	-2.4	6.1	2.7	84	0	0	0	1
LUPLOW, J.	MR	TCBA	.207	.306	.476	.782	.268	.419	.780	8.6	37.2	5.0	284	1	2	0	2
LORENZEN, M.	MR	TCBA	.200	.200	.500	.700	.300	.300	.556	1	.5	1.5	10	0	0	0	0
DUFFY, D.	MR	TCBA	.190	.209	.190	.400	.000	.024	.257	-4.5	1.7	1.2	46	0	0	3	0
DIETRICH, D.			.181	.297	.408	.705	.227	.303	.709	1.9	32.0	4.4	279	0	24	0	1
KEMP, T.	MR	TCBA	.172	.259	.303	.562	.131	.212	.494	-4.7	7.8	2.5	112	0	4	0	1
MEANS, J.	MR	TCBA	.155	.180	.259	.439	.103	.138	.340	-5.5	2.8	1.4	64	0	0	3	1
ROARK, T.	MR	TCBA	.153	.153	.203	.356	.051	.051	.240	-7.3	2.1	1.0	66	0	0	7	0
WILLIAMS, T.	MR	TCBA	.121	.121	.121	.242	.000	.000	.133	-5.4	.5	.4	37	0	0	3	0
ANDERSON, C.	MR	TCBA	.119	.208	.119	.327	.000	.119	.270	-5.3	1.8	1.1	53	0	0	5	1
GREEN, C.	MR	TCBA	.000	.000	.000	.000	.000	.000	.000	-1.3	.0	.0	6	0	0	1	0
ROGERS, T.	MR	TCBA	.000	.500	.000	.500	.000	1.000	1.000	.1	.3	3.5	3	0	0	1	0
MONTERO, R.	MR	TCBA	.000	.000	.000	.000	.000	.000	.000	3	.0	.0	1	0	0	0	0
MARSHALL, E.	MR	TCBA	21		120		2	2	127	.0	2	12	0	0	0	0	0
PETIT, Y.	MR	TCBA	<u> </u>	<u></u>	-	<u></u>	-	-	-	.0			0	0	0	0	0
Morgantown Raiders			.259	.332	.458	.790	.199	.301	.763	193.8	858.0	5.4	6224	18	93	36	42

U-TCBA20 - Morga	antown	Raiders	- Playe	er Pit	ching																X	^	
15 Pitchers	Tm	Lg	w	1	РСТ	sv	ERA	G	GS	CG	SHO	QS	IP	н	R	ER	HR	SO	BB				A'S
PETIT, Y.	MR	TCBA	13	2	.867	18	1.93	61	0	0	0	0	79.1	62			8	79	13				
WICK, R.			3	1	.750	2	3.50	32	0	0	0	0	36.0	25			7	40	23				
ROARK, T.	MR	TCBA	11	10	.524	0	3.68	32	31	4	2	16	186.0	178			25	178	57				
ROGERS, T.	MR	TCBA	8	4	.667	11	3.76	56	0	0	0	0	64.2	56			14	65	14				and the second
MARSHALL, E.	MR	TCBA	4	2	.667	4	3.97	51	0	0	0	0	56.2	46			13	38	21				10 200
LORENZEN, M.	MR	TCBA	5	3	.625	1	4.00	63	0	0	0	0	83.1	69	41	37	8	76	45				
MEANS, J.	MR	TCBA	13	7	.650	0	4.01	28	28	2	0	12	175.0	135	84	78	35	154	45				
STRATTON, C.	MR	TCBA	0	2	.000	1	4.10	20	1	0	0	0	41.2	47	23	19	3	43	20				a later and
MONTERO, R.	MR	TCBA	3	1	.750	0	4.11	28	0	0	0	0	30.2		17	14	3	35	11				TOUCH AND AND AND
GREEN, C.	MR	TCBA	2	3	.400	0	4.14	55	1	0	0	0	76.0	75	38	35	12	85	16				ALL LAND
ANDERSON, C.	MR	TCBA	9	8	.529	0	4.29	26	25	2	2	9	144.2	140	80	69	23	152	55				William and the
WILLIAMS, T.	MR	TCBA	5	4	.556	0	4.54	21	17	0	0	7	103.0	131	61	52	13	86	31				NO. DUILDIN
WAGUESPACK, J.			6	5	.545	0	5.18	17	14	0	0	6	88.2	94	54	51	19	70	30				A REAL PROPERTY AND A REAL
CASHNER, A.	MR	TCBA	5	7	.417	0	5.26	25	20	1	1	8	128.1	155	78	75	16	107	45				
DUFFY, D.	MR	TCBA	3	13	.188	0	5.75	26	25	0	0	6	139.1	162	101	89	26	129	43				
Morgantown Raiders			90	72	.556	37	4.26	541	162	9	5	64	1433.1	1399	767	678	225	1337	469				Petit /
15 Pitchers	Tm	Lg	SUP	/9	R/9	ERA	BF/9	BR/9	H/9		9 SC)/9 H			OBA	BF	BR	IBB	HB	WP	BK		Means
PETIT, Y.	MR	TCBA		.0	2.27	1.93	35.8	8.2	7.0	1.	.1 9	9.0	.91	22.1	.207	316	72	3	0	0	0		Witchins
WICK, R.				.0		3.50	39.0	11.8	6.3				1.75	3.8	.189	156	47	1	0	0	0		
ROARK, T.	MR	TCBA	4	.4	4.35	3.68	38.2	11.7	8.6					15.7	.247	789	242	0	7	0	0		
ROGERS, T.	MR	TCBA				3.76	37.2	10.2	7.8				1.95	4.9	.228	267	73	2	5	0	0		
MARSHALL, E.	MR	TCBA		.0		3.97	37.0	10.5	7.3				2.06	2.9	.218	233	66	1	0	0	0		
LORENZEN, M.	MR	TCBA				4.00	38.6	12.0	7.5			3.2	.86	4.1	.225	357	111	5	2	1	0		
MEANS, J.	MR	TCBA	5		4.32	4.01	36.3	9.6	6.9				1.80	8.3	.209	706	187	0	7	1	0		ST ME EN. M
STRATTON, C.	MR	TCBA			4.97	4.10	40.6	14.5	10.2			9.3	.65	1.5	.285	188	67	0	0	0	0		
MONTERO, R.	MR	TCBA			4.99	4.11	37.0	10.6	7.0			0.3	.88	1.1	.211	126	36	0	1	0	0		and the second
GREEN, C.	MR	TCBA				4.14	37.3	11.1	8.9				1.42	2.5	.254	315	94	0	3	1	0		
ANDERSON, C.	MR	TCBA				4.29	39.2	12.6	8.7				1.43	2.3	.251	630	203	1	9	0	1		
WILLIAMS, T.	MR	TCBA				4.54	41.4	14.2	11.4				1.14	-1.2	.301	474	163	0	1	1	0		New York and the
WAGUESPACK, J.		TODA				5.18	38.7	12.7	9.5				1.93	-7.3	.272	381	125	0	1	1	0		All and a second
		TCBA	4	.3	5.47	5.26	40.2	14.4	10.9					11.7	.302	573	205	1	6	4	0		
CASHNER, A.	MR				0.00	F 75	10.1	40.0															
DUFFY, D.		TCBA	4			5.75	40.4	13.5	10.5					20.3	.286	626	209		4				
	1000		4			5.75 4.26	40.4 38.5	13.5 11.9	<u>10.5</u> 8.8					28.8	.252	6137	1900	14	46	11	1	~	
DUFFY, D.	1000		4																46	11	1	~	
DUFFY, D. Morgantown Raiders	_ MR		4 3	.4	4.82	4.26	38.5	11.9	8.8	2.	.9 8	3.4		28.8	.252				46	11	1	~	V


May 10, 2019 Marwin Gonzalez crushes 3 home runs, knocking in 7 runs and scoring 4 times, with a single, as the Raiders defeat the Polos 11-9 in Horseshoe Bay



July 20, 2019 Josh Bell goes 4-for-4, all extra base hits (two doubles and two home runs, with a walk) but the Raiders drop a 7-6 decision in Hilton Head July 26, 2019 Mookie Betts hits for the cycle against Rochester with a perfect 4-for-4 day, drawing a walk, scoring 3 times and driving in a pair of runs. The Cheetahs still prevailed, 10-8.

July 30, 2019 Jeff McNeil cracks 4 doubles in Eastport, leading the Raiders to an 8-3 victory

July 30 was quite a day. Danny **Duffy struck out 14 Athletics in** his 7.2 innings of work, and was credited with the win.



Mirthmakers

MIMOSA MIRTHMAKERS 2020 Opening Day Starting Lineup 1-Shin-Soo Choo, RF 2-Kevin Newman, SS 3-Ryan Braun, CF 4-Nelson Cruz, LF 5-Eduardo Escobar, 3B 6-Garrett Cooper, 1B 7-Adam Frazier, 2B 8-Tucker Barnhart, C 9-Jacob deGrom, P

accel 1990142018

Larry Smith

110 S Clinton Ave Wenonah, NJ 08090 (856) 468-3480 larrysmith01@comcast.net

D-TCBA20 - Mimos	a Miri	hmakers	- Player	Batting													Γ		2	
34 Players	Tm	Lg	AVG	G	AB	R	н	2B	3B	HR	TB	RBI	SO	BB	ASB	SB	CS	SBP	GDP	
WIETERS, M.	MI	TCBA	.333	65	51	7	17	2	0	3	28	13	10	2	0	0	0	-	1	MARCH AND A
MORGAN, A.	MI	TCBA	.333	18	6	1	2	0	0	0	2	0	2	0	0	0	0	8	0	
FREESE, D.	MI	TCBA	.302	101	172	27	52	11	0	14	105	38	47	36	0	0	0	2 .	7	
CRUZ, N.	MI	TCBA	.301	133	468	86	141	37	0	39	295	92	129	58	0	0	0		12	DECINE -
MURPHY, D.	MI	TCBA	.288	117	312	35	90	14	0	17	155	47	52	24	1	1	0	100.0	10	
LOPES, T.	MI	TCBA	.286	19	42	8	12	2	0	1	17	2	12	3	4	3	1	75.0	0	
RAMOS, W.	МІ	TCBA	.285	100	326	31	93	9	0	11	135	52	56	25	0	0	0	-	13	
NEWMAN, K.	MI	TCBA	.282	133	517	79	146	15	6	19	230	63	86	27	11	8	3	72.7	7	the second states and the
COOPER, G.	MI	TCBA	.282	100	326	52	92	15	1	16	157	48	94	27	0	0	0	2	7	
BRAUN, R.	MI	TCBA	.280	126	425	72	119	34	3	21	222	68	81	19	10	9	1	90.0	18	
ESCOBAR, E.	MI	TCBA	.279	162	657	103	183	27	11	38	346	111	142	47	7	6	1	85.7	10	
FRAZIER, A.	MI	TCBA	.278	147	522	58	145	33	7	8	216	57	95	26	3	0	3	.0	9	ESCORAR A
ANDERSON, B.	MI	TCBA	.270	122	348	67	94	30	1	20	186	54	83	32	2	2	0	100.0	11	HAR HOLI ARION ANA CIAMONE BACKS
FREEMAN, M.	MI	TCBA	.267	49	90	13	24	3	0	0	27	5	32	8	0	0	0		3	
GALLO, J.	MI	TCBA	.260	108	281	65	73	20	0	28	177	78	124	50	4	4	0	100.0	1	
CHOO, S.	MI	TCBA	.251	122	458	78	115	27	0	14	184	45	122	40	16	9	7	56.3	6	<u> </u>
BARNHART, T.	MI	TCBA	.246	92	191	25	47	7	0	6	72	28	45	21	1	1	0	100.0	5	Statement of the local distance of the
deGROM, J.	MI	TCBA	.217	34	69	6	15	0	0	0	15	6	24	5	0	0	0	-	0	
ARCIA, O.	MI	TCBA	.215	110	158	26	34	3	1	5	54	17	41	26	4	3	1	75.0	4	
MIKOLAS, M.	МІ	TCBA	.185	30	54	3	10	1	0	0	11	2	13	0	0	0	0	*	1	
MALDONADO, M.	HO	TCBA	.157	23	51	4	8	2	0	1	13	3	21	5	0	0	0	5	2	
BAUER, T.	MI	TCBA	.143	32	56	4	8	0	0	0	8	2	29	3	0	0	0	8	0	and the second second
RYU, H.	MI	TCBA	.125	31	64	4	8	0	0	1	11	2	30	3	0	0	0	-	1	and the second sec
TEHERAN, J.	MI	TCBA	.125	17	32	3	4	1	0	0	5	0	12	0	0	0	0		0	
LYLES, J.	MI	TCBA	.118	21	34	1	4	0	0	0	4	0	18	0	0	0	0	*	0	A CONTRACTOR
STAMMEN, C.	MI	TCBA	.000	67	8	0	0	0	0	0	0	0	1	2	0	0	0	2	0	
HARPER, R.	MI	TCBA	.000	46	2	0	0	0	0	0	0	0	1	0	0	0	0	24	0	
YATES, K.	MI	TCBA	.000	54	2	0	0	0	0	0	0	0	1	0	0	0	0	3	0	
BAEZ, P.	MI	TCBA	.000	61	1	0	0	0	0	0	0	0	1	0	0	0	0	-	0	
OSUNA, R.	MI	TCBA	.000	66	1	0	0	0	0	0	0	0	0	0	0	0	0	*	0	T P
SANCHEZ, A.	HO	TCBA	.000	1	1	0	0	0	0	0	0	0	0	0	0	0	0	-	0	1 total
ELIAS, R.	MI	TCBA	1	12	0	0	0	0	0	0	0	0	0	0	0	0	0	8	0	
FLORO, D.	MI	TCBA	15	15	0	0	0	0	0	0	0	0	0	0	0	0	0	2	0	CRUZ
KOLAREK, A.	MI	TCBA		63	0	0	0	0	0	0	0	0	0	0	0	0	0		0	NELSON DE MINNESOTA TWINE
Mimosa Mirthmakers			.268	2397	5725	858	1536	293	30	262	2675	833	1404	489	63	46	17	73.0	128	HULLING CONTRACTOR

L

U-TCBA20 - Mimos	a Mirt	hmakers	- Player	Batting													
34 Players	Tm	Lg	AVG	OBP	SLG	OPS	ISO	SECA	ТА	RCON	RC	RC/G	PA	IBB	HBP	SH	SF
WIETERS, M.	MI	TCBA	.333	.358	.549	.908	.216	.255	.857	3.5	9.7	7.3	54	0	0	1	0
MORGAN, A.	MI	TCBA	.333	.333	.333	.667	.000	.000	.500	1	.7	4.5	6	0	0	0	0
FREESE, D.	MI	TCBA	.302	.431	.610	1.042	.308	.517	1.134	23.7	45.2	9.6	211	6	3	0	0
CRUZ, N.	MI	TCBA	.301	.378	.630	1.009	.329	.453	1.050	52.5	111.2	8.7	534	4	3	0	5
MURPHY, D.	MI	TCBA	.288	.339	.497	.836	.208	.288	.780	15.2	50.4	5.8	339	1	1	0	2
LOPES, T.	MI	TCBA	.286	.333	.405	.738	.119	.238	.742	.9	6.0	5.2	45	0	0	0	0
RAMOS, W.	MI	TCBA	.285	.336	.414	.750	.129	.206	.659	6.8	43.1	4.6	358	1	2	1	4
NEWMAN, K.	MI	TCBA	.282	.321	.445	.766	.162	.224	.706	11.6	73.8	5.2	552	1	4	1	3
COOPER, G.	MI	TCBA	.282	.343	.482	.824	.199	.282	.780	14.8	53.5	5.9	359	2	4	0	2
BRAUN, R.	MI	TCBA	.280	.327	.522	.849	.242	.306	.803	23.2	67.0	5.5	456	0	11	0	1
ESCOBAR, E.	MI	TCBA	.279	.326	.527	.853	.248	.327	.825	33.8	112.8	6.2	708	1	1	0	3
FRAZIER, A.	MI	TCBA	.278	.317	.414	.730	.136	.180	.635	3.5	66.6	4.6	557	0	5	1	3
ANDERSON, B.	MI	TCBA	.270	.347	.534	.881	.264	.362	.868	23.8	63.5	6.4	395	0	10	2	2
FREEMAN, M.	MI	TCBA	.267	.359	.300	.659	.033	.122	.580	1	10.0	3.9	103	0	5	0	0
GALLO, J.	MI	TCBA	.260	.370	.630	1.000	.370	.562	1.105	32.4	70.5	9.1	332	3	0	0	1
CHOO, S.	MI	TCBA	.251	.325	.402	.727	.151	.242	.685	4.8	60.7	4.6	511	0	11	0	1
BARNHART, T.	MI	TCBA	.246	.316	.377	.693	.131	.246	.631	.9	23.2	4.1	215	1	0	0	3
deGROM, J.	MI	TCBA	.217	.270	.217	.488	.000	.072	.370	-5.0	5.1	2.2	84	0	0	9	0
ARCIA, O.	MI	TCBA	.215	.326	.342	.668	.127	.304	.643	2	18.3	3.8	184	4	0	0	0
MIKOLAS, M.	MI	TCBA	.185	.185	.204	.389	.019	.019	.244	-6.1	2.0	1.1	58	0	0	4	0
MALDONADO, M.	HO	TCBA	.157	.232	.255	.487	.098	.196	.400	-3.8	2.8	1.7	56	0	0	0	0
BAUER, T.	MI	TCBA	.143	.186	.143	.329	.000	.054	.229	-7.3	1.8	1.0	62	0	0	3	0
RYU, H.	MI	TCBA	.125	.164	.172	.336	.047	.094	.246	-8.4	2.1	.9	74	0	0	7	0
TEHERAN, J.	MI	TCBA	.125	.125	.156	.281	.031	.031	.179	-4.8	.9	.7	41	0	0	9	0
LYLES, J.	MI	TCBA	.118	.167	.118	.284	.000	.000	.200	-5.0	.8	.7	37	0	2	1	0
STAMMEN, C.	MI	TCBA	.000	.200	.000	.200	.000	.250	.250	-1.3	.1	.4	10	0	0	0	0
HARPER, R.	MI	TCBA	.000	.000	.000	.000	.000	.000	.000	5	.0	.0	2	0	0	0	0
YATES, K.	MI	TCBA	.000	.000	.000	.000	.000	.000	.000	5	.0	.0	2	0	0	0	0
BAEZ, P.	MI	TCBA	.000	.000	.000	.000	.000	.000	.000	3	.0	.0	1	0	0	0	0
OSUNA, R.	MI	TCBA	.000	.000	.000	.000	.000	.000	.000	3	.0	.0	1	0	0	0	0
SANCHEZ, A.	HO	TCBA	.000	.000	.000	.000	.000	.000	.000	3	.0	.0	1	0	0	0	0
ELIAS, R.	MI	TCBA	140	1.4			14	12	-	.0			0	0	0	0	0
FLORO, D.	MI	TCBA	(E)	(e)	(e)	- E	14	1		.0	-	-	0	0	0	0	0
KOLAREK, A.	MI	TCBA			-			-	-	.0	-	-	0	0	0	0	0
Mimosa Mirthmakers			.268	.331	.467	.798	.199	.289	.755	207.4	879.0	5.4	6348	24	62	39	30

😭 U-TCBA20 - Mimos	a Mirt	thmakers	- Playe	er Pit	tching																٤	
17 Pitchers	Tm	Lg	w	L	PCT	sv	ERA	G	GS	CG	SHO	QS	IP	Н	R	ER	HR	SO	BB			teres,
MORGAN, A.	MI	TCBA	1	1	.500	1	1.47	18	0	0	0	0	30.2	28	5	5	3	40	5			
YATES, K.	MI	TCBA	6	3	.667	27	1.61	54	0	0	0	0	61.2	29	12	11	4	54	21			
deGROM, J.	MI	TCBA	14	9	.609	0	2.91	33	33	6	1	22	232.0	164	87	75	30	269	56		1	
STAMMEN, C.	MI	TCBA	8	3	.727	1	3.19	67	0	0	0	0	93.0	80	42	33	8	87	18			
KOLAREK, A.	MI	TCBA	1	2	.333	1	3.43	63	0	0	0	0	63.0	48	25	24	14	48	18		1	pero in
RYU, H.	MI	TCBA	8	13	.381	0	3.76	31	31	1	0	18	201.0	176	101	84	23	181	34			48
TEHERAN, J.	MI	TCBA	9	3	.750	0	3.88	17	17	0	0	9	109.0	89	54	47	11	101	56			
HARPER, R.	MI	TCBA	3	1	.750	0	3.92	46	0	0	0	0	59.2	54	26	26	10	55	19			
MIKOLAS, M.	MI	TCBA	6	12	.333	0	4.17	30	29	1	0	13	166.0	184	90	77	20	141	40			
ELIAS, R.	MI	TCBA	1	0	1.000	0	5.29	12	0	0	0	0	17.0	14	12	10	6	13	7			
SANCHEZ, A.	HO	TCBA	0	0	-	0	5.40	1	1	0	0	0	3.1	2	4	2	0	2	6			
BAEZ, P.	MI	TCBA	4	5	.444	2	5.48	61	0	0	0	0	70.2	70	46	43	16	61	29			
BAUER, T.	MI	TCBA	10	10	.500	0	5.69	31	31	1	1	7	163.0	190	110	103	30	175	67			
OSUNA, R.	MI	TCBA	3	6	.333	2	6.40	66	0	0	0	0	64.2	62	52	46	13	60	25			
LYLES, J.	MI	TCBA	7	8	.467	0	6.91	21	20	1	1	7	100.1	116	86	77	16	104	48			
FLORO, D.	MI	TCBA	4	1	.800	0	7.06	15	0	0	0	0	21.2	32	17	17	5	24	7			
FREEMAN, M.	MI	TCBA	0	0	-	0	45.00	1	0	0	0	0	1.0	4	5	5	1	1	2			
Mimosa Mirthmakers	-		85	77	.525	34	4.23	567	162	10	3	76 1	457.2	1342	774	685	210	1416	458			GIGH THELE
																					. 1	
17 Pitchers	Tm	Lg	SUP	/9	R/9	ERA	BF/9	BR/9	H/9		9 <u>SO/</u>	9 <u>HR</u>	<u>/9</u> E	RPT	OBA	BF	BR	IBB	HB	WP	BK	
MORGAN, A.	MI	TCBA		.0	1.47	1.47	36.1	10.0	8.2					10.2	.243	123	34	0	1	0	0	
YATES, K.	MI	TCBA		.0	1.75	1.61	34.3	7.2	4.2						.137	235	49	4	3	0	0	
deGROM, J.	MI	TCBA	4	.4	3.38	2.91	35.4	8.8	6.4	2.	1 10.		C 17	39.8	.196	912	228	1	9	0	0	
STAMMEN, C.	MI	TCBA		.0	4.06	3.19	36.6	9.4	7.7	1.				13.0	.224	378	97	2	1	0	0	
KOLAREK, A.	MI	TCBA		.0	3.57	3.43	36.4	10.1	6.9					7.2	.209	255	71	1	6	0	0	
RYU, H.	MI	TCBA		.5	4.52	3.76	36.9	9.7	7.9					15.5	.229	825	217	3	10	0	0	SANDIERO L
TEHERAN, J.	MI	TCBA		.6	4.46	3.88	38.2	12.2	7.3	4.			91	7.0	.223	463	148	0	3	0	1	a multiple
HARPER, R.	MI	TCBA		.0	3.92	3.92	37.1	10.9	8.1	2.1				3.5	.239	246	72	1	0	3	0	
MIKOLAS, M.	MI	TCBA		.0	4.88	4.17	38.8	12.3	10.0	2.0				5.2	.278	716	227	3	6	2	0	
	R A I	TCBA		.0	6.35	5.29	38.1	11.1	7.4	3.1	76.	9 3.		-1.6	.215	72	21	0	0	0	0	
ELIAS, R.	MI																					
SANCHEZ, A.	НО	TCBA	13	.5	10.80	5.40	48.6	21.6	5.4				00		.167	18	8	0	0	0	0	E A A E A
SANCHEZ, A. BAEZ, P.	HO MI	TCBA TCBA	13	.5 .0	10.80 5.86	5.40 5.48	48.6 39.7	21.6 12.7	8.9	3.:	37.	8 2.	04	-8.0	.252	312	100	0 3	4	0 0	0 0	DI
SANCHEZ, A. BAEZ, P. BAUER, T.	HO MI MI	TCBA TCBA TCBA	13	.5 .0 .2	10.80 5.86 6.07	5.40 5.48 5.69	48.6 39.7 40.5	21.6 12.7 14.4	8.9 10.5	3.: 3.(37. 69.	8 2. 7 1.	04 66 -	-8.0 22.3	.252 .292	312 734	100 261	0 3 1	4 5	0 0 3	0 0 0	
SANCHEZ, A. BAEZ, P. BAUER, T. OSUNA, R.	HO MI MI MI	TCBA TCBA TCBA TCBA	13 6	.5 .0 .2 .0	10.80 5.86 6.07 7.24	5.40 5.48 5.69 6.40	48.6 39.7 40.5 39.0	21.6 12.7 14.4 12.0	8.9 10.5 8.6	3.: 3.0 3.1	37. 69. 18.	8 2.0 7 1.0 4 1.0	04 66 - 81 -	-8.0 22.3 14.0	.252 .292 .250	312 734 280	100 261 86	0 3 1 3	4 5 2	0 0 3 0	0 0 0 0	Service of the servic
SANCHEZ, A. BAEZ, P. BAUER, T. OSUNA, R. LYLES, J.	HO MI MI MI	TCBA TCBA TCBA TCBA TCBA	13 6 6	.5 .0 .2 .0 .6	10.80 5.86 6.07 7.24 7.71	5.40 5.48 5.69 6.40 6.91	48.6 39.7 40.5 39.0 42.0	21.6 12.7 14.4 12.0 15.4	8.9 10.5 8.6 10.4	3.: 3.0 3.1 4.:	3 7. 6 9. 1 8. 3 9.	8 2.0 7 1.0 4 1.0 3 1.4	04 66 - 81 - 44 -	-8.0 22.3 14.0 27.3	.252 .292 .250 .287	312 734 280 468	100 261 86 172	0 3 1 3 0	4 5	0 0 3 0 1	0 0 0 0	
SANCHEZ, A. BAEZ, P. BAUER, T. OSUNA, R. LYLES, J. FLORO, D.	HO MI MI MI MI	TCBA TCBA TCBA TCBA TCBA TCBA	13 6 6	5 0 2 0 6 0	10.80 5.86 6.07 7.24 7.71 7.06	5.40 5.48 5.69 6.40 6.91 7.06	48.6 39.7 40.5 39.0 42.0 41.5	21.6 12.7 14.4 12.0 15.4 16.2	8.9 10.5 8.6 10.4 13.3	3.: 3.0 3.1 4.: 2.9	3 7. 6 9. 1 8. 3 9. 9 10.	8 2.0 7 1.0 4 1.0 3 1.0 0 2.0	04 66 - 81 - 44 - 08	-8.0 22.3 14.0 27.3 -6.3	.252 .292 .250 .287 .344	312 734 280 468 100	100 261 86 172 39	0 3 1 3 0 0	4 5 2	0 0 3 0 1 0	0 0 0 0 0	
SANCHEZ, A. BAEZ, P. BAUER, T. OSUNA, R. LYLES, J.	HO MI MI MI	TCBA TCBA TCBA TCBA TCBA	13 6 6	.5 .0 .2 .0 .6	10.80 5.86 6.07 7.24 7.71	5.40 5.48 5.69 6.40 6.91	48.6 39.7 40.5 39.0 42.0	21.6 12.7 14.4 12.0 15.4	8.9 10.5 8.6 10.4	3.: 3.0 3.1 4.:	3 7. 6 9. 1 8. 3 9. 9 10. 0 9.	8 2.0 7 1.0 4 1.3 3 1.0 0 2.0 0 9.0	04 66 - 81 - 44 - 08 00	-8.0 22.3 14.0 27.3	.252 .292 .250 .287	312 734 280 468	100 261 86 172	0 3 1 3 0 0 0 22	4 5 2	0 0 3 0 1 0 0 0	0 0 0 0 0 0	



Cruz each hit three (3) home runs in an impressive power display that won the game 17-7. In all, the team hit 10 home runs that afternoon.


Jacob deGrom threw a 1-hit shutout against Eastport on August 25th, striking out 13 Athletics. He fanned 15 Polos on August 31 and whiffed 16 in South Starrucca on August 19

Garrett Cooper was the only Mirthmaker to hit a Grand Slam on the road. He also hit one at home, as did Joey Gallo, Daniel Murphy, Ryan Braun, Kevin Newman and David Freese.



EVANSTON BEES 2020 Opening Day Starting Lineup 1-Marcus Semien, SS 2-Austin Meadows, CF 3-Jose Martinez, LF 4-Tommy Edman, 3B 5-Max Kepler, RF 6-Joey Votto, 1B 7-Yolmer Sanchez, 2B 8-Danny Jansen, C 9-Jeff Samardzija, P





PU-TCBA20 - Eva	nston	Bees - Pla	ayer Batt	ting																			1			
34 Players	Tm	Lg	AVG	G	AB	R	н	2B	3B	HR	тв	RBI	SO	BB	ASB	SB	cs	SBP	GDP	11.0						Ø2
RAMOS, E.	EB	TCBA	1.000		1				- 0	<u> </u>	1				<u>A3D</u>	0			001				-	*1		
MILONE, T.	EB	TCBA	.412	37	17	2	ż	3	0	0	10	1	2	0	ő	0	0	1.0	1	-	and the second s	-	12		-	-
WILSON, J.	EB	TCBA	.333	36	3	0	- i	0	0	0	1	0	1	0	ő	0	ő		0	4		199		Arrest		
EDMAN, T.	EB	TCBA	.324	124	343	54	111	14	7	10	169	53	69	17	21	20	1	95.2	4	/		21		Town of		
MURPHY, J.	EB	TCBA	.295	13	44	8	13	1	0	7	35	8	21	2	0	0	0	- U.L.	0	07	1	- 98	21-20	and	10	
SEMIEN, M.	EB	TCBA	.292	162	653	119	191	45	10	36	364	102	118	84	29	16	13	55.2	7	55				-	7	
VOTTO, J.	EB	TCBA	.288	148	504	67	145	35	0	20	240	63	123	75	0	0	0	1700000	7		N			1 20		
MEADOWS, A.	EB	TCBA	.278	147	503	94	140	18	5	34	270	90	103	56	23	15	8	65.2	9		(Partie	10	1		and a	
LAMET, D.	EB	TCBA	.269	13	26	2	7	0	0	0	7	1	8	0	0	0	0		0	12				-		
MARTINEZ, J.	EB	TCBA	.265	125	317	33	84	13	4	8	129	42	62	40	0	0	0	1.1	5			6		100		
LECLERC, J.	EB	TCBA	.250	53	4	1	1	0	0	0	1	0	2	1	0	0	0		0		2		E	- 4		
HAMPSON, G.	EB	TCBA	.242	123	293	45	71	7	7	6	110	33	84	31	29	25	4	86.2	4			1 m		- 1		
CHAVIS, M.	EB	TCBA	.242	104	194	26	47	5	0	9	79	28	74	17	1	0	1	.0	4	E.	MIEN		E			
ZOBRIST, B.	EB	TCBA	.241	88	174	18	42	6	0	2	54	23	32	28	0	0	0	(21)	5		SH	1-3	E	100		
KEPLER, M.	EB	TCBA	.241	123	428	67	103	25	0	27	209	61	85	72	2	1	1	50.0	4		~U)		1	No.		
LeBLANC, W.	EB	TCBA	.220	24	41	8	9	1	0	0	10	2	12	8	0	0	0	-	0	18		3	6	-		
RODRIGUEZ, R.	EB	TCBA	.219	106	269	39	59	13	2	19	133	42	89	15	2	2	0	100.0	3	A	1.00	N A	No.	No.		
PHEGLEY, J.	EB	TCBA	.218	102	266	35	58	16	1	9	103	31	59	15	0	0	0	1.00	7	3	AR		A-	1	SUN.	
FRANCO, M.	EB	TCBA	.218	124	386	40	84	22	2	11	143	57	70	30	0	0	0		23	16	26		Dx.	10		
SANCHEZ, Y.	EB	TCBA	.218	130	285	27	62	11	2	1	80	25	80	26	5	3	2	60.0	3	And the second second	-				Kingel I	
ENGEL, A.	EB	TCBA	.213	130	225	37	48	9	4	4	77	20	89	13	9	5	4	55.6	2		4	17	2	100	TEPPS	
HEANEY, A.	EB	TCBA	.206	19	34	3	7	1	0	0	8	2	10	0	0	0	0		0			1	and a	100	6	
JANSEN, D.	EB	TCBA	.194	113	258	22	50	7	0	8	81	33	65	12	1	1	0	100.0	9		200	5	28		1	
EOVALDI, N.	EB	TCBA	.174	14	23	2	4	0	0	0	4	0	6	5	0	0	0	- 27	0		10	N.	SI.	-1-1		
WILKERSON, S.	EB	TCBA	.148	56	122	12	18	4	1	2	30	11	42	9	0	0	0	1.00	4			and the	Lala	2	5	
SCHERZER, M.	EB	TCBA	.147	28	68	5	10	0	0	0	10	5	32	0	0	0	0	191	0			T-H		4	\simeq	14
STEPHENSON, R.	EB	TCBA	.143	53	7	0	1	0	0	0	1	0	4	0	0	0	0	120	1		1	1/19-	1		1	
SAMARDZIJA, J.	EB	TCBA	.106	31	66	2	7	0	0	0	7	0	29	0	0	0	0		0		Sel.		The	Rel La	4	10
STRIPLING, R.	EB	TCBA	.071	46	14	2	1	0	0	0	1	1	5	1	0	0	0	17.	0		-	14	R	Cur l		
YOUNG, A.	EB	TCBA	.065	14	31	1	2	0	0	0	2	0	13	0	0	0	0	8 .	0		1			Non M	8	
FREELAND, K.	EB	TCBA	.000	9	8	0	0	0	0	0	0	0	1	1	0	0	0	1	0		1	2	6	1000	M in	
DIAZ, E.	EB	TCBA	.000	37	5	0	0	0	0	0	0	0	2	0	0	0	0	1	0		100	-				
RYAN, K.	EB	TCBA	.000	58	5	0	0	0	0	0	0	0	2	0	0	0	0	170	0			1000				
GINKEL, K.	EB	TCBA		26	0	0	0	0		0	0	0	0	0	0			-	0		3.00	Variation of	V	1	REDE	
Evanston Bees			.246	2423	5617	771	1384	256	45	213	2369	734	1394	558	122	88	34	72.1	102	~		EY	10.1		2	

😭 U-TCBA20 - Eva	nston	Bees - Pl	layer Batt	ing													
34 Players	Tm	Lg	AVG	OBP	SLG	OPS	ISO	SECA	TA	RCON	RC	RC/G	PA	IBB	HBP	SH	SF
RAMOS, E.	EB	TCBA	1.000	1.000	1.000	2.000	.000	.000		.5	1.0		1	0	0	0	0
MILONE, T.	EB	TCBA	.412	.412	.588	1.000	.176	.176	.909	1.7	3.5	6.2	21	0	0	4	0
WILSON, J.	EB	TCBA	.333	.333	.333	.667	.000	.000	.500	0	.3	4.5	3	0	0	0	0
EDMAN, T.	EB	TCBA	.324	.354	.493	.846	.169	.274	.869	22.1	62.6	7.1	362	2	0	0	2
MURPHY, J.	EB	TCBA	.295	.326	.795	1.122	.500	.545	1.194	5.8	11.6	10.1	46	0	0	0	0
SEMIEN, M.	EB	TCBA	.292	.372	.557	.929	.265	.398	.963	51.8	135.6	7.6	740	8	0	0	3
VOTTO, J.	EB	TCBA	.288	.382	.476	.858	.188	.337	.872	33.7	97.1	7.1	586	0	4	0	3
MEADOWS, A.	EB	TCBA	.278	.354	.537	.891	.258	.384	.911	34.4	95.3	6.7	567	6	5	0	3
LAMET, D.	EB	TCBA	.269	.269	.269	.538	.000	.000	.368	-1.5	2.1	2.5	30	0	0	4	0
MARTINEZ, J.	EB	TCBA	.265	.343	.407	.750	.142	.268	.710	7.8	46.6	5.2	362	0	0	0	4
LECLERC, J.	EB	TCBA	.250	.400	.250	.650	.000	.250	.667	.0	.5	4.5	5	0	0	0	0
HAMPSON, G.	EB	TCBA	.242	.313	.375	.688	.133	.311	.722	4.4	38.1	4.4	326	0	0	0	2
CHAVIS, M.	EB	TCBA	.242	.305	.407	.712	.165	.247	.638	.4	23.7	4.2	214	1	1	1	1
ZOBRIST, B.	EB	TCBA	.241	.345	.310	.655	.069	.230	.599	5	19.8	3.8	205	1	0	1	1
KEPLER, M.	EB	TCBA	.241	.359	.488	.848	.248	.416	.882	26.4	80.2	6.5	513	10	9	0	3
LeBLANC, W.	EB	TCBA	.220	.347	.244	.591	.024	.220	.563	9	4.6	3.4	54	0	0	5	0
RODRIGUEZ, R.	EB	TCBA	.219	.258	.494	.752	.275	.338	.704	3.6	34.4	4.3	287	2	0	0	3
PHEGLEY, J.	EB	TCBA	.218	.270	.387	.657	.169	.226	.572	-4.3	26.9	3.3	289	1	5	0	3
FRANCO, M.	EB	TCBA	.218	.273	.370	.643	.153	.231	.532	-8.0	33.1	2.7	420	0	0	1	2
SANCHEZ, Y.	EB	TCBA	.218	.283	.281	.564	.063	.158	.482	-12.8	24.0	2.8	316	1	1	2	2
ENGEL, A.	EB	TCBA	.213	.283	.342	.626	.129	.191	.568	-6.8	22.2	3.2	250	0	9	3	0
HEANEY, A.	EB	TCBA	.206	.200	.235	.435	.029	.029	.296	-3.2	1.9	1.6	40	0	0	5	1
JANSEN, D.	EB	TCBA	.194	.234	.314	.548	.120	.171	.442	-14.2	17.3	2.1	274	0	2	0	1
EOVALDI, N.	EB	TCBA	.174	.321	.174	.495	.000	.217	.474	-1.3	1.9	2.4	30	0	0	2	0
WILKERSON, S.	EB	TCBA	.148	.209	.246	.455	.098	.172	.370	-10.6	6.0	1.5	134	0	1	0	2
SCHERZER, M.	EB	TCBA	.147	.147	.147	.294	.000	.000	.172	-9.9	1.8	.7	74	0	0	6	0
STEPHENSON, R.	EB	TCBA	.143	.143	.143	.286	.000	.000	.143	-1.0	.0	.0	8	0	0	1	0
SAMARDZIJA, J.	EB	TCBA	.106	.106	.106	.212	.000	.000	.119	-11.5	1.1	.4	74	0	0	8	0
STRIPLING, R.	EB	TCBA	.071	.133	.071	.205	.000	.071	.154	-2.5	.2	.4	16	0	0	1	0
YOUNG, A.	EB	TCBA	.065	.065	.065	.129	.000	.000	.069	-6.3	.3	.2	37	0	0	6	0
FREELAND, K.	EB	TCBA	.000	.111	.000	.111	.000	.125	.125	-1.7	.2	.4	14	0	0	5	0
DIAZ, E.	EB	TCBA	.000	.000	.000	.000	.000	.000	.000	-1.3	.0	.0	5	0	0	0	0
RYAN, K.	EB	TCBA	.000	.000	.000	.000	.000	.000	.000	-1.3	.0	.0	5	0	0	0	0
GINKEL, K.	EB	TCBA	-	-	-	-	-	-		.0	-	-	0	0	0	0	0
Evanston Bees			.246	.317	.422	.738	.175	.284	.699	93.2	762.7	4.6	6308	32	37	55	36

😭 U-TCBA20 - Eva	nston	Bees - P	layer P	itchi	ng																S
17 Pitchers	Tm	Lg	w	L	РСТ	SV	ERA	G	GS	CG	SHO	QS		IP	H R	ER	HR	SO	BB		
GINKEL, K.	EB	TCBA	3	2	.600	11	2.54	26	0	0	0	0	28	.1 1	4 9	8	5	29	12		
RAMOS, E.	EB	TCBA	1	1	.500	0	2.70	7	0	0	0	0	13	.1 1	2 4		2	13	5		
SCHERZER, M.	EB	TCBA	13	7	.650	0	2.96	28	28	5	2	18	201	.0 14	0 77	66	27	253	51		
STRIPLING, R.	EB	TCBA	6	5	.545	10	3.23	46	7	1	0	4	94	.2 7	4 38	34	19	92	21		
SAMARDZIJA, J.	EB	TCBA	13	12	.520	0	3.35	31	30	3	2	16	201	.2 16	6 86	75	32	135	53		
LECLERC, J.	EB	TCBA	4	1	.800	0	3.36	53	1	0	0	1	77	.2 7	0 38	29	11	103	35		
RYAN, K.	EB	TCBA	4	2	.667	2	3.50	58	0	0	0	0	64	.1 5	1 26	25	8	57	23		
YOUNG, A.	EB	TCBA	7	6	.538	0	4.07	14	14	1	1	8	97	.1 8	4 44	44	15	90	26		
EOVALDI, N.	EB	TCBA	3	5	.375	0	4.24	14	14	1	1	7	80	.2 6	9 47	38	10	76	44		
HEANEY, A.	EB	TCBA	4	6	.400	0	4.47	19	17	1	1	9	112	.2 9	9 61	56	20	143	33		
FREELAND, K.	EB	TCBA	2	4	.333	0	4.57	9	7	0	0	4	45	.1 5	3 23	23	5	47	21		
WILSON, J.	EB	TCBA	2	4	.333	4	4.66	36	0	0	0	0	46	.1 3	9 26	24	13	45	17		
LeBLANC, W.	EB	TCBA	10	8	.556	0	4.75	24	23	2	1	13	132	.2 15	7 81	70	26	107	35		
MILONE, T.	EB	TCBA	5	5	.500	1	4.80	37	8	0	0	3	84	.1 9	4 49	45	17	76	26		
DIAZ, E.	EB	TCBA	1	1	.500	2	4.94	37	0	0	0	0	47	.1 5	6 32	26	8	61	22		
STEPHENSON, R.	EB	TCBA	1	4	.200	1	5.32	53	0	0	0	0	67	.2 6	7 44	40	10	89	21		
LAMET, D.	EB	TCBA	3	7	.300	0	5.54	13	13	2	1	4	78	.0 8	9 51	48	17	93	36		
Evanston Bees	-		82	80	.506	31	4.00	505	162	16	9	87	1473	.1 133	4 736	655	245	1509	481		
17 Pitchers	Tm	Lg	SUP	/9	R/9	ERA	BF/9	BR/9	H/9	BB/9	SO		HR/9	ERPT	OBA	BF	BR	IBB	HB	WP	BK
GINKEL, K.	EB	TCBA		.0	2.86	2.54	34.9	7.9	4.4	3.5	9	.2	1.59	6.0	.144	110	25	1	0	1	0
RAMOS, E.	EB	TCBA		.0	2.70	2.70	37.8	11.5	8.1	3.4	8	.8	1.35	2.6	.235	56	17	0	0	0	0
SCHERZER, M.	EB	TCBA	4	.3	3.45	2.96	35.7	8.8	6.3	2.2	11	.3	1.21	33.5	.190	798	196	1	6	0	0
STRIPLING, R.	EB	TCBA	1	.1	3.61	3.23	36.2	9.2	7.0	1.8	8	.7	1.81	12.9	.210	381	97	2	4	2	0
SAMARDZIJA, J.	EB	TCBA	4	.9	3.84	3.35	36.4	10.1	7.4	2.3	6	.0	1.43	24.8	.222	816	226	1	8	2	0
LECLERC, J.	EB	TCBA		.6	4.40	3.36	38.6	12.1	8.1	3.6	11	.9	1.27	9.4	.237	333	104	4	3	1	0
RYAN, K.	EB	TCBA		.0	3.64	3.50	37.1	10.8	7.1	2.9	8	.0	1.12	6.8	.217	265	77	2	5	2	0
YOUNG, A.	EB	TCBA	4	.4	4.07	4.07	36.9	10.5	7.8	2.4	8	.3	1.39	4.2	.230	399	114	0	4	2	0
EOVALDI, N.	EB	TCBA	4	.2	5.24	4.24	39.0	13.1	7.7	4.9	8	.5	1.12	1.9	.232	350	117	0	4	1	0
HEANEY, A.	EB	TCBA	4	.7	4.87	4.47	37.2	10.6	7.9	2.6	11	.4	1.60	2	.232	466	133	0	1	1	0
FREELAND, K.	EB	TCBA	2	.6	4.57	4.57	40.9	14.9	10.5	4.0	9	.3	.99	6	.293	206	75	1	2	0	0
WILSON, J.	EB	TCBA		.0	5.05	4.66	38.3	11.3	7.6	3.3	8	.7	2.53	-1.1	.220	197	58	0	2	1	0
LeBLANC, W.	EB	TCBA	6	.9	5.49	4.75	39.6	13.2	10.7	2.3	7	.3	1.76	-4.3	.291	584	195	1	4	0	0
MILONE, T.	EB	TCBA	2	.6	5.23	4.80	39.5	13.3	10.0	2.8	8	.1	1.81	-3.3	.279	370	125	0	5	0	0
DIAZ, E.	EB	TCBA		.0	6.08	4.94	43.2	15.6	10.6	4.2	11	.6	1.52	-2.6	.284	227	82	0	4	2	0
STEPHENSON, R.	EB	TCBA		.0	5.85	5.32	38.2	11.4	8.9	2.5	11	.8	1.33	-6.5	.255	287	86	2	0	2	0
LAMET, D.	EB	TCBA	5	.9	5.88	5.54	41.2	14.9	10.3	4.0	10		1.96	-9.4	.285	357	129	1	5	1	0
Evanston Bees			3	.4	4.50	4.00	37.9	11.3	8.1	2.8	9	.2	1.50	74.2	.238	6202	1856	16	57	18	0

(Depart

NIS

(inter

E




August 14, 2019 Max Scherzer fans 15 Athletics, walking none, in a 6-4 win over Eastport. August 26, 2019 Austin Meadows hits three (3) home runs to knock in all five of the Bee runs in a 5-1 win over Long Island.



Five Bees hit grand slams this season Maikel Franco, Michael Chavis , Ben Zobrist, Yolmer Sanchez (PH) and Max Kepler







BRADENTON BUCKEYES 2020 Opening Day Starting Lineup 1-Jonathan Villar, SS 2-Cesar Hernandez, 2B 3-Harold Castro, 3B 4-Mike Yastrzemski, LF 5-Nomar Mazara, CF 6-Teoscar Hernandez, RF 7-Jesus Aguilar, 1B 8-Victor Caratini, C



Bob Wood

17730 Burnham Avenue Lansing, IL 60438 (708) 895-0967 rlwood14@yahoo.com

35 Players	Tm	Lg	AVG	G	AB	R	Н	2B	3B	HR	TB	RBI	SO	BB	ASB	SB	CS	SBP	GDP	
FULMER, C.	BR	TCBA	.500	10	2	0	1	0	0	0	1	2	1	0	0	0	0	-	0	1 1 1 1 1 1 1 1 1 1 1 1 1 1 1 1 1 1 1
MARTIN, C.	BR	TCBA	.333	51	3	0	1	0	0	0	1	0	1	0	0	0	0		0	法名
YASTRZEMSKI, M.	BR	TCBA	.324	107	376	60	122	26	3	20	214	71	105	34	3	2	1	66.7	4	
KINER-FALEFA, I.	BR	TCBA	.310	88	226	20	70	19	0	2	95	20	53	9	5	4	1	80.0	6	1.1
DUVALL, A.	BR	TCBA	.304	60	135	25	41	7	1	8	74	17	40	7	0	0	0		0	
HERNANDEZ, C.	BR	TCBA	.297	147	535	68	159	22	3	13	226	55	109	23	35	20	15	57.1	4	
CASTRO, H.	BR	TCBA	.294	103	333	47	98	12	1	8	136	37	80	11	10	7	3	70.0	0	2 A 117
BEATY, M.	BR	TCBA	.269	76	193	25	52	17	1	11	104	42	33	16	7	7	0	100.0	3	A ANT.
VILLAR, J.	BR	TCBA	.266	121	327	55	87	17	2	13	147	41	91	29	44	39	5	88.6	1	
DIFO, W.	BR	TCBA	.265	50	68	13	18	2	0	0	20	5	15	5	4	1	3	25.0	1	
MAZARA, N.	BR	TCBA	.257	115	378	60	97	19	1	25	193	61	94	28	6	4	2	66.7	3	
TREVINO, J.	BR	TCBA	.256	61	90	8	23	4	1	1	32	20	18	3	0	0	0	1.01	1	1 Ser
HOLDER, J.	BR	TCBA	.250	42	16	1	4	1	0	1	8	2	3	1	0	0	0		0	
CARATINI, V.	BR	TCBA	.245	107	245	32	60	7	0	11	100	35	60	31	2	2	0	100.0	5	
FARMER, K.	BR	TCBA	.242	74	157	13	38	7	0	6	63	23	57	8	9	9	0	100.0	2	and the second
SEAGER, K.	BR	TCBA	.240	128	404	59	97	29	1	18	182	57	93	40	4	3	1	75.0	3	
LOWE, N.	BR	TCBA	.233	56	120	13	28	5	0	5	48	14	40	13	0	0	0		2	
GIOLITO, L.	BR	TCBA	.232	30	56	6	13	0	0	0	13	3	19	5	0	0	0	1	1	
BAILEY, H.	BR	TCBA	.213	28	47	8	10	2	0	0	12	3	13	6	0	0	0		1	
DeJONG, P.	BR	TCBA	.209	153	506	75	106	18	1	32	222	70	119	41	16	11	5	68.8	7	120-
ALLEN, G.	BR	TCBA	.206	49	107	15	22	1	0	2	29	8	35	6	14	11	3	78.6	0	100 6
AGUILAR, J.	BR	TCBA	.201	119	309	38	62	13	0	13	114	32	80	37	1	1	0	100.0	7	91
MELANCON, M.	BR	TCBA	.200	62	5	1	1	0	0	0	1	0	1	0	0	0	0		0	
SENZEL, N.	BR	TCBA	.190	111	289	31	55	14	3	11	108	37	85	20	24	16	8	66.7	0	CARD AND
HERNANDEZ, T.	BR	TCBA	.189	99	312	46	59	16	1	17	128	39	106	29	16	13	3	81.3	5	
HAMILTON, B.	BR	TCBA	.188	49	112	16	21	5	1	0	28	3	28	8	4	3	1	75.0	0	
SUAREZ, A.	BR	TCBA	.167	32	6	0	1	0	0	0	1	0	3	1	0	0	Ö		0	- tan
WAINWRIGHT, A.	BR	TCBA	.162	32	68	4	11	3	0	Ő	14	3	23	2	ŏ	0	Ő		ŏ	
CEASE, D.	BR	TCBA	.150	17	20	0	3	õ	õ	ő	3	1	7	1	ő	ŏ	ŏ	100	ŏ	
YARBROUGH, R.	BR	TCBA	.119	37	42	5	5	Ő	Ő	1	8	2	14	5	Ő	0	ŏ		Ő	
HERRMANN, C.	Div	100A	.091	5	11	1	1	0	ő	1	4	2	2	0	ő	Ő	ő		ő	
SENZATELA, A.	BR	TCBA	.077	13	13		1	0	ő		1	ō	10	1	ő	ő	ő		ŏ	
BUEHLER, W.	BR	TCBA	.065	29	62	1	4	0	0	0		0	32	2	0	0	ő		1	and the second
CASTRO, M.	BR	TCBA	.005	60	2	0	0	0	0	0	0	0	1	0	0	Ő	0		0	The second
HICKS, J.	BR	TCBA	.000	27	1	0	0	0	0	0	0	0	0	0	0	0	0		0	and the second s
Bradenton Buckeyes	. DR	TCDA	.246	2348	5576	746	1371	266	20	219	2334	705	1471	422	204	153	51	75.0	57	and a state of the
brademon buckeyes			.240	2340	5516	140	15/1	200	20	213	2554	105	14/1	422	204	155	51	75.0	57	~

26 Diaman	T	1.0	AVC	0.00	CL C	ODC	160	CEC.		DCON	DC	DCIC		100		C11		
35 Players FULMER, C.	Tm BR	Lg TCBA	AVG	OBP .500	SLG .500	OPS 1.000	<u>ISO</u> .000	SECA .000	TA 1.000	RCON		RC/G 13.5	<u>PA</u>	IBB	HBP	SH		in the
MARTIN, C.	BR	ТСВА	.333	.333	.333	.667	.000	.000	.500	ء .		3.4	4	0	0	1	0	
YASTRZEMSKI, M.	BR	ТСВА	.333	.335	.555	.955	.000	.338	.985	34.8	.4 84.1	8.7	417	5	5		2	A CARL
KINER-FALEFA, I.	BR	ТСВА	.324	.300	.309	.762	.111	.336	.675	5.8	31.2	5.1	238	0	2	4	2	
DUVALL, A.	BR	тсва	.304	.342	.548	.900	.244	.104	.894	9.1	26.9	7.7	145	0	3		0	
HERNANDEZ, C.	BR	TCBA	.304	.328	.422	.750	.125	.178	.686	5.8	71.6	4.9	562	0	2	1	1	
CASTRO, H.	BR	ТСВА	.291	.320	.422	.730	.125	.170	.647	2.4	43.9	4.9 5.0	344	0	0	0		Contraction of the second seco
BEATY, M.	BR	ТСВА	.294	.317	.539	.863	.269	.159	.882	12.7	34.8	6.5	210	0	0	0	4	- Y
VILLAR, J.	BR	ТСВА	.269	.324	.559	.003	.183	.309	.002	17.7	54.0 54.1	5.9	357		1	0	1	and and
DIFO, W.	BR	ТСВА		.320	.450	.609	.103	.074	.481	-3.4	5.7	2.8	73	4	0	0	0	
			.265											0		0	0	
MAZARA, N.	BR	TCBA	.257	.312	.511	.823	.254	.333	.797	15.1	61.0	5.7	410		3	0	1	1200
TREVINO, J.	BR	TCBA	.256	.277	.356	.632	.100	.133	.515	-2.3	8.8	3.4	94	1	100	0	1	
HOLDER, J.	BR	TCBA	.250	.294	.500	.794	.250	.313	.750	.5	2.4	5.1	18	0	0		0	
CARATINI, V.	BR	TCBA	.245	.338	.408	.746	.163	.298	.721	6.2	35.4	5.0	281	1	4		1	
FARMER, K.	BR	TCBA	.242	.280	.401	.681	.159	.268	.669	1.4	19.0	4.2	168	0	1	0	- 2	A Destruction of the second second
SEAGER, K.	BR	TCBA	.240	.311	.450	.761	.210	.314	.730	9.4	58.8	5.1	447	1	2	0	1	4
LOWE, N.	BR	TCBA	.233	.308	.400	.708	.167	.275	.649	.6	15.1	4.3	133	0	0	0	0	
GIOLITO, L.	BR	TCBA	.232	.295	.232	.527	.000	.089	.409	-3.1	4.7	2.3	72	0	0	11	0	
BAILEY, H.	BR	TCBA	.213	.302	.255	.557	.043	.170	.474	-2.0	4.1	2.5	60	2	0	6	0	ADAM DU
DeJONG, P.	BR	TCBA	.209	.283	.439	.722	.229	.322	.694	3.3	63.3	4.1	562	4	12	0	3	
ALLEN, G.	BR	TCBA	.206	.261	.271	.532	.065	.196	.545	-4.8	8.6	2.7	115	0	2	0	0	ATLANTA BRAVE
AGUILAR, J.	BR	TCBA	.201	.287	.369	.655	.168	.291	.602	-3.8	33.4	3.5	349	0	1	0	2	
MELANCON, M.	BR	TCBA	.200	.200	.200	.400	.000	.000	.250	5	.3	1.4	6	0	0	1	0	
SENZEL, N.	BR	TCBA	.190	.242	.374	.616	.183	.280	.595	-9.8	26.4	2.9	311	0	0	1	1	
HERNANDEZ, T.	BR	TCBA	.189	.257	.410	.667	.221	.346	.651	-2.5	33.5	3.4	344	0	0	1	2	
HAMILTON, B.	BR	TCBA	.188	.248	.250	.498	.063	.152	.435	-7.6	7.8	2.2	123	0	1	2	0	E E
SUAREZ, A.	BR	TCBA	.167	.286	.167	.452	.000	.167	.400	5	.4	2.0	8	0	0	1	0	
WAINWRIGHT, A.	BR	TCBA	.162	.186	.206	.392	.044	.074	.281	-7.5	2.9	1.3	73	0	0	3	0	
CEASE, D.	BR	TCBA	.150	.190	.150	.340	.000	.050	.235	-2.5	.6	1.0	21	0	0	0	0	Phillips
YARBROUGH, R.	BR	TCBA	.119	.213	.190	.403	.071	.190	.351	-4.4	2.2	1.5	50	0	0	3	0	Filmines
HERRMANN, C.			.091	.091	.364	.455	.273	.273	.400	-1.1	.4	1.0	11	0	0	0	0	
SENZATELA, A.	BR	TCBA	.077	.143	.077	.220	.000	.077	.167	-2.2	.2	.4	14	0	0	0	0	E ELSON
BUEHLER, W.	BR	TCBA	.065	.094	.065	.158	.000	.032	.102	-12.0	.5	.2	68	0	0	4	0	and a second second
CASTRO, M.	BR	TCBA	.000	.000	.000	.000	.000	.000	.000	5	.0	.0	2	0	0	0	0	
HICKS, J.	BR	TCBA	.000	.000	.000	.000	.000	.000	.000	3	.0	.0	1	0	0	0	0	
Bradenton Buckeyes			.246	.303	.419	.721	.173	.267	.684	54.3	723.6	4.5	6093	19	39	37	18	

																		_		
17 Pitchers	Tm	Lg	w	L	PCT	sv	ERA	G	GS	cg s	но	QS	IP	н	R	ER	HR	SO	BB	61
HICKS, J.	BR	TCBA	3	3	.500	9	2.78	27	0	0	0	0	32.1	22	11	10	6	37	11	
MARTIN, C.	BR	TCBA	3	4	.429	12	3.18	51	0	0	0	0	62.1	61	26	22	7	69	9	1000
YARBROUGH, R.	BR	TCBA	7	7	.500	2	3.56	37	21	2	1	13	156.2	160	69	62	20	169	26	
BUEHLER, W.	BR	TCBA	11	11	.500	0	3.70	29	29	5	3	16	194.1	166	90	80	27	214	45	
GIOLITO, L.	BR	TCBA	13	11	.542	0	4.05	30	30	4	1	20	198.0	158	92	89	34	250	74	
CASTRO, M.	BR	TCBA	3	2	.600	1	4.33	60	0	0	0	0	70.2	64	39	34	10	67	47	1.0
CEASE, D.	BR	TCBA	3	3	.500	2	4.52	17	7	1	0	1	67.2	81	41	34	14	83	18	
MELANCON, M.	BR	TCBA	4	8	.333	12	4.77	62	0	0	0	0	77.1	79	44	41	14	55	25	
WAINWRIGHT, A.	BR	TCBA	13	11	.542	0	4.84	32	32	1	0	13	195.1	211	114	105	36	179	72	
CARATINI, V.	BR	TCBA	0	0	-	0	5.40	3	0	0	0	0	3.1	7	2	2	1	2	0	
BAILEY, H.	BR	TCBA	8	11	.421	0	5.50	28	28	3	0	8	160.1	177	107	98	22	156	62	
SENZATELA, A.	BR	TCBA	1	5	.167	0	5.82	13	4	0	0	1	51.0	52	37	33	14	44	18	
HOLDER, J.	BR	TCBA	4	8	.333	4	6.13	42	9	0	0	2	101.1	135	79	69	21	127	29	
FULMER, C.	BR	TCBA	1	0	1.000	0	6.75	10	0	0	0	0	17.1	21	14	13	3	21	7	
SUAREZ, A.	BR	TCBA	1	3	.250	1	7.26	32	2	0	0	1	48.1	58	42	39	8	43	26	
TREVINO, J.	BR	TCBA	0	0	-	0	9.00	2	0	0	0	0	2.0	3	2	2	0	1	3	
FARMER, K.	BR	TCBA	0	0	-	1	13.50	2	0	0	0	0	2.2	2	4	4	1	0	2	
Bradenton Buckeyes			75	87	.463	44	4.60	477	162	16	5	75	1441.0	1457	813	737	238	1517	474	
17 Pitchers	Tm	Lg	SUP	/9	R/9	ERA	BF/9	BR/9	H/9	BB/9	SO			RPT	OBA	BF	BR	IBB	HB	WP
17 Pitchers HICKS, J.	Tm BR	TCBA		.0 .0	R/9 3.06	ERA 2.78	35.9	BR/9 8.6	H/9 6.1	2.2	SO/ 10.		HR/9 E	RPT	OBA .191	BF 129	31	IBB 3	<u>HB</u>	<u>WP</u>
	BR BR	TCBA TCBA		.0 .0		2.78 3.18	35.9 35.7		6.1 8.8	2.2 1.0	10. 10.	.3 .0		5.9 8.7	.191 .258	129 247	31 68		1 0	
HICKS, J.	BR	TCBA TCBA TCBA		.0	3.06	2.78	35.9	8.6	6.1	2.2 1.0 1.3	10. 10. 9.	.3 .0 .7	1.67 1.01 1.15	5.9	.191	129	31	3	1 0 7	1
HICKS, J. MARTIN, C.	BR BR	TCBA TCBA TCBA TCBA	3	.0 .0	3.06 3.75	2.78 3.18	35.9 35.7	8.6 9.8	6.1 8.8 9.2 7.7	2.2 1.0	10. 10.	.3 .0 .7	1.67 1.01 1.15 1.25	5.9 8.7	.191 .258	129 247 651 798	31 68	3 2	1 0 7 11	1 0 0 0
HICKS, J. MARTIN, C. YARBROUGH, R. BUEHLER, W. GIOLITO, L.	BR BR BR BR BR	TCBA TCBA TCBA TCBA TCBA	3	.0 .0 .5	3.06 3.75 3.96	2.78 3.18 3.56	35.9 35.7 37.4	8.6 9.8 10.9	6.1 8.8 9.2 7.7 7.2	2.2 1.0 1.3 2.0 3.4	10. 10. 9. 9. 11.	.3 .0 .7 .9 .4	1.67 1.01 1.15 1.25 1.55	5.9 8.7 15.3	.191 .258 .261 .224 .215	129 247 651 798 825	31 68 190 221 245	3 2 3	1 0 7 11 13	1 0 0 2
HICKS, J. MARTIN, C. YARBROUGH, R. BUEHLER, W. GIOLITO, L. CASTRO, M.	BR BR BR BR BR BR	TCBA TCBA TCBA TCBA TCBA TCBA	3 4 4	.0 .0 .5 .0 .2 .0	3.06 3.75 3.96 4.17 4.18 4.97	2.78 3.18 3.56 3.70 4.05 4.33	35.9 35.7 37.4 37.0 37.5 40.9	8.6 9.8 10.9 10.2 11.1 13.6	6.1 8.8 9.2 7.7 7.2 8.2	2.2 1.0 1.3 2.0 3.4 5.5	10. 10. 9. 9. 11. 8.	.3 .0 .7 .9 .4 .5	1.67 1.01 1.15 1.25 1.55 1.27	5.9 8.7 15.3 15.8 8.6 .8	.191 .258 .261 .224 .215 .237	129 247 651 798 825 321	31 68 190 221	3 2 3 1 0 4	1 0 7 11 13 0	1 0 0 2 0
HICKS, J. MARTIN, C. YARBROUGH, R. BUEHLER, W. GIOLITO, L. CASTRO, M. CEASE, D.	BR BR BR BR BR BR BR	TCBA TCBA TCBA TCBA TCBA TCBA TCBA	3 4 4 5	.0 .5 .0 .2 .0	3.06 3.75 3.96 4.17 4.18 4.97 5.45	2.78 3.18 3.56 3.70 4.05 4.33 4.52	35.9 35.7 37.4 37.0 37.5 40.9 39.2	8.6 9.8 10.9 10.2 11.1 13.6 13.4	6.1 8.8 9.2 7.7 7.2 8.2 10.8	2.2 1.0 1.3 2.0 3.4 5.5 2.4	10. 10. 9. 9. 11. 8. 11.	.3 .0 .7 .9 .4 .5 .0	1.67 1.01 1.15 1.25 1.55 1.27 1.86	5.9 8.7 15.3 15.8 8.6 .8 6	.191 .258 .261 .224 .215 .237 .297	129 247 651 798 825 321 295	31 68 190 221 245 107 101	3 2 3 1 0 4 0	1 0 7 11 13 0 2	1 0 0 2 0 0
HICKS, J. MARTIN, C. YARBROUGH, R. BUEHLER, W. GIOLITO, L. CASTRO, M. CEASE, D. MELANCON, M.	BR BR BR BR BR BR BR	TCBA TCBA TCBA TCBA TCBA TCBA TCBA	3 4 4 5	.0 .0 .5 .0 .2 .0 .2 .0 .2 .0	3.06 3.75 3.96 4.17 4.18 4.97 5.45 5.12	2.78 3.18 3.56 3.70 4.05 4.33 4.52 4.77	35.9 35.7 37.4 37.0 37.5 40.9 39.2 37.6	8.6 9.8 10.9 10.2 11.1 13.6 13.4 12.2	6.1 8.8 9.2 7.7 7.2 8.2 10.8 9.2	2.2 1.0 1.3 2.0 3.4 5.5 2.4 2.7	10. 10. 9. 9. 11. 8. 11. 6.	.3 .0 .7 .9 .4 .5 .0 .4	1.67 1.01 1.15 1.25 1.55 1.27 1.86 1.63	5.9 8.7 15.3 15.8 8.6 .8 6 -2.9	.191 .258 .261 .224 .215 .237 .297 .297	129 247 651 798 825 321 295 323	31 68 190 221 245 107 101 105	3 2 3 1 0 4 0 2	1 0 7 11 13 0 2 3	1 0 0 2 0 0 2
HICKS, J. MARTIN, C. YARBROUGH, R. BUEHLER, W. GIOLITO, L. CASTRO, M. CEASE, D. MELANCON, M. WAINWRIGHT, A.	BR BR BR BR BR BR BR BR	TCBA TCBA TCBA TCBA TCBA TCBA TCBA TCBA	3 4 4 5 5	.0 .0 .5 .0 .2 .0 .2 .0 .2 .0 .4	3.06 3.75 3.96 4.17 4.18 4.97 5.45 5.12 5.25	2.78 3.18 3.56 3.70 4.05 4.33 4.52 4.77 4.84	35.9 35.7 37.4 37.0 37.5 40.9 39.2 37.6 39.4	8.6 9.8 10.9 10.2 11.1 13.6 13.4 12.2 13.3	6.1 8.8 9.2 7.7 7.2 8.2 10.8 9.2 9.7	2.2 1.0 1.3 2.0 3.4 5.5 2.4 2.7 3.2	10. 10. 9. 9. 11. 8. 11. 6. 8.	.3 .0 .7 .9 .4 .5 .0 .4 .2	1.67 1.01 1.15 1.25 1.55 1.27 1.86 1.63 1.66	5.9 8.7 15.3 15.8 8.6 .8 6	.191 .258 .261 .224 .215 .237 .297 .271 .271	129 247 651 798 825 321 295 323 856	31 68 190 221 245 107 101 105 288	3 2 3 1 0 4 0 2 2	1 0 7 11 13 0 2 3 7	1 0 0 2 0 0 2 0 0 2 0
HICKS, J. MARTIN, C. YARBROUGH, R. BUEHLER, W. GIOLITO, L. CASTRO, M. CEASE, D. MELANCON, M. WAINWRIGHT, A. CARATINI, V.	BR BR BR BR BR BR BR BR BR	TCBA TCBA TCBA TCBA TCBA TCBA TCBA TCBA	3 4 4 5 5	.0 .0 .5 .0 .2 .0 .2 .0 .2 .0 .4 .0	3.06 3.75 3.96 4.17 4.18 4.97 5.45 5.12 5.25 5.40	2.78 3.18 3.56 3.70 4.05 4.33 4.52 4.77 4.84 5.40	35.9 35.7 37.4 37.0 37.5 40.9 39.2 37.6 39.4 43.2	8.6 9.8 10.9 10.2 11.1 13.6 13.4 12.2 13.3 18.9	6.1 8.8 9.2 7.7 7.2 8.2 10.8 9.2 9.7 18.9	2.2 1.0 1.3 2.0 3.4 5.5 2.4 2.7 3.2 .0	10. 10. 9. 9. 11. 8. 11. 6. 8. 5.	.3 .0 .7 .9 .4 .5 .0 .4 .2 .4	1.67 1.01 1.15 1.25 1.55 1.27 1.86 1.63 1.66 2.70	5.9 8.7 15.3 15.8 8.6 .8 6 -2.9 -8.7 4	.191 .258 .261 .224 .215 .237 .297 .271 .277 .438	129 247 651 798 825 321 295 323 856 16	31 68 190 221 245 107 101 105 288 7	3 2 3 1 0 4 0 2 2 0	1 0 7 11 13 0 2 3 7 0	1 0 0 2 0 0 2 0 0 0 0
HICKS, J. MARTIN, C. YARBROUGH, R. BUEHLER, W. GIOLITO, L. CASTRO, M. CEASE, D. MELANCON, M. WAINWRIGHT, A. CARATINI, V. BAILEY, H.	BR BR BR BR BR BR BR BR BR BR	TCBA TCBA TCBA TCBA TCBA TCBA TCBA TCBA	3 4 4 5 5	.0 .5 .0 .2 .0 .2 .0 .2 .0 .4 .9	3.06 3.75 3.96 4.17 4.18 4.97 5.45 5.12 5.25 5.40 6.01	2.78 3.18 3.56 3.70 4.05 4.33 4.52 4.77 4.84 5.40 5.50	35.9 35.7 37.4 37.0 37.5 40.9 39.2 37.6 39.4 43.2 40.3	8.6 9.8 10.9 10.2 11.1 13.6 13.4 12.2 13.3 18.9 13.5	6.1 8.8 9.2 7.7 7.2 8.2 10.8 9.2 9.7 18.9 9.9	2.2 1.0 1.3 2.0 3.4 5.5 2.4 2.7 3.2 .0 3.4	10. 10. 9. 11. 8. 11. 6. 8. 5. 8.	.3 .0 .7 .9 .4 .5 .0 .4 .2 .4 .8	1.67 1.01 1.15 1.25 1.55 1.27 1.86 1.63 1.66 2.70 1.23	5.9 8.7 15.3 15.8 8.6 .8 6 -2.9 -8.7 4 -18.9	.191 .258 .261 .224 .215 .237 .297 .271 .277 .438 .275	129 247 651 798 825 321 295 323 856 16 718	31 68 190 221 245 107 101 105 288 7 241	3 2 3 1 0 4 0 2 2 0 2	1 0 7 11 13 0 2 3 7 0 4	1 0 0 2 0 0 2 0 0 1
HICKS, J. MARTIN, C. YARBROUGH, R. BUEHLER, W. GIOLITO, L. CASTRO, M. CEASE, D. MELANCON, M. WAINWRIGHT, A. CARATINI, V. BAILEY, H. SENZATELA, A.	BR BR BR BR BR BR BR BR BR BR BR	TCBA TCBA TCBA TCBA TCBA TCBA TCBA TCBA	3 4 4 5 5 5 4 2	.0 .5 .0 .2 .0 .2 .0 .4 .9 .3	3.06 3.75 3.96 4.17 4.18 4.97 5.45 5.12 5.25 5.40 6.01 6.53	2.78 3.18 3.56 3.70 4.05 4.33 4.52 4.77 4.84 5.40 5.50 5.82	35.9 35.7 37.4 37.0 37.5 40.9 39.2 37.6 39.4 43.2 40.3 39.2	8.6 9.8 10.9 10.2 11.1 13.6 13.4 12.2 13.3 18.9 13.5 12.7	6.1 8.8 9.2 7.7 7.2 8.2 10.8 9.2 9.7 18.9 9.9 9.9	2.2 1.0 1.3 2.0 3.4 5.5 2.4 2.7 3.2 .0 3.4 3.0	10. 10. 9. 9. 11. 8. 11. 6. 8. 5. 8. 7.	.3 .0 .7 .9 .4 .5 .0 .4 .2 .4 .8 .8	1.67 1.01 1.15 1.25 1.55 1.27 1.86 1.63 1.66 2.70 1.23 2.47	5.9 8.7 15.3 15.8 8.6 .8 6 -2.9 -8.7 4 -18.9 -7.9	.191 .258 .261 .224 .215 .237 .297 .271 .277 .438 .275 .264	129 247 651 798 825 321 295 323 856 16 718 222	31 68 190 221 245 107 101 105 288 7 241 72	3 2 3 1 0 4 0 2 2 0 2 1	1 0 7 11 13 0 2 3 7 0 4 3	1 0 0 2 0 0 2 0 0 0 1 0
HICKS, J. MARTIN, C. YARBROUGH, R. BUEHLER, W. GIOLITO, L. CASTRO, M. CEASE, D. MELANCON, M. WAINWRIGHT, A. CARATINI, V. BAILEY, H. SENZATELA, A. HOLDER, J.	BR BR BR BR BR BR BR BR BR BR BR	TCBA TCBA TCBA TCBA TCBA TCBA TCBA TCBA	3 4 4 5 5 5 4 2 1	.0 .5 .0 .2 .0 .2 .0 .2 .0 .4 .0 .9 .3 .5	3.06 3.75 3.96 4.17 4.18 4.97 5.45 5.12 5.25 5.40 6.01 6.53 7.02	2.78 3.18 3.56 3.70 4.05 4.33 4.52 4.77 4.84 5.40 5.50 5.82 6.13	35.9 35.7 37.4 37.0 37.5 40.9 39.2 37.6 39.4 43.2 40.3 39.2 41.2	8.6 9.8 10.9 10.2 11.1 13.6 13.4 12.2 13.3 18.9 13.5 12.7 14.7	6.1 8.8 9.2 7.7 7.2 8.2 10.8 9.2 9.7 18.9 9.9 9.2 12.0	2.2 1.0 1.3 2.0 3.4 5.5 2.4 2.7 3.2 .0 3.4 3.0 2.5	10. 10. 9. 9. 11. 8. 11. 6. 8. 5. 8. 7. 11.	.3 .0 .7 .9 .4 .5 .0 .4 .2 .4 .8 .8 .3	1.67 1.01 1.15 1.25 1.55 1.27 1.86 1.63 1.66 2.70 1.23 2.47 1.87	5.9 8.7 15.3 15.8 8.6 .8 6 -2.9 -8.7 4 -18.9 -7.9 -19.0	.191 .258 .261 .224 .215 .237 .297 .271 .277 .438 .275 .264 .316	129 247 651 798 825 321 295 323 856 16 718 222 464	31 68 190 221 245 107 101 105 288 7 241 72 241 72 165	3 2 3 1 0 4 0 2 2 0 2 1 1	1 0 7 11 13 0 2 3 7 0 4 3 2	1 0 0 2 0 0 2 0 0 1 0 0 1 0 0
HICKS, J. MARTIN, C. YARBROUGH, R. BUEHLER, W. GIOLITO, L. CASTRO, M. CEASE, D. MELANCON, M. WAINWRIGHT, A. CARATINI, V. BAILEY, H. SENZATELA, A. HOLDER, J. FULMER, C.	BR BR BR BR BR BR BR BR BR BR BR BR	TCBA TCBA TCBA TCBA TCBA TCBA TCBA TCBA	3 4 4 5 5 5 4 2 1	.0 .0 .5 .0 .2 .0 .0 .2 .0 .0 .2 .0 .0 .2 .0 .0 .2 .0 .0 .2 .0 .0 .0 .2 .0 .0 .0 .0 .0 .0 .0 .0 .0 .0 .0 .0 .0	3.06 3.75 3.96 4.17 4.18 4.97 5.45 5.12 5.25 5.40 6.01 6.53 7.02 7.27	2.78 3.18 3.56 3.70 4.05 4.33 4.52 4.77 4.84 5.40 5.50 5.82 6.13 6.75	35.9 35.7 37.4 37.0 37.5 40.9 39.2 37.6 39.4 43.2 40.3 39.2 41.2 41.0	8.6 9.8 10.9 10.2 11.1 13.6 13.4 12.2 13.3 18.9 13.5 12.7 14.7 15.6	6.1 8.8 9.2 7.7 7.2 8.2 10.8 9.2 9.7 18.9 9.9 9.2 12.0 10.9	2.2 1.0 1.3 2.0 3.4 5.5 2.4 2.7 3.2 .0 3.4 3.0 2.5 3.6	10. 10. 9. 9. 11. 8. 11. 6. 8. 5. 8. 7. 11. 10.	.3 .0 .7 .9 .4 .5 .0 .4 .2 .4 .8 .8 .3 .9	1.67 1.01 1.15 1.25 1.55 1.27 1.86 1.63 1.66 2.70 1.23 2.47 1.87 1.56	5.9 8.7 15.3 15.8 8.6 .8 -2.9 -8.7 4 -18.9 -7.9 -19.0 -4.5	.191 .258 .261 .224 .215 .237 .297 .271 .277 .438 .275 .264 .316 .300	129 247 651 798 825 321 295 323 856 16 718 222 464 79	31 68 190 221 245 107 101 105 288 7 241 72 241 72 165 30	3 2 3 1 0 4 0 2 2 0 2 1 1 0	1 0 7 11 13 0 2 3 7 0 4 3 2 2	1 0 0 2 0 0 2 0 0 1 0 0 0 1 0 0 0
HICKS, J. MARTIN, C. YARBROUGH, R. BUEHLER, W. GIOLITO, L. CASTRO, M. CEASE, D. MELANCON, M. WAINWRIGHT, A. CARATINI, V. BAILEY, H. SENZATELA, A. HOLDER, J. FULMER, C. SUAREZ, A.	BR BR BR BR BR BR BR BR BR BR BR BR BR B	TCBA TCBA TCBA TCBA TCBA TCBA TCBA TCBA	3 4 4 5 5 5 4 2 1	.0 .0 .5 .0 .2 .0 .2 .0 .2 .0 .2 .0 .2 .0 .2 .0 .2 .0 .2 .0 .2 .0 .2 .0 .2 .0 .2 .0 .2 .0 .2 .0 .2 .0 .2 .5 .0 .2 .0 .0 .2 .0 .0 .2 .0 .0 .2 .0 .0 .0 .0 .0 .0 .0 .0 .0 .0 .0 .0 .0	3.06 3.75 3.96 4.17 4.18 4.97 5.45 5.12 5.25 5.40 6.01 6.53 7.02 7.27 7.82	2.78 3.18 3.56 3.70 4.05 4.33 4.52 4.77 4.84 5.40 5.50 5.82 6.13 6.75 7.26	35.9 35.7 37.4 37.0 37.5 40.9 39.2 37.6 39.4 43.2 40.3 39.2 41.2 41.0 42.8	8.6 9.8 10.9 10.2 11.1 13.6 13.4 12.2 13.3 18.9 13.5 12.7 14.7 15.6 16.4	6.1 8.8 9.2 7.7 7.2 8.2 10.8 9.2 9.7 18.9 9.9 9.2 12.0 10.9 10.8	2.2 1.0 1.3 2.0 3.4 5.5 2.4 2.7 3.2 .0 3.4 3.0 2.5 3.6 4.7	10. 10. 9. 9. 11. 8. 11. 6. 8. 5. 8. 7. 11. 10. 8.	.3 .0 .7 .9 .4 .5 .0 .4 .4 .2 .4 .8 .8 .8 .3 .9 .0	1.67 1.01 1.15 1.25 1.55 1.27 1.86 1.63 1.66 2.70 1.23 2.47 1.87 1.56 1.49	5.9 8.7 15.3 15.8 8.6 .8 -2.9 -8.7 4 -18.9 -7.9 -19.0 4.5 -15.2	.191 .258 .261 .224 .215 .237 .297 .271 .277 .438 .275 .264 .316 .300 .294	129 247 651 798 825 321 295 323 856 16 718 222 464 79 230	31 68 190 221 245 107 101 105 288 7 241 72 241 72 165 30 88	3 2 3 1 0 4 0 2 2 0 2 1 1 0 1	1 0 7 11 13 0 2 3 7 0 4 3 2 2 5	1 0 0 2 0 0 2 0 0 0 2 0 0 0 1 0 0 0 3
HICKS, J. MARTIN, C. YARBROUGH, R. BUEHLER, W. GIOLITO, L. CASTRO, M. CEASE, D. MELANCON, M. WAINWRIGHT, A. CARATINI, V. BAILEY, H. SENZATELA, A. HOLDER, J. FULMER, C. SUAREZ, A. TREVINO, J.	BR BR BR BR BR BR BR BR BR BR BR BR BR B	TCBA TCBA TCBA TCBA TCBA TCBA TCBA TCBA	3 4 4 5 5 5 4 2 1	.0 .0 .5 .0 .2 .0 .0 .2 .0 .0 .2 .0 .0 .2 .0 .0 .2 .0 .0 .2 .0 .0 .0 .0 .0 .0 .0 .0 .0 .0 .0 .0 .0	3.06 3.75 3.96 4.17 4.18 4.97 5.45 5.12 5.25 5.40 6.01 6.53 7.02 7.27 7.82 9.00	2.78 3.18 3.56 3.70 4.05 4.33 4.52 4.77 4.84 5.40 5.50 5.82 6.13 6.75 7.26 9.00	35.9 35.7 37.4 37.0 37.5 40.9 39.2 37.6 39.4 43.2 40.3 39.2 41.2 41.0 42.8 45.0	8.6 9.8 10.9 10.2 11.1 13.6 13.4 12.2 13.3 18.9 13.5 12.7 14.7 15.6 16.4 27.0	6.1 8.8 9.2 7.7 7.2 8.2 10.8 9.2 9.7 18.9 9.9 9.2 12.0 10.9 10.8 13.5	2.2 1.0 1.3 2.0 3.4 5.5 2.4 2.7 3.2 .0 3.4 3.0 2.5 3.6 4.7 13.5	10. 10. 9. 9. 11. 8. 11. 6. 8. 5. 8. 7. 11. 10. 8. 4.	.3 .0 .7 .9 .4 .5 .0 .4 .2 .4 .8 .8 .3 .9 .0 .5	1.67 1.01 1.15 1.25 1.55 1.27 1.86 1.63 1.66 2.70 1.23 2.47 1.87 1.56 1.49 .00	5.9 8.7 15.3 15.8 8.6 .8 -2.9 -8.7 4 -18.9 -7.9 -19.0 4.5 -15.2 -1.0	.191 .258 .261 .224 .215 .237 .297 .271 .277 .438 .275 .264 .316 .300 .294 .429	129 247 651 798 825 321 295 323 856 16 718 222 464 79 230 10	31 68 190 221 245 107 101 105 288 7 241 72 165 30 88 6	3 2 3 1 0 4 0 2 2 0 2 1 1 0 1 0	1 0 7 11 13 0 2 3 7 0 4 3 2 2 5 0	1 0 0 2 0 0 2 0 0 0 1 0 0 0 1 0 0 0 3 0 0
HICKS, J. MARTIN, C. YARBROUGH, R. BUEHLER, W. GIOLITO, L. CASTRO, M. CEASE, D. MELANCON, M. WAINWRIGHT, A. CARATINI, V. BAILEY, H. SENZATELA, A. HOLDER, J. FULMER, C. SUAREZ, A. TREVINO, J. FARMER, K.	BR BR BR BR BR BR BR BR BR BR BR BR BR B	TCBA TCBA TCBA TCBA TCBA TCBA TCBA TCBA	3 4 4 5 5 5 4 2 1	.0 .0 .5 .0 .2 .0 .2 .0 .2 .0 .2 .0 .2 .0 .2 .0 .2 .0 .3 .5 .0 .0 .5 .0 .0 .2 .0 .2 .0 .2 .0 .2 .0 .2 .0 .2 .0 .2 .0 .2 .0 .2 .0 .2 .0 .2 .0 .2 .0 .2 .0 .2 .0 .2 .0 .2 .0 .2 .0 .2 .0 .0 .2 .0 .0 .2 .0 .0 .2 .0 .0 .2 .0 .0 .2 .0 .0 .2 .0 .0 .0 .0 .0 .0 .0 .0 .0 .0 .0 .0 .0	3.06 3.75 3.96 4.17 4.18 4.97 5.45 5.12 5.25 5.40 6.01 6.53 7.02 7.27 7.82 9.00 13.50	2.78 3.18 3.56 3.70 4.05 4.33 4.52 4.77 4.84 5.40 5.50 5.82 6.13 6.75 7.26 9.00 13.50	35.9 35.7 37.4 37.0 37.5 40.9 39.2 37.6 39.4 43.2 40.3 39.2 41.2 41.0 42.8 45.0 40.5	8.6 9.8 10.9 10.2 11.1 13.6 13.4 12.2 13.3 18.9 13.5 12.7 14.7 15.6 16.4 27.0 13.5	6.1 8.8 9.2 7.7 7.2 8.2 10.8 9.2 9.7 18.9 9.9 9.2 12.0 10.9 10.8 13.5 6.8	2.2 1.0 1.3 2.0 3.4 5.5 2.4 2.7 3.2 .0 3.4 3.0 2.5 3.6 4.7 13.5 6.8	10. 9. 9. 11. 8. 11. 6. 8. 5. 8. 7. 11. 10. 8. 4.	.3 .0 .7 .9 .4 .5 .0 .4 .2 .4 .8 .8 .3 .9 .0 .5 .0	1.67 1.01 1.15 1.25 1.55 1.27 1.86 1.63 1.66 2.70 1.23 2.47 1.87 1.56 1.49 .00 3.38	5.9 8.7 15.3 15.8 8.6 .8 -2.9 -8.7 4 -18.9 -7.9 -19.0 4.5 -15.2 -1.0 -2.7	.191 .258 .261 .224 .215 .237 .297 .271 .277 .438 .275 .264 .316 .300 .294 .429 .200	129 247 651 798 825 321 295 323 856 16 718 222 464 79 230 10 12	31 68 190 221 245 107 101 105 288 7 241 72 165 30 88 6 4	3 2 3 1 0 4 0 2 2 0 2 1 1 1 0 1 0 0	1 0 7 11 13 0 2 3 7 0 4 3 2 2 5 0 0	1 0 0 2 0 0 2 0 0 0 1 0 0 0 1 0 0 0 3 0 0 0
HICKS, J. MARTIN, C. YARBROUGH, R. BUEHLER, W. GIOLITO, L. CASTRO, M. CEASE, D. MELANCON, M. WAINWRIGHT, A. CARATINI, V. BAILEY, H. SENZATELA, A. HOLDER, J. FULMER, C. SUAREZ, A. TREVINO, J.	BR BR BR BR BR BR BR BR BR BR BR BR BR B	TCBA TCBA TCBA TCBA TCBA TCBA TCBA TCBA	3 4 4 5 5 5 4 2 1	.0 .0 .5 .0 .2 .0 .0 .2 .0 .0 .2 .0 .0 .2 .0 .0 .2 .0 .0 .2 .0 .0 .0 .0 .0 .0 .0 .0 .0 .0 .0 .0 .0	3.06 3.75 3.96 4.17 4.18 4.97 5.45 5.12 5.25 5.40 6.01 6.53 7.02 7.27 7.82 9.00	2.78 3.18 3.56 3.70 4.05 4.33 4.52 4.77 4.84 5.40 5.50 5.82 6.13 6.75 7.26 9.00	35.9 35.7 37.4 37.0 37.5 40.9 39.2 37.6 39.4 43.2 40.3 39.2 41.2 41.0 42.8 45.0	8.6 9.8 10.9 10.2 11.1 13.6 13.4 12.2 13.3 18.9 13.5 12.7 14.7 15.6 16.4 27.0	6.1 8.8 9.2 7.7 7.2 8.2 10.8 9.2 9.7 18.9 9.9 9.2 12.0 10.9 10.8 13.5	2.2 1.0 1.3 2.0 3.4 5.5 2.4 2.7 3.2 .0 3.4 3.0 2.5 3.6 4.7 13.5	10. 10. 9. 9. 11. 8. 11. 6. 8. 5. 8. 7. 11. 10. 8. 4.	.3 .0 .7 .9 .4 .5 .0 .4 .2 .4 .8 .8 .3 .9 .0 .5 .0	1.67 1.01 1.15 1.25 1.55 1.27 1.86 1.63 1.66 2.70 1.23 2.47 1.87 1.56 1.49 .00 3.38	5.9 8.7 15.3 15.8 8.6 .8 -2.9 -8.7 4 -18.9 -7.9 -19.0 4.5 -15.2 -1.0	.191 .258 .261 .224 .215 .237 .297 .271 .277 .438 .275 .264 .316 .300 .294 .429 .200	129 247 651 798 825 321 295 323 856 16 718 222 464 79 230 10	31 68 190 221 245 107 101 105 288 7 241 72 165 30 88 6	3 2 3 1 0 4 0 2 2 0 2 1 1 0 1 0	1 0 7 11 13 0 2 3 7 0 4 3 2 2 5 0	1 0 0 2 0 0 2 0 0 0 1 0 0 0 1 0 0 0 3 0 0

<



BK

>

Walker Buehler threw three 1-hit shutouts this season for the Buckeyes. The best was an 11inning performance against Mimosa on May 13. The others came on June 6 and June 16 against Innisfree and Rapidan.

May 20, 2019 Teoscar Hernandez hit a double, a triple and two home runs in Horseshoe Bay in a wild 9-7 Buckeye victory



Four Buckeyes hit grand slams this season: Victor Caratini, Kyle Seager, Matt Beaty and Paul





WAUKESHA FREEMEN 2020 Opening Day Starting Lineup 1-Whit Merrifield, CF 2-Cavan Biggio, 2B 3-Cody Bellinger, 1B 4-Mitch Haniger, RF 5-Kyle Schwarber, LF 6- Carson Kelly, C 7-Rio Ruiz, 3B 8-Elvis Andrus, SS 9-Zach Davies, P

Ken Sajdak W221N2782 Timberwood Lane Waukesha, WI 53186 (262) 544-1334 ken@sajdak.us

P-TCBA20 - Wauke	esha Fr	eemen -	Player B	atting														-		depes		
32 Players	Tm	Lg	AVG	G	AB	R	н	2B	3B	HR	тв	RBI	SO	BB	ASB	SB	CS	SBP	GDP			R
BRAULT, S.	WA	TCBA	.333	18	27	2	9	0	0	0	9	3	4	2	0	0	0	-	0		ON V	- 5
CHAVEZ, J.	WA	TCBA	.333	45	3	0	1	0	0	0	1	0	1	0	0	0	0		0	1. 21	6	
GARRETT, A.	WA	TCBA	.333	51	3	1	1	0	0	0	1	0	1	0	0	0	0	-	0		100	
REYES, V.	WA	TCBA	.331	51	145	22	48	8	4	3	73	23	28	7	5	4	1	80.0	0	0		
ANDRUS, E.	WA	TCBA	.314	142	491	67	154	21	7	14	231	58	81	41	17	14	3	82.4	12		1	
DUFFY, M.	WA	TCBA	.307	42	101	12	31	4	0	1	38	7	24	7	1	0	1	.0	2		22	
BELLINGER, C.	WA	TCBA	.305	158	594	139	181	36	1	62	405	126	131	98	11	10	1	90.9	6			
MERRIFIELD, W.	WA	TCBA	.304	162	703	125	214	40	10	27	355	92	150	44	35	23	12	65.7	10	- The	- I	
GREINER, G.	WA	TCBA	.269	60	160	20	43	6	1	2	57	15	43	16	0	0	0		5		31	
PEACOCK, B.	WA	TCBA	.261	32	23	2	6	2	0	0	8	0	5	1	0	0	0	100	2			
GARCIA, L.	WA	TCBA	.259	129	424	49	110	16	3	7	153	43	110	18	5	4	1	80.0	6	REL	LINGE	R
PINA, M.	WA	TCBA	.257	40	105	18	27	11	0	6	56	18	37	11	0	0	0	(-)	1	CODY		285
THAISS, M.	WA	TCBA	.257	62	148	29	38	5	0	15	88	34	54	22	0	0	0	-	3	Tupos	10	
RUIZ, R.	WA	TCBA	.250	134	384	57	96	18	2	18	172	51	91	37	1	0	1	.0	11		1000	
KELLY, C.	WA	TCBA	.240	99	333	51	80	20	0	21	163	52	78	35	0	0	0		8		-Vel	
HANIGER, M.	WA	TCBA	.240	96	229	43	55	12	0	18	121	48	76	18	4	4	0	100.0	3	10- 1		
SCHWARBER, K.	WA	TCBA	.235	139	477	75	112	26	1	28	224	87	125	61	0	0	0	-	6		Osta	
ERVIN, P.	WA	TCBA	.230	63	139	14	32	7	6	5	66	18	27	8	2	1	1	50.0	1		1904	
BIGGIO, C.	WA	TCBA	.213	117	361	59	77	16	1	15	140	47	125	67	9	9	0	100.0	0	- Aller	XZZ	2
COVEY, D.	WA	TCBA	.207	15	29	0	6	0	0	0	6	1	10	1	0	0	0	-	1		1221	
DAVIS, K.	WA	TCBA	.195	112	354	35	69	5	0	15	119	48	115	30	0	0	0	-	4	-20	The second	
O'NEILL, T.	WA	TCBA	.188	68	101	9	19	4	0	5	38	13	35	3	0	0	0	-	2		AND LO	
LAUER, E.	WA	TCBA	.163	29	49	8	8	2	0	0	10	3	23	2	0	0	0	-	0		KIA	
GIBSON, K.	WA	TCBA	.153	30	59	2	9	1	0	1	13	8	19	2	0	0	0	1	2		1 1 1 1	
BURNES, C.	WA	TCBA	.143	17	7	1	1	0	1	0	3	0	4	0	0	0	0	-	0		M 支入定	
PERALTA, F.	WA	TCBA	.138	28	29	2	4	0	0	0	4	3	11	0	0	0	0	-	2	WHIT	राराचान	LD FC
URIAS, J.	WA	TCBA	.125	52	8	0	1	0	0	0	1	0	5	0	0	0	0	-	0	WELL		
DAVIES, Z.	WA	TCBA	.088	27	57	3	5	2	0	0	7	2	28	2	0	0	0	-	1	10.0	2	-
BASSITT, C.	WA	TCBA	.021	21	48	0	1	0	0	0	1	1	15	1	0	0	0		2	1.1	1	1
DEVENSKI, C.	WA	TCBA	.000	47	5	0	0	0	0	0	0	0	1	1	0	0	0	-	1	1 13		4
MAY, T.	WA	TCBA	.000	48	2	0	0	0	0	0	0	0	1	0	0	0	0	-	0			
HADER, J.	WA	TCBA		58	0	0	0	0	0	0	0	0	0	0	0	0	0	-	0	1 and	1 2.2	
Waukesha Freemen			.257	2192	5598	845	1438	262	37	263	2563	801	1458	535	90	69	21	76.7	91	10	100	

U-TCBA20 - Wauke	esha Fi	reemen -	Player B	atting													
32 Players	Tm	Lg	AVG	OBP	SLG	OPS	ISO	SECA	TA	RCON	RC	RC/G	PA	IBB	HBP	SH	SF
BRAULT, S.	WA	TCBA	.333	.379	.333	.713	.000	.074	.611	.3	3.7	5.2	30	0	0	1	0
CHAVEZ, J.	WA	TCBA	.333	.333	.333	.667	.000	.000	.500	0	.3	4.5	3	0	0	0	0
GARRETT, A.	WA	TCBA	.333	.333	.333	.667	.000	.000	.500	0	.3	4.5	3	0	0	0	0
REYES, V.	WA	TCBA	.331	.362	.503	.865	.172	.241	.857	8.5	27.3	7.5	152	0	0	0	0
ANDRUS, E.	WA	TCBA	.314	.366	.470	.837	.157	.263	.815	27.1	84.0	6.4	535	7	1	0	2
DUFFY, M.	WA	TCBA	.307	.352	.376	.728	.069	.129	.616	.8	12.9	4.8	108	0	0	0	0
BELLINGER, C.	WA	TCBA	.305	.406	.682	1.088	.377	.557	1.233	87.5	171.8	11.0	699	17	5	0	2
MERRIFIELD, W.	WA	TCBA	.304	.344	.505	.849	.201	.279	.830	35.6	120.1	6.3	756	4	2	1	6
GREINER, G.	WA	TCBA	.269	.333	.356	.690	.088	.188	.598	.3	18.7	4.1	177	1	0	0	1
PEACOCK, B.	WA	TCBA	.261	.292	.348	.639	.087	.130	.474	5	1.8	2.2	27	0	0	3	0
GARCIA, L.	WA	TCBA	.259	.297	.361	.658	.101	.151	.561	-6.0	45.5	3.8	449	0	5	1	1
PINA, M.	WA	TCBA	.257	.355	.533	.889	.276	.381	.911	7.6	20.8	7.1	121	1	5	0	0
THAISS, M.	WA	TCBA	.257	.353	.595	.948	.338	.486	.973	13.0	31.4	7.5	170	0	0	0	0
RUIZ, R.	WA	TCBA	.250	.315	.448	.763	.198	.292	.697	7.9	52.2	4.7	422	1	0	0	1
KELLY, C.	WA	TCBA	.240	.309	.489	.799	.249	.354	.759	11.6	50.0	5.1	372	1	0	0	4
HANIGER, M.	WA	TCBA	.240	.302	.528	.830	.288	.384	.825	10.9	37.5	5.7	252	0	3	0	2
SCHWARBER, K.	WA	TCBA	.235	.328	.470	.798	.235	.363	.784	18.1	76.2	5.5	545	7	6	0	1
ERVIN, P.	WA	TCBA	.230	.280	.475	.755	.245	.302	.706	1.4	18.6	4.6	150	0	2	0	1
BIGGIO, C.	WA	TCBA	.213	.336	.388	.723	.175	.385	.761	9.3	54.6	5.2	429	0	0	0	1
COVEY, D.	WA	TCBA	.207	.233	.207	.440	.000	.034	.292	-2.7	1.4	1.4	32	0	0	2	0
DAVIS, K.	WA	TCBA	.195	.264	.336	.600	.141	.226	.529	-12.5	32.8	3.0	391	0	4	1	2
O'NEILL, T.	WA	TCBA	.188	.226	.376	.603	.188	.218	.512	-4.0	8.2	2.6	106	0	2	0	0
LAUER, E.	WA	TCBA	.163	.196	.204	.400	.041	.082	.293	-5.2	2.3	1.4	56	0	0	5	0
GIBSON, K.	WA	TCBA	.153	.180	.220	.401	.068	.102	.288	-6.4	2.2	1.0	67	0	0	6	0
BURNES, C.	WA	TCBA	.143	.143	.429	.571	.286	.286	.500	5	.4	1.9	7	0	0	0	0
PERALTA, F.	WA	TCBA	.138	.138	.138	.276	.000	.000	.148	-4.4	.3	.3	30	0	0	1	0
URIAS, J.	WA	TCBA	.125	.125	.125	.250	.000	.000	.143	-1.3	.1	.5	8	0	0	0	0
DAVIES, Z.	WA	TCBA	.088	.117	.123	.239	.035	.070	.170	-9.4	.9	.4	63	0	0	3	1
BASSITT, C.	WA	TCBA	.021	.041	.021	.062	.000	.021	.041	-11.0	.0	.0	54	0	0	5	0
DEVENSKI, C.	WA	TCBA	.000	.167	.000	.167	.000	.200	.167	9	.0	.0	6	0	0	0	0
MAY, T.	WA	TCBA	.000	.000	.000	.000	.000	.000	.000	5	.0	.0	2	0	0	0	0
HADER, J.	WA	TCBA			-				750	.0		-	0		0		0
Waukesha Freemen			.257	.324	.458	.782	.201	.305	.750	174.7	842.6	5.3	6222	39	35	29	25

😭 U-TCBA20 - Wauke	esha Fr	reemen -	Player	Pitc	hing																	
16 Pitchers	Tm	Lg	w	L	РСТ	SV	ERA	G	GS	CG SI	HO QS	IF	. н	R	ER	HR	SO	BB		A	We have not the furnishing the	TICS
PERALTA, F.	WA	TCBA	9	3	.750	2	2.30	28	11	1	0 9	98.) 77	28	25	6	130	42	- 0	cu	ns passit	t • pitcher
HADER, J.	WA	TCBA	6	6	.500	12	3.30	58	0	0	0 0	62.3	2 53	30	23	9	70	21	- 1	100	Manana A	-
URIAS, J.	WA	TCBA	3	3	.500	12	3.49	52	2	0	0 1	80.0	64	32	31	16	93	29		1.18		
BASSITT, C.	WA	TCBA	11	7	.611	0	3.68	21	21	2	1 13	141.3	2 107	59	58	16	150	43			1 -	
BRAULT, S.	WA	TCBA	1	8	.111	0	4.10	18	16	1	0 7	96.3	2 102	50	44	13	78	40				
DAVIES, Z.	WA	TCBA	8	10	.444	0	4.13	27	27	0	0 14	167.3	2 161	88	77	35	131	56			6	HE
GARRETT, A.	WA	TCBA	2	3	.400	3	4.16	51	0	0	0 0	62.3	2 53	31	29	6	85	29				
PEACOCK, B.	WA	TCBA	8	4	.667	0	4.42	32	10	1	1 5	99.3	97	56	49	16	87	36			E	
COVEY, D.	WA	TCBA	5	4	.556	0	4.50	15	15	1	0 6	82.0) 95	47	41	5	69	36		1.00		
GIBSON, K.	WA	TCBA	10	13	.435	0	5.26	30	30	1	0 12	178.	192	122	104	36	185	64				etics
MAY, T.	WA	TCBA	1	4	.200	5	5.43	48	0	0	0 0	63.) 51	42	38	10	73	29			. Q V.	ens i
CHAVEZ, J.	WA	TCBA	2	5	.286	2	5.76	45	0	0	0 0	59.1	76	43	38	13	55	16			Mar	
BURNES, C.	WA	TCBA	0	1	.000	0	6.10	17	2	0	0 0	31.0) 41	30	21	11	39	18	- 0		COLO	100
DEVENSKI, C.	WA	TCBA	2	2	.500	2	6.22	47	0	0	0 0	59.1	85	45	41	16	54	28	- 8		111	
LAUER, E.	WA	TCBA	8	13	.381	0	6.56	29	28	0	0 7	152.1	181	130	111	27	161	73	- 8	Miles		Company of the
DUFFY, M.	WA	TCBA	0	0	-	0	27.00	1	0	0	0 0	1.0) 2	3	3	1	0	1				
Maulasha Francisa	-								100	_												
Waukesha Freemen			76	86	.469	38	4.60	519	162	7	2 74	1435.	1437	836	733	236	1460	561		-		
16 Pitchers	Tm	Lg	76 SUF		.469 R/9	38 ERA	4.60 BF/9	519 BR/9	162 H/9	7 BB/9	2 74 SO/9	1435.0 HR/9) 1437 ERPT	836 OBA	733 BF	236 BR	1460 IBB		WP	вк		
	Tm WA	Lg TCBA	SUF															561 <u>HB</u>	WP 3	<u> </u>		
16 Pitchers			SUF	<u> /9</u>	R/9	ERA	BF/9	BR/9	H/9	3.7	SO/9	HR/9	ERPT	OBA	BF	BR	IBB	HB				tres
16 Pitchers PERALTA, F.	WA	TCBA	SUF	2/9 1.3	R/9 2.57	ERA 2.30	BF/9 37.6	BR/9 11.0	H/9 7.1	3.7 2.4	SO/9 11.9	HR/9 .55	ERPT 23.5	OBA .213	BF 409	BR 120	IBB	HB 3	3			tres
16 Pitchers PERALTA, F. HADER, J.	WA WA	TCBA TCBA	SUF	0/9 1.3 .0	R/9 2.57 4.31	ERA 2.30 3.30	BF/9 37.6 38.1	BR/9 11.0 10.5	H/9 7.1 7.6	3.7 2.4 3.1	SO/9 11.9 10.1	HR/9 .55 1.29	ERPT 23.5 8.0	OBA .213 .221	BF 409 265	BR 120 73	IBB	HB 3 3	3			tres
<u>16 Pitchers</u> PERALTA, F. HADER, J. URIAS, J.	WA WA WA	TCBA TCBA TCBA	SUF	2/9 1.3 .0 .6	R/9 2.57 4.31 3.60	ERA 2.30 3.30 3.49	BF/9 37.6 38.1 37.1	BR/9 11.0 10.5 10.7	H/9 7.1 7.6 7.2	3.7 2.4 3.1 2.7	SO/9 11.9 10.1 10.5	HR/9 .55 1.29 1.80	ERPT 23.5 8.0 8.6	OBA .213 .221 .217	BF 409 265 330	BR 120 73 95	IBB	HB 3 3 3	3			tr:
<u>16 Pitchers</u> PERALTA, F. HADER, J. URIAS, J. BASSITT, C.	WA WA WA WA	TCBA TCBA TCBA TCBA	SUF	2/9 1.3 .0 .6 5.7	R/9 2.57 4.31 3.60 3.75	ERA 2.30 3.30 3.49 3.68	BF/9 37.6 38.1 37.1 36.1	BR/9 11.0 10.5 10.7 9.9	H/9 7.1 7.6 7.2 6.8	3.7 2.4 3.1 2.7 3.6	SO/9 11.9 10.1 10.5 9.5	HR/9 .55 1.29 1.80 1.02	ERPT 23.5 8.0 8.6 12.1	OBA .213 .221 .217 .207	BF 409 265 330 569	BR 120 73 95 156	IBB	HB 3 3 3 6	3 0 0 0			tres to the second
<u>16 Pitchers</u> PERALTA, F. HADER, J. URIAS, J. BASSITT, C. BRAULT, S.	WA WA WA WA	TCBA TCBA TCBA TCBA TCBA	SUF	2/9 4.3 .0 .6 5.7 3.0	R/9 2.57 4.31 3.60 3.75 4.66	ERA 2.30 3.30 3.49 3.68 4.10	BF/9 37.6 38.1 37.1 36.1 40.1	BR/9 11.0 10.5 10.7 9.9 13.5	H/9 7.1 7.6 7.2 6.8 9.5	3.7 2.4 3.1 2.7 3.6 2.9	SO/9 11.9 10.1 10.5 9.5 7.3	HR/9 .55 1.29 1.80 1.02 1.21	ERPT 23.5 8.0 8.6 12.1 3.8	OBA .213 .221 .217 .207 .270	BF 409 265 330 569 431	BR 120 73 95 156 145	IBB 2 4 1 0 1	HB 3 3 6 4	3 0 0 0			Eres Isococc
16 Pitchers PERALTA, F. HADER, J. URIAS, J. BASSITT, C. BRAULT, S. DAVIES, Z.	WA WA WA WA WA	TCBA TCBA TCBA TCBA TCBA TCBA	SUF	2/9 4.3 .0 .6 5.7 3.0 4.3	R/9 2.57 4.31 3.60 3.75 4.66 4.72	ERA 2.30 3.30 3.49 3.68 4.10 4.13	BF/9 37.6 38.1 37.1 36.1 40.1 39.0	BR/9 11.0 10.5 10.7 9.9 13.5 11.7	H/9 7.1 7.6 7.2 6.8 9.5 8.6	3.7 2.4 3.1 2.7 3.6 2.9 4.0	SO/9 11.9 10.1 10.5 9.5 7.3 7.0	HR/9 .55 1.29 1.80 1.02 1.21 1.88	ERPT 23.5 8.0 8.6 12.1 3.8 6.0	OBA .213 .221 .217 .207 .270 .242	BF 409 265 330 569 431 727	BR 120 73 95 156 145 218	IBB 2 4 1 0 1	HB 3 3 6 4 3	3 0 0 0 0 0			
16 Pitchers PERALTA, F. HADER, J. URIAS, J. BASSITT, C. BRAULT, S. DAVIES, Z. GARRETT, A.	WA WA WA WA WA WA	TCBA TCBA TCBA TCBA TCBA TCBA TCBA	SUF	2/9 4.3 .0 .6 5.7 3.0 4.3 .0	R/9 2.57 4.31 3.60 3.75 4.66 4.72 4.45	ERA 2.30 3.30 3.49 3.68 4.10 4.13 4.16	BF/9 37.6 38.1 37.1 36.1 40.1 39.0 39.1	BR/9 11.0 10.5 10.7 9.9 13.5 11.7 12.6	H/9 7.1 7.6 7.2 6.8 9.5 8.6 7.6	3.7 2.4 3.1 2.7 3.6 2.9 4.0 3.2	SO/9 11.9 10.1 10.5 9.5 7.3 7.0 12.2	HR/9 .55 1.29 1.80 1.02 1.21 1.88 .86	ERPT 23.5 8.0 8.6 12.1 3.8 6.0 2.0	OBA .213 .221 .217 .207 .270 .242 .228	BF 409 265 330 569 431 727 272	BR 120 73 95 156 145 218 88	IBB 2 4 1 0 1	HB 3 3 3 6 4 3 7	3 0 0 0 0 0 2	0 0 0 1 0 1		
16 Pitchers PERALTA, F. HADER, J. URIAS, J. BASSITT, C. BRAULT, S. DAVIES, Z. GARRETT, A. PEACOCK, B.	WA WA WA WA WA WA	TCBA TCBA TCBA TCBA TCBA TCBA TCBA TCBA	SUF	2/9 4.3 .0 .6 5.7 3.0 4.3 .0 4.8	R/9 2.57 4.31 3.60 3.75 4.66 4.72 4.45 5.06	ERA 2.30 3.30 3.49 3.68 4.10 4.13 4.16 4.42	BF/9 37.6 38.1 37.1 36.1 40.1 39.0 39.1 38.8	BR/9 11.0 10.5 10.7 9.9 13.5 11.7 12.6 12.3	H/9 7.1 7.6 7.2 6.8 9.5 8.6 7.6 8.8	3.7 2.4 3.1 2.7 3.6 2.9 4.0 3.2 4.0	SO/9 11.9 10.1 10.5 9.5 7.3 7.0 12.2 7.9	HR/9 .55 1.29 1.80 1.02 1.21 1.88 .86 1.44	ERPT 23.5 8.0 8.6 12.1 3.8 6.0 2.0 .3	OBA .213 .221 .217 .207 .270 .242 .228 .250	BF 409 265 330 569 431 727 272 430	BR 120 73 95 156 145 218 88 136	IBB 2 4 1 0 1 2 1 1	HB 3 3 6 4 3 7 4	3 0 0 0 0 0 2	0 0 0 1 0 1 3		
16 Pitchers PERALTA, F. HADER, J. URIAS, J. BASSITT, C. BRAULT, S. DAVIES, Z. GARRETT, A. PEACOCK, B. COVEY, D.	WA WA WA WA WA WA WA	TCBA TCBA TCBA TCBA TCBA TCBA TCBA TCBA	SUF	2/9 1.3 .0 .6 5.7 3.0 1.3 .0 1.8 5.4	R/9 2.57 4.31 3.60 3.75 4.66 4.72 4.45 5.06 5.16	ERA 2.30 3.30 3.49 3.68 4.10 4.13 4.16 4.42 4.50	BF/9 37.6 38.1 37.1 36.1 40.1 39.0 39.1 38.8 41.6	BR/9 11.0 10.5 10.7 9.9 13.5 11.7 12.6 12.3 15.0	H/9 7.1 7.6 7.2 6.8 9.5 8.6 7.6 8.8 10.4	3.7 2.4 3.1 2.7 3.6 2.9 4.0 3.2 4.0 3.2	SO/9 11.9 10.1 10.5 9.5 7.3 7.0 12.2 7.9 7.6	HR/9 .55 1.29 1.80 1.02 1.21 1.88 .86 1.44 .55	ERPT 23.5 8.0 8.6 12.1 3.8 6.0 2.0 .3 4	OBA .213 .221 .217 .207 .270 .242 .228 .250 .288	BF 409 265 330 569 431 727 272 430 379	BR 120 73 95 156 145 218 88 136 137	IBB 2 4 1 0 1 2 1 1 0	HB 3 3 6 4 3 7 4 6	3 0 0 0 0 0 2	0 0 0 1 0 1 3 0		
16 Pitchers PERALTA, F. HADER, J. URIAS, J. BASSITT, C. BRAULT, S. DAVIES, Z. GARRETT, A. PEACOCK, B. COVEY, D. GIBSON, K.	WA WA WA WA WA WA WA WA	TCBA TCBA TCBA TCBA TCBA TCBA TCBA TCBA	SUF	2/9 4.3 .0 .6 5.7 3.0 4.3 .0 4.3 .0 4.3 .0 4.3 .0 4.3 .0 4.3 .0	R/9 2.57 4.31 3.60 3.75 4.66 4.72 4.45 5.06 5.16 6.17	ERA 2.30 3.30 3.49 3.68 4.10 4.13 4.16 4.42 4.50 5.26	BF/9 37.6 38.1 37.1 36.1 40.1 39.0 39.1 38.8 41.6 39.9	BR/9 11.0 10.5 10.7 9.9 13.5 11.7 12.6 12.3 15.0 13.4	H/9 7.1 7.6 7.2 6.8 9.5 8.6 7.6 8.8 10.4 9.7	3.7 2.4 3.1 2.7 3.6 2.9 4.0 3.2 4.0 3.2 3.4	SO/9 11.9 10.1 10.5 9.5 7.3 7.0 12.2 7.9 7.6 9.4	HR/9 .55 1.29 1.80 1.02 1.21 1.88 .86 1.44 .55 1.82	ERPT 23.5 8.0 8.6 12.1 3.8 6.0 2.0 .3 4 -15.9	OBA .213 .221 .217 .207 .270 .242 .228 .250 .288 .272	BF 409 265 330 569 431 727 272 430 379 790	BR 120 73 95 156 145 218 88 136 137 265	IBB 2 4 1 0 1 2 1 1 0 0	HB 3 3 6 4 3 7 4 6 9	3 0 0 0 0 0 2	0 0 0 1 0 1 3 0 0		
16 Pitchers PERALTA, F. HADER, J. URIAS, J. BASSITT, C. BRAULT, S. DAVIES, Z. GARRETT, A. PEACOCK, B. COVEY, D. GIBSON, K. MAY, T.	WA WA WA WA WA WA WA WA WA	TCBA TCBA TCBA TCBA TCBA TCBA TCBA TCBA	SUF	2/9 4.3 .0 .6 5.7 3.0 4.3 .0 4.8 5.4 5.4 .0	R/9 2.57 4.31 3.60 3.75 4.66 4.72 4.45 5.06 5.16 6.17 6.00	ERA 2.30 3.30 3.49 3.68 4.10 4.13 4.16 4.42 4.50 5.26 5.43	BF/9 37.6 38.1 37.1 36.1 40.1 39.0 39.1 38.8 41.6 39.9 38.4	BR/9 11.0 10.5 10.7 9.9 13.5 11.7 12.6 12.3 15.0 13.4 10.7	H/9 7.1 7.6 7.2 6.8 9.5 8.6 7.6 8.8 10.4 9.7 7.3	3.7 2.4 3.1 2.7 3.6 2.9 4.0 3.2 4.0 3.2 3.4 1.8	SO/9 11.9 10.1 10.5 9.5 7.3 7.0 12.2 7.9 7.6 9.4 10.4	HR/9 .55 1.29 1.80 1.02 1.21 1.88 .86 1.44 .55 1.82 1.43	ERPT 23.5 8.0 8.6 12.1 3.8 6.0 2.0 .3 4 -15.9 -6.8	OBA .213 .221 .217 .207 .270 .242 .228 .250 .288 .272 .217	BF 409 265 330 569 431 727 272 430 379 790 269	BR 120 73 95 156 145 218 88 136 137 265 75	IBB 2 4 1 0 1 2 1 1 0 0	HB 3 3 6 4 3 7 4 6 9 0	3 0 0 0 0 0 2	0 0 0 1 0 1 3 0 0 0		
16 Pitchers PERALTA, F. HADER, J. URIAS, J. BASSITT, C. BRAULT, S. DAVIES, Z. GARRETT, A. PEACOCK, B. COVEY, D. GIBSON, K. MAY, T. CHAVEZ, J.	WA WA WA WA WA WA WA WA WA WA	TCBA TCBA TCBA TCBA TCBA TCBA TCBA TCBA	SUF	9/9 4.3 .0 .6 5.7 3.0 4.3 .0 4.3 .0 4.3 .0 4.3 .0 4.3 .0 4.3 .0 4.3 .0 1.3 .0 .0 .0	R/9 2.57 4.31 3.60 3.75 4.66 4.72 4.45 5.06 5.16 6.17 6.00 6.52	ERA 2.30 3.30 3.49 3.68 4.10 4.13 4.16 4.42 4.50 5.26 5.43 5.76	BF/9 37.6 38.1 37.1 36.1 40.1 39.0 39.1 38.8 41.6 39.9 38.4 41.1	BR/9 11.0 10.5 10.7 9.9 13.5 11.7 12.6 12.3 15.0 13.4 10.7 13.7	H/9 7.1 7.6 7.2 6.8 9.5 8.6 7.6 8.8 10.4 9.7 7.3 11.5	3.7 2.4 3.1 2.7 3.6 2.9 4.0 3.2 4.0 3.2 3.4 1.8 4.9	SO/9 11.9 10.1 10.5 9.5 7.3 7.0 12.2 7.9 7.6 9.4 10.4 8.3	HR/9 .55 1.29 1.80 1.02 1.21 1.88 .86 1.44 .55 1.82 1.43 1.97	ERPT 23.5 8.0 8.6 12.1 3.8 6.0 2.0 .3 -4 -15.9 -6.8 -8.6	OBA .213 .221 .217 .207 .270 .242 .228 .250 .288 .272 .217 .303	BF 409 265 330 569 431 727 272 430 379 790 269 271	BR 120 73 95 156 145 218 88 136 137 265 75 90	IBB 2 4 1 0 1 2 1 1 0 0	HB 3 3 6 4 3 7 4 6 9 0 2	3 0 0 0 0 0 2	0 0 0 1 0 1 3 0 0 0		
16 Pitchers PERALTA, F. HADER, J. URIAS, J. BASSITT, C. BRAULT, S. DAVIES, Z. GARRETT, A. PEACOCK, B. COVEY, D. GIBSON, K. MAY, T. CHAVEZ, J. BURNES, C.	WA WA WA WA WA WA WA WA WA WA WA	TCBA TCBA TCBA TCBA TCBA TCBA TCBA TCBA	SUF	P/9	R/9 2.57 4.31 3.60 3.75 4.66 4.72 4.45 5.06 5.16 6.17 6.00 6.52 8.71	ERA 2.30 3.30 3.49 3.68 4.10 4.13 4.16 4.42 4.50 5.26 5.43 5.76 6.10	BF/9 37.6 38.1 37.1 36.1 40.1 39.0 39.1 38.8 41.6 39.9 38.4 41.1 43.8	BR/9 11.0 10.5 10.7 9.9 13.5 11.7 12.6 12.3 15.0 13.4 10.7 13.7 16.8	H/9 7.1 7.6 7.2 6.8 9.5 8.6 7.6 8.8 10.4 9.7 7.3 11.5 11.9	3.7 2.4 3.1 2.7 3.6 2.9 4.0 3.2 4.0 3.2 3.4 1.8 4.9 3.9	SO/9 11.9 10.1 10.5 9.5 7.3 7.0 12.2 7.9 7.6 9.4 10.4 8.3 11.3	HR/9 .55 1.29 1.80 1.02 1.21 1.88 .86 1.44 .55 1.82 1.43 1.97 3.19	ERPT 23.5 8.0 8.6 12.1 3.8 6.0 2.0 .3 4 -15.9 -6.8 -8.6 -5.7	OBA .213 .221 .217 .207 .270 .242 .228 .250 .288 .250 .288 .272 .217 .303 .315	BF 409 265 330 569 431 727 272 430 379 790 269 271 151	BR 120 73 95 156 145 218 88 136 137 265 75 90 58	IBB 2 4 1 0 1 2 1 1 0 0 5 4 1	HB 3 3 6 4 3 7 4 6 9 0 2	3 0 0 0 0 0 2	0 0 0 1 0 1 3 0 0 0		
16 Pitchers PERALTA, F. HADER, J. URIAS, J. BASSITT, C. BRAULT, S. DAVIES, Z. GARRETT, A. PEACOCK, B. COVEY, D. GIBSON, K. MAY, T. CHAVEZ, J. BURNES, C. DEVENSKI, C.	WA WA WA WA WA WA WA WA WA WA WA WA	TCBA TCBA TCBA TCBA TCBA TCBA TCBA TCBA	SUF	P/9 5.7 3.0 4.3 5.4	R/9 2.57 4.31 3.60 3.75 4.66 4.72 4.45 5.06 5.16 6.17 6.00 6.52 8.71 6.83	ERA 2.30 3.49 3.68 4.10 4.13 4.16 4.42 4.50 5.26 5.43 5.76 6.10 6.22	BF/9 37.6 38.1 37.1 36.1 40.1 39.0 39.1 38.8 41.6 39.9 38.4 41.1 43.8 43.5	BR/9 11.0 10.5 10.7 9.9 13.5 11.7 12.6 12.3 15.0 13.4 10.7 13.7 16.8 17.4	H/9 7.1 7.6 7.2 6.8 9.5 8.6 7.6 8.8 10.4 9.7 7.3 11.5 11.9 12.9	3.7 2.4 3.1 2.7 3.6 2.9 4.0 3.2 4.0 3.2 3.4 1.8 4.9 3.9 4.3	SO/9 11.9 10.1 10.5 9.5 7.3 7.0 12.2 7.9 7.6 9.4 10.4 8.3 11.3 8.2	HR/9 .55 1.29 1.80 1.02 1.21 1.88 .86 1.44 .55 1.82 1.43 1.97 3.19 2.43	ERPT 23.5 8.0 8.6 12.1 3.8 6.0 2.0 .3 4 -15.9 -6.8 -8.6 -5.7 -11.6	OBA .213 .221 .217 .207 .270 .242 .228 .250 .288 .272 .217 .303 .315 .339	BF 409 265 330 569 431 727 272 430 379 790 269 271 151 287	BR 120 73 95 156 145 218 88 136 137 265 75 90 58 115	IBB 2 4 1 0 1 2 1 1 0 0 5 4 1 2	HB 3 3 6 4 3 7 4 6 9 0 2 0 4	3 0 0 0 0 0 2	0 0 0 1 0 1 3 0 0 0	GIBSO	EFER DELANS DAY

Whit Merrifield had two games this season where he hit three doubles and one home run. He added a single for a 5-hit afternoon on June 8 in Innisfree and had the 4-hit day on June 18 against Rapidan



Kyle Schwarber hit three (3) grand slams for the Freemen this year. Grayson Greiner, Mitch Haniger, Matt Thaiss and pitcher Kyle Gibson also hit grand slams.



HORSESHOE BAY POLOS 2020 Opening Day Starting Lineup

\$

1-Fernando Tatis, SS
2-Willie Calhoun, LF
3-Ian Desmond, RF
4-Vladimir Guerrero, 3B
5-Rougned Odor, 2B
6-Matt Adams, 1B
7-Kevin Pillar, CF
8-Matt Wieters, C
9-Julio Teheran, P

Scott Brown 3351 Gingham Court Chino Hills, CA 91709 scott@vickreybrown.com

JUE LICHTNIN

P-TCBA20 - Horses	hoe B	ay Polos	- Player I	Batting														-	<u>ع</u> ا	3	24	0		TEFES
36 Players		Lg	AVG	G	AB	R	Н	2B	3B	HR	TB	RBI	SO	BB	ASB	SB	CS	SBP	GDP		1	100		
TORO, A.	HO	TCBA	.333	30	45	5	15	2	3	1	26	8	9	6	3	0	3	.0	2	100	- A	1	100	10.00
CALHOUN, W.	HO	TCBA	.288	73	170	23	49	12	0	6	79	26	21	14	0	0	0	-	3	100		12	1	
GUERRERO, V.	HO	TCBA	.284	135	476	56	135	30	2	17	220	69	81	44	1	1	0	100.0	12	1.57				
TATIS, F.	HO	TCBA	.283	91	318	51	90	16	5	16	164	30	89	31	37	32	5	86.5	1	1.8	-		0	
LONG, S.	HO	TCBA	.278	73	169	24	47	19	2	8	94	17	49	22	8	5	3	62.5	1		100	AL VS	100	1
MARGEVICIUS, N.	HO	TCBA	.263	37	57	3	15	0	0	0	15	5	16	1	0	0	0		0			140	XNK	
CRAWFORD, J.	HO	TCBA	.259	91	294	40	76	16	3	9	125	29	60	38	9	5	4	55.6	2			1.130		10
WIETERS, M.	MI	TCBA	.250	19	36	6	9	0	0	3	18	6	7	4	0	0	0	÷.	1		- 14			
HASELEY, A.	HO	TCBA	.244	97	246	23	60	18	0	1	81	19	54	10	4	4	0	100.0	2			The		
HEREDIA, G.	HO	TCBA	.244	63	123	15	30	6	0	6	54	14	33	8	0	0	0	-	2					
SANTANA, D.	HO	TCBA	.243	103	354	54	86	22	2	18	166	41	134	45	7	6	1	85.7	5			1 1	100	_
PILLAR, K.	HO	TCBA	.236	158	605	71	143	40	2	18	241	61	99	20	35	25	10	71.4	11					1000
SLATER, A.	HO	TCBA	.235	54	98	8	23	6	0	4	41	9	38	14	0	0	0	-	3	200				
PROFAR, J.	HO	TCBA	.222	81	207	32	46	12	0	8	82	27	32	21	15	11	4	73.3	3	10	\sim			PENINGDAY
ADAMS, M.	HO	TCBA	.221	114	357	44	79	15	0	23	163	60	136	23	0	0	0	2	6	192		MA SHA		V
DELMONICO, N.	HO	TCBA	.217	19	46	4	10	3	0	0	13	2	14	6	0	0	0	(E)	0			наивнер О	intin	90
ODOR, R.	HO	TCBA	.208	122	385	58	80	24	0	24	176	69	114	39	18	9	9	50.0	3	6.	-	IS PANSIAS	1.0	and the second second
DESMOND, I.	HO	TCBA	.207	90	334	42	69	20	1	10	121	29	102	28	3	1	2	33.3	10	Ľ		Steel Head of Low	STREET.	Same in
MALDONADO, M.	HO	TCBA	.194	96	289	23	56	13	0	8	93	25	99	29	1	0	1	.0	8		MAT	IANAL	¢.	
BUCHHOLZ, C.	HO	TCBA	.194	33	62	4	12	2	1	1	19	4	18	3	0	0	0	-	1		NA	IONAL	3 🜈	2
REYNOLDS, M.	HO	TCBA	.189	98	217	19	41	12	0	4	65	16	98	27	1	1	0	100.0	4		2.00	-	-	
PERALTA, W.	HO	TCBA	.176	49	17	0	3	0	0	0	3	1	5	3	0	0	0	-	0		1	A YR	123	
COLLINS, Z.	HO	TCBA	.171	92	175	20	30	8	1	7	61	17	85	37	2	1	1	50.0	1		STATE OF	111 m	1.05	2
RODRIGUEZ, D.	HO	TCBA	.169	33	59	4	10	0	0	0	10	1	30	1	0	0	0	-	0				-	The second
SHAW, T.	HO	TCBA	.144	76	125	11	18	3	0	4	33	15	40	13	0	0	0	-	2			1 7 1	1	a mar
SANCHEZ, A.	HO	TCBA	.136	25	44	1	6	2	0	0	8	2	16	3	0	0	0	-	0		100	10	00	1
GAVIGLIO, S.	HO	TCBA	.133	60	15	1	2	0	0	0	2	1	4	1	0	0	0		0		140 - C	2		- Annual Inc.
AGRAZAL, D.	HO	TCBA	.115	16	26	0	3	0	0	0	3	0	12	0	0	0	0	-	0				- Alla	
ALEXANDER, T.	HO	TCBA	.091	11	22	1	2	0	0	0	2	1	6	1	0	0	0		0			-		_ \
STASSI, M.			.069	10	29	1	2	0	0	0	2	0	16	2	0	0	0	2	0					
HILDENBERGER, T.	HO	TCBA	.048	43	21	0	1	0	0	0	1	0	9	0	0	0	0		0					8a - 1
FONT, W.	HO	TCBA	.000	46	11	0	0	0	0	0	0	0	5	1	0	0	0	-	0		Concerning Street			W. Sand
TEHERAN, J.	MI	TCBA	.000	7	13	0	0	0	0	0	0	0	3	0	0	0	0	-	0		1 Back	100		a second
MARTIN, B.	HO	TCBA	.000	52	9	0	0	0	0	0	0	0	1	0	0	0	0	-	1			1 3	1	A REALIZED
MUNOZ, A.	HO	TCBA	.000	21	3	1	0	0	0	0	0	0	1	0	0	0	0	-	0			1		Messell.
BARRACLOUGH, K.	HO	TCBA	.000	37	1	0	0	0	0	0	0	0	1	0	0	0	0	100	0		11 11	Adam		-
Horseshoe Bay Polos			.229	2255	5458	645	1248	301	22	196	2181	604	1537	495	144	101	43	70.1	84	. ~	Mall	Haam		IST BASE

U-TCBA20 - Horses	hoe B	ay Polos	- Player	Batting											[
36 Players	Tm	Lq	AVG	OBP	SLG	OPS	150	SECA	ТА	RCON	RC	RC/G	PA	IBB	нвр	SH	SF
TORO, A.	HO	TCBA	.333	.412	.578	.990	.244	.311	.914	2.9	8.6	6.7	51	0	0	0	
CALHOUN, W.	HO	TCBA	.288	.341	.465	.805	.176	.259	.750	6.6	26.8	5.8	185	2	Ő	Ō	1
GUERRERO, V.	HO	TCBA	.284	.343	.462	.805	.179	.273	.751	19.0	74.5	5.7	522	0	0	0	2
TATIS, F.	HO	TCBA	.283	.349	.516	.865	.233	.415	.979	25.2	62.5	7.2	352	6	2	0	1
LONG, S.	HO	TCBA	.278	.361	.556	.917	.278	.420	.960	13.2	34.8	7.5	191	0	0	0	0
MARGEVICIUS, N.	но	TCBA	.263	.271	.263	.534	.000	.018	.381	-3.3	4.5	2.6	62	0	0	3	1
CRAWFORD, J.	но	TCBA	.259	.342	.425	.768	.167	.299	.750	7.7	44.8	5.4	333	0	0	0	1
WIETERS, M.	MI	TCBA	.250	.325	.500	.825	.250	.361	.786	1.5	5.6	5.4	40	1	0	0	0
HASELEY, A.	HO	TCBA	.244	.281	.329	.610	.085	.142	.521	-6.3	23.8	3.4	260	0	3	0	1
HEREDIA, G.	HO	TCBA	.244	.306	.439	.745	.195	.260	.684	1.9	16.5	4.7	134	0	3	0	0
SANTANA, D.	HO	TCBA	.243	.328	.469	.796	.226	.367	.792	14.1	56.6	5.6	401	1	0	0	1
PILLAR, K.	HO	TCBA	.236	.267	.398	.665	.162	.220	.605	-8.0	61.1	3.4	634	1	6	0	2
SLATER, A.	HO	TCBA	.235	.342	.418	.760	.184	.327	.731	2.9	14.2	4.9	114	1	2	0	0
PROFAR, J.	HO	TCBA	.222	.294	.396	.691	.174	.309	.685	.7	24.9	4.0	231	0	1	0	2
ADAMS, M.	HO	TCBA	.221	.271	.457	.727	.235	.300	.662	1.8	43.3	4.1	384	3	2	0	2
DELMONICO, N.	HO	TCBA	.217	.308	.283	.590	.065	.196	.528	-1.4	4.5	3.4	52	0	0	0	0
ODOR, R.	HO	TCBA	.208	.285	.457	.742	.249	.351	.716	2.4	49.3	4.2	428	1	3	0	1
DESMOND, I.	HO	TCBA	.207	.269	.362	.632	.156	.237	.545	-9.1	30.6	3.0	364	1	1	0	1
MALDONADO, M.	HO	TCBA	.194	.273	.322	.595	.128	.225	.517	-10.6	24.9	2.8	322	2	3	0	1
BUCHHOLZ, C.	HO	TCBA	.194	.231	.306	.537	.113	.161	.431	-3.8	4.6	2.1	73	0	0	8	0
REYNOLDS, M.	HO	TCBA	.189	.280	.300	.580	.111	.240	.522	-7.8	19.4	2.9	246	0	1	0	1
PERALTA, W.	HO	TCBA	.176	.300	.176	.476	.000	.176	.429	-1.1	1.3	2.2	22	0	0	2	0
COLLINS, Z.	HO	TCBA	.171	.318	.349	.666	.177	.389	.680	3	22.1	4.0	216	2	1	1	1
RODRIGUEZ, D.	HO	TCBA	.169	.183	.169	.353	.000	.017	.224	-7.3	2.6	1.1	74	0	0	14	0
SHAW, T.	HO	TCBA	.144	.225	.264	.489	.120	.224	.431	-9.1	8.1	1.9	142	0	1	0	3
SANCHEZ, A.	HO	TCBA	.136	.191	.182	.373	.045	.114	.289	-5.1	2.1	1.2	54	0	0	7	0
GAVIGLIO, S.	HO	TCBA	.133	.188	.133	.321	.000	.067	.231	-2.0	.5	.9	17	0	0	1	0
AGRAZAL, D.	HO	TCBA	.115	.115	.115	.231	.000	.000	.130	-4.4	.4	.5	28	0	0	2	0
ALEXANDER, T.	HO	TCBA	.091	.130	.091	.221	.000	.045	.150	-3.8	.4	.5	25	0	0	2	0
STASSI, M.			.069	.129	.069	.198	.000	.069	.148	-5.2	.3	.3	31	0	0	0	0
HILDENBERGER, T.	HO	TCBA	.048	.048	.048	.095	.000	.000	.050	-4.5	.0	.1	21	0	0	0	0
FONT, W.	но	TCBA	.000	.083	.000	.083	.000	.091	.091	-2.4	.1	.1	13	0	0	1	0
TEHERAN, J.	м	TCBA	.000	.000	.000	.000	.000	.000	.000	-3.3	.0	.0	13	0	0	0	0
MARTIN, B.	но	TCBA	.000	.000	.000	.000	.000	.000	.000	-2.3	1	1	10	0	0	1	0
MUNOZ, A.	но	TCBA	.000	.000	.000	.000	.000	.000	.000	8	.0	.0	4	0	0	1	0
BARRACLOUGH, K.	HO	TCBA	.000	.000	.000	.000	.000	.000	.000	3	.0	.0	1	0	0	0	0
Horseshoe Bay Polos			.229	.295	.400	.695	.171	.272	.647	-2.1	652.4	4.0	6050	21	29	43	22

P U-TCBA20 - Horsesh	noe B	av Polos	- Plave	Pitc	hina																	23	`			
17 Pitchers	Tm		w	L	РСТ	r sv	ERA	G	GS	CG	SHO	QS	IP	Р	н	RE	ER HR	so so	0	BB		Ĩ				
COLLINS, Z.	HO	TCBA	0	0		- 0		1	0	0	0	0	1.0		2		0 0		0	0			and and	A Casella M	DAX	E LAVS
MUNOZ, A.	HO	TCBA	1	1	.500	1 4	3.29	21	0	0	0	0	27.1			12 1	10 2	2 34	4	10				And the second s	(Jane	IE JAYS
ALEXANDER, T.	HO	TCBA	4	2	.667			11	10	2	1	5	69.2				30 6			10						
MARTIN, B.	HO	TCBA	1	5	.167	7	4.82	52	3	0	0	0	74.2				40 11			18				5	130	
RODRIGUEZ, D.	HO	TCBA	7	17	.292			33	33	4	2	10	200.2				20 36			75				V		
AGRAZAL, D.	HO	TCBA	2	10	.167	7 0		16	15	0	0	4	82.2				52 15			20						
BUCHHOLZ, C.	HO	TCBA		15	.375	5 0		33	31	7	1	8	196.1		/6 1	155 13	130 44	1 167	1	57						
SANCHEZ, A.	HO	TCBA	6	17	.261	1 0		25	25	3	0	10	146.2	.2 17	12 1	102 9	98 22	2 137	1	75						100
GAVIGLIO, S.	HO	TCBA	2	13	.133		6.16	60	2	2	0	1	99.1				68 25			35				The state	191	
MARGEVICIUS, N.	HO	TCBA	3	14	.176			37	24	1	0	5	168.0				117 53			45				1 27		
PERALTA, W.	HO	TCBA	3	4	.429	1	6.31	49	1	1	0	0	82.2				58 17			40					ALL THE	
HILDENBERGER, T.	HO	TCBA	1	6	.143			43	4	3	0	0	82.1				58 16			47						All s
TORO, A.	HO	TCBA	0	0	-		6.75		0	0	0	0	1.1		1		1 1		0	1					100	
TEHERAN, J.	MI	TCBA	0	3	.000	0 0		7	7	0	0	1	37.1			33 2	29 8			31				- The second		
FONT, W.	HO	TCBA	3	6	.333			46	5	0	0	2	82.1				67 26	6 (A)		35						
BARRACLOUGH, K.	HO	TCBA	1	4	.200			37	0	0	0	0	40.2				36 11			25					1	
REYNOLDS, M.	HO	TCBA	0	2	.000			4	2	2	0	0	22.1				20 6			10				A.		A REAL ST
Horseshoe Bay Polos			43 1	119	.265			476	162	25	4	46	1415.1				34 299			534					ALC: N	Aller
17 Pitchers	Tm	Lg	SUP/9	19	R/9 E	ERA	BF/9	BR/9	H/9	BB/9) SO/9	19 H	IR/9 EF	ERPT	OBA	BF	BR	IBB	HB	B WP	вк			lenner (e		A PARTIE
COLLINS, Z.	HO	TCBA			.00		45.0	18.0	18.0	.0			.00	.5	.400	5		0	0					Store -		ALLEY MADE
MUNOZ, A.	НО	TCBA					36.2	8.2	6.3	2.0				3.5	.192	110		4	0	0		927	21	0 11	and the second	All THE BURGENE
ALEXANDER, T.	НО	TCBA	3.9				37.1	11.1	9.3	1.2			.78	4.5	.271	287		1	5			1 9	slay	y Buchho	stz.	PITCHE
MARTIN, B.	но	TCBA					39.9	12.9	11.2	1.4					.301	331		6	2	2 3			1972	-	100	
RODRIGUEZ, D.	но	TCBA	4.1			5.38	40.5	14.3	10.8	3.3				-20.7	.296	904		2	4		1	A		1995	- An	
AGRAZAL, D.	НО	TCBA	3.5			5.66	40.1	13.3	10.9	2.2				-11.1	.292	368		0	2		1	1				277
BUCHHOLZ, C.	HO	TCBA	4.6			5.96	42.1	15.5	12.7	2.5				-32.8	.326	919		3	9		1	1				A STREET
SANCHEZ, A.	HO	TCBA	3.6				41.2	15.2	10.6	4.5				-25.4	.295	671		2	3	1 D. 1	ſ	5				TAL IST
GAVIGLIO, S.	HO	TCBA				6.16	40.0	13.4	9.9	3.0				-18.8	.275	441		2	6	S 1.5	1				- 5	
MARGEVICIUS, N.	HO	TCBA	3.6			6.27	42.3	15.3	12.8	2.1				-33.8	.329	790		6	9	9 0	0	5				WHAT IN
PERALTA, W.	HO	TCBA				6.31	41.5	14.4	10.5	3.6				-17.1	.287	381		7	3	21 I.S. 1.	1 N N N N N N N N N N N N N N N N N N N		3		STONE	
HILDENBERGER, T.	HO	TCBA				6.34	43.1	17.4	12.5	4.3				-17.2	.339	394		8	6		0	5	1		ALV	
TORO, A.	HO	TCBA				6.75	40.5	13.5	6.8	6.8			6.75	3	.200	6		0	0			-				CE.
TEHERAN, J.	MI	TCBA	4.1				42.9	16.6	9.2	7.5				-10.5	.266	178		0	0	0	5	5				and the first
FONT, W.	HO	TCBA	1.3			7.32	43.4	16.4	12.4	3.5				-26.2	.323	397		3	5	5 3	0	5				
BARRACLOUGH, K.	HO	TCBA					43.8	16.6	11.1	5.1				-15.9	.298	198		2	2			-			A	12
REYNOLDS, M.	НО	TCBA	2.4			8.06	44.7	17.3	12.9	3.6				-8.9	.327	111		1	2	1	0	-				141
Horseshoe Bay Polos			2.8				41.3	14.7	11.2		_			233.5	.303	6491		47	58	3 22		_				
																						Y				



Division

anto

these for the second second



EDINBURGH SCOTSMEN 2020 Opening Day Starting Lineup 1-Nick Markakis, LF 2-Avisail Garcia, CF 3-Ozzie Albies, 2B 4-Francisco Lindor, SS 5-Michael Conforto, RF 6-Luke Voit, 1B 7-Mike Moustakas, 3B 8-JT Realmuto, C 9-Mike Clevinger, P



James (and Walt) MacEachern

921 Evergreen Road Severn, MD 21144 (410) 245-2364 JamesMac84@gmail.com



😭 U-TCBA20 - Edinbu	irah So	otsmen -	Player F	Batting															0	times
	ignos	o controll		Jucting																Contraction of the second
32 Players	Tm	Lg	AVG	G	AB	R	н	2B	3B	HR	TB	RBI	SO	BB	ASB	SB	CS	SBP	GDP	
BRITTON, Z.	ES	TCBA	1.000	60	2	1	2	0	0	1	5	3	0	0	0	0	0	-	0	
SUAREZ, R.	ES	TCBA	1.000	38	1	0	1	0	0	0	1	0	0	0	0	0	0		0	
BUCHTER, R.	ES	TCBA	.333	48	3	0	1	0	0	0	1	2	1	0	0	0	0		0	
SUZUKI, K.	ES	TCBA	.318	45	110	18	35	3	0	11	71	22	17	5	0	0	0		6	
LINDOR, F.	ES	TCBA	.313	145	581	97	182	41	3	28	313	125	98	36	23	21	2	91.3	7	
ALBIES, O.	ES	TCBA	.303	162	637	123	193	48	4	36	357	93	156	74	14	10	4	71.4	8	
MARKAKIS, N.	ES	TCBA	.292	118	384	69	112	31	1	16	193	54	62	48	1	1	0	100.0	3	
HOSMER, E.	ES	TCBA	.278	117	389	46	108	25	0	13	172	52	98	29	0	0	0	-	3	
BENINTENDI, A.	ES	TCBA	.277	109	274	36	76	18	3	5	115	29	76	22	7	3	4	42.9	7	R. D. D. Present
CONFORTO, M.	ES	TCBA	.274	155	543	101	149	25	2	36	286	113	143	91	5	3	2	60.0	7	
REALMUTO, J.	ES	TCBA	.268	140	555	95	149	45	1	18	250	65	138	37	6	5	1	83.3	13	3
VOIT, L.	ES	TCBA	.255	82	220	28	56	9	1	9	94	30	70	35	0	0	0	9	2	
MOUSTAKAS, M.	ES	TCBA	.249	129	453	60	113	30	2	25	222	96	115	43	1	1	0	100.0	10	
GARCIA, A.	ES	TCBA	.236	119	420	56	99	12	1	16	161	40	102	31	9	7	2	77.8	7	44
WYNNS, A.	ES	TCBA	.235	8	17	0	4	0	0	0	4	2	2	0	0	0	0	- E	1	
GREINKE, Z.	ES	TCBA	.229	35	96	12	22	4	3	8	56	14	27	3	0	0	0	÷.	1	
HERNANDEZ, E.	ES	TCBA	.206	74	180	23	37	3	0	8	64	16	49	15	0	0	0	-	1	
LUGO, D.	ES	TCBA	.206	75	180	19	37	10	0	3	56	15	51	6	0	0	0	2	5	
CLEVINGER, M.	ES	TCBA	.196	23	46	4	9	1	1	0	12	2	16	6	0	0	0	a	0	
PINEDA, M.	ES	TCBA	.193	27	57	4	11	3	0	0	14	1	19	0	0	0	0		0	
BRADLEY, J.	ES	TCBA	.179	103	240	26	43	12	2	7	80	16	72	21	3	3	0	100.0	3	
SABATHIA, C.	ES	TCBA	.167	24	18	1	3	0	0	0	3	2	10	1	0	0	0	÷.	0	MICHAEL CONFORTO
EFLIN, Z.	ES	TCBA	.151	27	53	3	8	2	0	0	10	3	24	0	0	0	0	-	0	in 1990 - 19900 - 19900 - 19900 - 1990 - 1990 - 1990 - 1990 - 1990 - 1990 - 1990 - 199
RODRIGUEZ, R.	ES	TCBA	.143	8	7	1	1	1	0	0	2	1	2	0	0	0	0	5	0	
CORBIN, P.	ES	TCBA	.116	34	69	4	8	2	0	0	10	1	32	5	0	0	0		1	Strength Co
GLASNOW, T.	ES	TCBA	.000	7	14	0	0	0	0	0	0	0	9	1	0	0	0	-	0	
RONDON, H.	ES	TCBA	.000	20	6	0	0	0	0	0	0	0	4	0	0	0	0	-	0	
NEWBERRY, J.	ES	TCBA	.000	4	1	1	0	0	0	0	0	0	0	0	0	0	0		0	
SHAFER, J.	ES	TCBA	.000	9	1	0	0	0	0	0	0	0	1	0	0	0	0	÷	0	
BASS, A.	ES	TCBA	.000	40	1	0	0	0	0	0	0	0	0	0	0	0	0	9	0	
SMITH, W.	ES	TCBA	.000	45	1	0	0	0	0	0	0	0	1	0	0	0	0		0	
WITTGREN, N.	ES	TCBA	.000	65	1	0	0	0	0	0	0	0	0		0	0	0	-	0	
Edinburgh Scotsmen			.262	2095	5560	828	1459	325	24	240	2552	797	1395	509	69	54	15	78.3	85	

Ē

😭 U-TCBA20 - Edinbu	irgh S	cotsmen	- Player [Batting												-][
32 Players	Tm	Lg	AVG	OBP	SLG	OPS	ISO	SECA	ТА	RCON	RC	RC/G	PA	IBB	HBP	SH	SF
BRITTON, Z.	ES	TCBA	1.000	1.000	2.500	3.500	1.500	1.500		1.9	5.0	-	2	0	0	0	0
SUAREZ, R.	ES	TCBA	1.000	1.000	1.000	2.000	.000	.000		.5	1.0	-	1	0	0	0	0
BUCHTER, R.	ES	TCBA	.333	.333	.333	.667	.000	.000	.500	0	.3	4.5	3	0	0	0	0
SUZUKI, K.	ES	TCBA	.318	.359	.645	1.004	.327	.373	.963	11.0	22.4	7.5	118	0	2	0	0
LINDOR, F.	ES	TCBA	.313	.354	.539	.893	.225	.320	.914	43.9	114.0	7.5	624	2	3	0	4
ALBIES, O.	ES	TCBA	.303	.378	.560	.938	.257	.383	.974	56.2	138.0	8.2	717	1	3	0	1
MARKAKIS, N.	ES	TCBA	.292	.368	.503	.870	.211	.339	.880	25.8	74.8	7.3	435	1	0	0	3
HOSMER, E.	ES	TCBA	.278	.329	.442	.771	.165	.239	.711	10.1	57.8	5.5	420	2	1	0	1
BENINTENDI, A.	ES	TCBA	.277	.337	.420	.756	.142	.219	.684	4.7	37.1	4.8	300	0	3	0	1
CONFORTO, M.	ES	TCBA	.274	.385	.527	.912	.252	.422	.965	46.2	116.9	7.8	647	2	9	0	3
REALMUTO, J.	ES	TCBA	.268	.316	.450	.767	.182	.256	.702	13.9	77.4	4.9	598	0	3	0	3
VOIT, L.	ES	TCBA	.255	.376	.427	.803	.173	.332	.831	11.4	39.2	6.3	266	0	9	0	2
MOUSTAKAS, M.	ES	TCBA	.249	.319	.490	.809	.241	.338	.771	17.6	70.1	5.4	502	4	4	0	2
GARCIA, A.	ES	TCBA	.236	.291	.383	.675	.148	.233	.609	-3.2	47.0	3.8	453	0	2	0	0
WYNNS, A.	ES	TCBA	.235	.235	.235	.471	.000	.000	.286	-1.4	.7	1.4	17	0	0	0	0
GREINKE, Z.	ES	TCBA	.229	.250	.583	.833	.354	.385	.787	3.2	13.7	4.7	103	0	0	3	1
HERNANDEZ, E.	ES	TCBA	.206	.267	.356	.622	.150	.233	.549	-5.2	17.7	3.3	196	2	0	1	0
LUGO, D.	ES	TCBA	.206	.235	.311	.546	.106	.139	.426	-10.2	12.1	2.2	188	0	1	0	0
CLEVINGER, M.	ES	TCBA	.196	.283	.261	.544	.065	.196	.486	-2.2	4.1	2.8	55	0	0	2	1
PINEDA, M.	ES	TCBA	.193	.193	.246	.439	.053	.053	.304	-5.4	3.3	1.5	70	0	0	13	0
BRADLEY, J.	ES	TCBA	.179	.248	.333	.581	.154	.254	.525	-9.5	20.7	2.8	263	0	1	1	0
SABATHIA, C.	ES	TCBA	.167	.211	.167	.377	.000	.056	.267	-2.0	.8	1.3	20	0	0	1	0
EFLIN, Z.	ES	TCBA	.151	.151	.189	.340	.038	.038	.222	-6.9	1.7	.9	57	0	0	4	0
RODRIGUEZ, R.	ES	TCBA	.143	.143	.286	.429	.143	.143	.333	7	.3	1.3	7	0	0	0	0
CORBIN, P.	ES	TCBA	.116	.176	.145	.321	.029	.101	.242	-9.2	2.4	.9	85	0	0	11	0
GLASNOW, T.	ES	TCBA	.000	.067	.000	.067	.000	.071	.071	-3.2	.1	.1	17	0	0	2	0
RONDON, H.	ES	TCBA	.000	.000	.000	.000	.000	.000	.000	-1.5	.0	.0	6	0	0	0	0
NEWBERRY, J.	ES	TCBA	.000	.000	.000	.000	.000	.000	.000	3	.0	.0	3	0	0	2	0
SHAFER, J.	ES	TCBA	.000	.000	.000	.000	.000	.000	.000	3	.0	.0	2	0	0	1	0
BASS, A.	ES	TCBA	.000	.000	.000	.000	.000	.000	.000	3	.0	.0	1	0	0	0	0
SMITH, W.	ES	TCBA	.000	.000	.000	.000	.000	.000	.000	3	.0	.0	1	0	0	0	0
WITTGREN, N.	ES	TCBA	.000	.000	.000	.000	.000	.000	.000	3	.0	.0	1	0	0	0	0
Edinburgh Scotsmen			.262	.328	.459	.787	.197	.295	.751	184.1	851.1	5.4	6178	14	41	41	22

U-ICBA20 - Edinbu	irgn So	totsmen	- Player I	Pitch	ing													(1 V			
17 Pitchers	Tm	Lg	w	ř.	РСТ	sv	ERA	G	GS	CG	SHO	QS	IP	н	R	ER	HR	so	BB		1		. 1
BRITTON, Z.	ES	TCBA	1	4	.200	29	1.66	60			0	0	59.2	25	11	11	4	46	28		Ц		- A0
GLASNOW, T.	ES	TCBA	4	2	.667	0	1.68	7	7	1	õ	7	48.1	23	10	9	6	60	7				
SUAREZ, R.	ES	TCBA	2	0	1.000		1.90	38	0	0	õ	0	42.2	35	10	9	3	47	9			and the	
WITTGREN, N.	ES	TCBA	4	ž	.571		2.24	65	ŏ	õ	ŏ	Ő	68.1	43	18	17	10	81	14				
SMITH, W.	ES	TCBA	1	3	.250		2.35	45	ŏ	Ő	ŏ	ő	46.0	31	18	12	9	65	10			HOM	A.,
CLEVINGER, M.	ES	TCBA	12	9	.571	0	2.63	23	23	õ	õ	17	144.0	93	44	42	18	167	44			Sp	1
NEWBERRY, J.	ES	TCBA	1	õ	1.000	1	2.70	4	0	0	0	0	10.0	8	3	3	2	8	3			500	a 6
GREINKE, Z.	ES	TCBA	24	5	.828		2.76	35	34	6	4	24	250.2	166	83	77	28	222	34			Pi	
SHAFER, J.	ES	TCBA	2	0	1.000		2.81	9	0	0	0	0	16.0	13	5	5	2	18	4		100	8 1 1 C	1
CORBIN, P.	ES	TCBA	21	7	.750		3.00	34	34	1	1	23	228.0	160	85	76	26	231	78			Contraction of the second	AN
BASS, A.	ES	TCBA	5	0	1.000		3.09	40	0	0	0	0	43.2	34	18	15	5	38	15			and the	1
PINEDA, M.	ES	TCBA	14	5	.737	0	3.48	27	26	1	1	15	170.2	141	72	66	23	159	52			1.44	
RONDON, H.	ES	TCBA	1	1	.500	0	3.82	20	2	1	1	1	30.2	30	13	13	3	28	14			100 March 100 Ma	
EFLIN, Z.	ES	TCBA	12	7	.632	0	4.09	27	25	0	0	12	151.2	140	69	69	22	121	41				
BUCHTER, R.	ES	TCBA	1	2	.333	3	4.36	48	0	0	0	0	43.1	44	21	21	5	42	19				
RODRIGUEZ, R.	ES	TCBA	0	1	.000	2	6.65	8	1	0	0	0	23.0	23	17	17	8	18	10				
SABATHIA, C.	ES	TCBA	2	6	.250	1	7.49	24	10	0	0	2	69.2	90	67	58	21	73	32				
Edinburgh Scotsmen			107	55	.660	53	3.24	514	162	10	7	101	1446.1	1099	564	520	195	1424	414		ZA	REINKE	
																					10	COVES 2" ACTIVE 200 WIN INTCHER IN 4	I VICTORY
17 Pitchers	Tm	Lg	SUP/9	R	/9 EF	A BR	-/9	BR/9	H/9	BB/9	SO/9	HR/9	ERPT	OBA	BF		BR	IBB H	IB WP	BK		time O a	
BRITTON, Z.	ES	TCBA	.0	1.0	66 1.	66 34	4.5	7.8	3.8	4.1	6.9	.60	18.5	.126	229)	52	1	0 2	0			No. of Lot
GLASNOW, T.	ES	TCBA	4.3	1.8	BG 1.	68 3 3	3.3	5.6	4.3	1.3	11.2	1.12			179)	30	0	0 1	0		and the second s	1
SUAREZ, R.	ES	TCBA	.0	2.1	11 1.	90 37	7.3	9.1	7.4	1.5	9.9	.63	12.1	.211	177		43	2	1 1	0			
WITTGREN, N.	ES	TCBA	.0	2.:	37 2.3		4.2	7.4	5.7	1.7	10.7	1.32			260		56	1	0 0	0		C In	
SMITH, W.	ES	TCBA	.0	3.			5.2	8.0	6.1	2.0	12.7	1.76			180		41	0	0 2	0		(10)	- N
CLEVINGER, M.	ES	TCBA	4.8	2.7			5.1	8.8	5.8	2.7	10.4	1.13			561		41	1	5 0	0			
NEWBERRY, J.	ES	TCBA	.0	1.000	1997 - 1997 - 1997 - 1997 - 1997 - 1997 - 1997 - 1997 - 1997 - 1997 - 1997 - 1997 - 1997 - 1997 - 1997 - 1997 -		6.0	10.8	7.2	2.7	7.2				40		12	0	1 0	0		A REAL	
GREINKE, Z.	ES	TCBA	5.3				3.9	7.5	6.0	1.2	8.0				944		210	0	10 1	1			
SHAFER, J.	ES	TCBA	.0				6.0	9.6	7.3	2.3	10.1	1.13			64		17	0	0 0	0			
CORBIN, P.	ES	TCBA	5.3				5.0	9.8	6.3	3.1	9.1	1.03			911		249	0	11 0	0		All and	
BASS, A.	ES	TCBA	.0				5.9	9.9	7.0	2.9	7.8			A. 515-0.55	179		48	1	0 1	0			
PINEDA, M.	ES	TCBA	6.6				6.6	10.4	7.4	2.7	8.4	1.000			694		97	0	4 1	0			
RONDON, H.	ES	TCBA	1.2		1000		9.0	12.6	8.8	3.8	8.2			1000	133		43	1	0 0	0			N.C.
EFLIN, Z.	ES	TCBA	5.9				7.4	11.3	8.3	2.4	7.2				630		90	0	9 2	0			
BUCHTER, R.	ES	TCBA	.0				9.3	12.9	9.1	3.7	8.7				189		62	1	0 0	0			
RODRIGUEZ, R.	ES	TCBA	1.6				9.9	13.3	9.0	3.9	7.0				102		34	0	1 0	0			(0)
SABATHIA, C.	ES	TCBA	3.2				1.9	15.9	11.6	4.1	9.4		-23.5		324		23	0	1 0	0			40
Edinburgh Scotsmen			4.0	3.	51 3.	24 30	6.1	9.6	6.8	2.5	8.9	1.21	195.9	.208	5796	5 15	648	8 4	43 11	1	~		

Zack Greinke 1-hit the Ironmen, 1-0, on May 21. Hunter Renfroe got the only hit, while Mike Moustakas drove in the winning run

> On July 30, Greinke 1-hit the Hedgehogs, 2-0, in Hilton Head. Hunter Dozier singled against him

Kurt Suzuki played only nine of the eleven innings in a 10-7 loss to Farmington on August 3, but still hit 3 home runs and drove in six. Patrick Corbin twice struck out 14 hitters, and once struck out 13 batters in a game All four of the Scotsmen grand slams were hit at home this year. The slugging quartet consisted of Ozzie Albies, Mike Moustakas, Michael Conforto and Eric Hosmer









GUNPOWDER IRONMEN

2020 Opening Day Starting Lineup 1-DJ LeMahieu, 2B 2-Xander Bogaerts, SS 3-Corey Dickerson, LF 4-Trey Mancini, CF 5-Rafael Devers, 3B 6-Christian Vazquez, C 7-Mitch Moreland, 1B 8-Dwight Smith, RF 9-E Rodriguez, P



Walt MacEachern

16

14105 Fox Manor Lane Phoenix, MD 21131 (410) 592-2745 waltermac@aol.com

😭 U-TCBA20 - Gunpo	owder	Ironmen	- Player	Batting																2
33 Players	Tm	Lg	AVG	G	AB	R	Н	2B	3B	HR	TB	RBI	SO	BB	ASB	SB	CS	SBP	GDP	
NIDO, T.	GU	TCBA	.348	17	46	5	16	2	0	3	27	11	13	2	0	0	0	-	1	5
HAND, B.	GU	TCBA	.333	63	3	0	1	1	0	0	2	0	0	0	0	0	0	-	0	
BOGAERTS, X.	GU	TCBA	.317	146	565	102	179	50	0	31	322	83	120	66	7	6	1	85.7	7	AT BO
MOLINA, Y.	GU	TCBA	.301	57	206	28	62	14	0	5	91	32	28	12	1	1	0	100.0	3	2NoP-91
MARQUEZ, G.	GU	TCBA	.290	31	62	7	18	9	1	0	29	7	13	1	0	0	0	2	2	
DEVERS, R.	GU	TCBA	.283	151	597	87	169	47	2	26	298	81	137	33	5	2	3	40.0	7	
MANCINI, T.	GU	TCBA	.271	159	616	97	167	34	3	40	327	112	159	56	0	0	0	Э(12	
RENGIFO, L.	GU	TCBA	.271	63	133	17	36	9	2	2	55	11	48	20	0	0	0	2 - E	0	8
ALBERTO, H.	GU	TCBA	.270	88	237	29	64	12	0	7	97	29	34	6	0	0	0	-	2	
BAUERS, J.	GU	TCBA	.268	44	112	16	30	6	1	4	50	16	24	20	0	0	0	÷.	2	
CAVE, J.	GU	TCBA	.260	80	146	28	38	6	0	10	74	22	53	7	0	0	0	-	2	BB
SMITH, D.	GU	TCBA	.259	91	197	25	51	12	4	7	92	21	47	12	1	1	0	100.0	2	
CRON, C.	GU	TCBA	.251	69	187	28	47	11	0	6	76	26	38	14	0	0	0	-	5	
DICKERSON, C.	GU	TCBA	.251	82	295	40	74	28	2	8	130	38	66	11	1	1	0	100.0	4	
CUTHBERT, C.	GU	TCBA	.250	33	96	13	24	3	0	3	36	10	16	14	0	0	0		3	
TAYLOR, J.	GU	TCBA	.250	41	4	0	1	0	0	0	1	0	2	0	0	0	0	8	0	
LeMAHIEU, D.	GU	TCBA	.247	133	519	68	128	28	1	12	194	45	86	36	10	6	4	60.0	9	
MORELAND, M.	GU	TCBA	.243	110	276	37	67	19	0	15	131	37	76	44	0	0	0	÷	7	-
GAMEL, B.	GU	TCBA	.242	100	281	38	68	17	0	5	100	24	90	27	4	3	1	75.0	1	10FAS
VAZQUEZ, C.	GU	TCBA	.232	110	380	37	88	15	0	16	151	46	86	16	2	1	1	50.0	9	and the second
RENFROE, H.	GU	TCBA	.222	112	320	42	71	16	2	24	163	54	107	32	0	0	0	-	4	and a state
WEAVER, L.	GU	TCBA	.200	15	20	1	4	0	0	1	7	2	9	2	0	0	0	9	0	10 -20
THORNTON, T.	GU	TCBA	.175	32	57	2	10	2	1	0	14	2	21	2	0	0	0	-	2	12/11/0
CAMARGO, J.	GU	TCBA	.161	45	93	8	15	6	0	3	30	9	17	6	0	0	0	-	4	9
CHIRINOS, Y.	GU	TCBA	.159	27	44	2	7	0	0	0	7	2	10	3	0	0	0		1	
SMYLY, D.	GU	TCBA	.158	18	19	1	3	0	0	0	3	1	11	2	0	0	0	-	0	
BARRIA, J.	GU	TCBA	.148	28	27	0	4	1	0	0	5	1	6	2	0	0	0	-	3	2
CIMBER, A.	GU	TCBA	.143	44	7	2	1	1	0	0	2	0	1	1	0	0	0	÷	0	1 and a start
RODRIGUEZ, E.	GU	TCBA	.118	35	76	1	9	1	0	0	10	1	23	3	0	0	0	4	2	
CESSA, L.	GU	TCBA	.111	58	9	2	1	0	0	0	1	2	4	0	0	0	0	-	0	a second y
EICKHOFF, J.	GU	TCBA	.042	15	24	0	1	0	0	0	1	1	13	1	0	0	0	-	1	ALC: NO.
SUERO, W.	GU	TCBA	.000	65	7	0	0	0	0	0	0	0	3	0	0	0	0		0	MANCIN
PAGAN, E.	GU	TCBA	.000	60	3	0	0	0	0	0	0	0	1	1	0	0	0		0	OF
Gunpowder Ironmen			.257	2222	5664	763	1454	350	19	228	2526	726	1362	452	31	21	10	67.7	95	~

😭 U-TCBA20 - Gunpov	wder /	Ironmen	- Player	Batting													
33 Players	Tm	Lg	AVG	OBP	SLG	OPS	ISO	SECA	TA	RCON	RC	RC/G	PA	IBB	HBP	SH	SF
NIDO, T.	GU	TCBA	.348	.375	.587	.962	.239	.283	.935			8.4	48	1	0	0	0
HAND, B.	GU	TCBA	.333	.333	.667	1.000	.333	.333	1.000			9.0	3	0	0	0	0
BOGAERTS, X.	GU	TCBA	.317	.387	.570	.957	.253	.379	1.000	55.0	128.4	8.8	633	1	0	0	2
MOLINA, Y.	GU	TCBA	.301	.341	.442	.783	.141	.204	.721	6.9	31.6	5.7	223	1	2	0	3
MARQUEZ, G.	GU	TCBA	.290	.297	.468	.765	.177	.194	.652	1.2	8.0	4.3	67	0	0	3	1
DEVERS, R.	GU	TCBA	.283	.322	.499	.821	.216	.270	.767	23.0		5.8	637	4	3	0	4
MANCINI, T.	GU	TCBA	.271	.328	.531	.859	.260	.351	.833	34.2	107.4	6.2	682	4	1	0	9
RENGIFO, L.	GU	TCBA	.271	.370	.414	.784	.143	.293	.784	5.3	22.4	6.2	154	0	1	0	0
ALBERTO, H.	GU	TCBA	.270	.286	.409	.695	.139	.165	.589	-1.2	27.6	4.2	245	0	0	0	2
BAUERS, J.	GU	TCBA	.268	.393	.446	.839	.179	.357	.869	7.3	21.0	6.8	135	1	3	0	0
CAVE, J.	GU	TCBA	.260	.314	.507	.821	.247	.295	.782	5.9	23.4	5.7	159	1	5	0	1
SMITH, D.	GU	TCBA	.259	.305	.467	.772	.208	.274	.716	4.5	28.3	5.1	211	1	1	1	0
CRON, C.	GU	TCBA	.251	.322	.406	.729	.155	.230	.669	2.9	24.8	4.5	211	0	7	0	3
DICKERSON, C.	GU	TCBA	.251	.278	.441	.718	.190	.231	.631	.9	35.3	4.2	306	0	0	0	0
CUTHBERT, C.	GU	TCBA	.250	.348	.375	.723	.125	.271	.680	1.8	13.0	4.6	112	0	1	0	1
TAYLOR, J.	GU	TCBA	.250	.250	.250	.500	.000	.000	.333	3	.3	2.3	4	0	0	0	0
LeMAHIEU, D.	GU	TCBA	.247	.295	.374	.669	.127	.200	.587	-5.9	56.6	3.8	559	0	1	0	3
MORELAND, M.	GU	TCBA	.243	.346	.475	.820	.232	.391	.810	13.7	46.2	5.8	321	1	0	0	1
GAMEL, B.	GU	TCBA	.242	.315	.356	.671	.114	.217	.619	-1.3	33.8	4.2	312	0	3	1	0
VAZQUEZ, C.	GU	TCBA	.232	.262	.397	.659	.166	.208	.556	-7.4	36.9	3.3	397	1	0	0	1
RENFROE, H.	GU	TCBA	.222	.294	.509	.803	.288	.388	.775	10.4	48.5	5.2	354	1	1	0	1
WEAVER, L.	GU	TCBA	.200	.273	.350	.623	.150	.250	.563	6	2.1	3.2	24	0	0	2	0
THORNTON, T.	GU	TCBA	.175	.203	.246	.449	.070	.105	.327	-5.3	2.5	1.4	59	0	0	0	0
CAMARGO, J.	GU	TCBA	.161	.212	.323	.535	.161	.226	.439	-5.8	5.4	1.8	99	0	0	0	0
CHIRINOS, Y.	GU	TCBA	.159	.213	.159	.372	.000	.068	.263	-5.0	1.9	1.1	54	0	0	7	0
SMYLY, D.	GU	TCBA	.158	.238	.158	.396	.000	.105	.313	-2.0	.8	1.4	21	0	0	0	0
BARRIA, J.	GU	TCBA	.148	.207	.185	.392	.037	.111	.269	-2.9	.7	.6	32	0	0	3	0
CIMBER, A.	GU	TCBA	.143	.250	.286	.536	.143	.286	.500	4	.6	2.5	8	0	0	0	0
RODRIGUEZ, E.	GU	TCBA	.118	.163	.132	.294	.013	.053	.203	-10.9	1.9	.7	88	0	1	8	0
CESSA, L.	GU	TCBA	.111	.111	.111	.222	.000	.000	.125	-1.5	.2	.5	10	0	0	1	0
EICKHOFF, J.	GU	TCBA	.042	.080	.042	.122	.000	.042	.083	-5.0	.1	.1	26	0	0	1	0
SUERO, W.	GU	TCBA	.000	.000	.000	.000	.000	.000	.000			.0	10	0	0	3	0
PAGAN, E.	GU	TCBA	.000	.250	.000	.250	.000	.333	.333	4	.1	.6	4	0	0	0	0
Gunpowder Ironmen			.257	.313	.446	.759	.189	.271	.702	119.7	793.4	4.9	6208	17	30	30	32

																		-		_	and the second second	and the second se	
😰 U-TCBA20 - Gunpo	wder I	ronmen	Player Pi	tching																	396	1 1	Ples
15 Pitchers	Tm	Lg	<u>W</u> L	PCT	SV	ERA		GS	CG S	HO QS	IP		R	ER	HR	SO	BB	-	-				
HAND, B.	GU	TCBA	3 3		7	2.26	63	0	0	0 0	67.2		23	17	7	82	18	100	1	-		0	
PAGAN, E.	GU	TCBA	53	.625	21	2.71	60	0	0	0 0	66.1	37	24	20	10	76	24	distant.	1.		- 11	-	100
WEAVER, L.	GU	TCBA	4 5	.444	0	3.69	15	11	0	0 7	70.2		30	29	10	75	16			2.F	839	5	
CHIRINOS, Y.	GU	TCBA	98	.529	0	3.91	27	22	2	1 14	147.1	136	69	64	16	118	47	64		1 miles	Ban	100	
RODRIGUEZ, E.	GU	TCBA	15 15	.500	0	4.03	35	35	6	1 19	234.1	193	117	105	35	195	76	30	1	1 Arres	-	1000	
SUERO, W.	GU	TCBA	3 3	.500	0	4.20	65	0	0	0 0	79.1	84	40	37	14	89	28	2.2		Sec.	11	1 1 1 1 1	
MARQUEZ, G.	GU	TCBA	97	.563	0	4.24	31	29	1	1 15	182.2	177	97	86	34	160	60			-	11	1.1	
THORNTON, T.	GU	TCBA	9 12	.429	0	4.29	32	25	2	0 11	167.2	196	91	80	28	171	55	-		-	til	Acres 11	
TAYLOR, J.	GU	TCBA	2 1	.667	4	4.86	41	1	0	0 0	53.2	45	33	29	14	60	23	100	F	1	-	a second	
EICKHOFF, J.	GU	TCBA	2 6	.250	0	5.40	15	11	0	0 6	70.0	81	45	42	14	91	22	100	1	-	1 mar	1000	
CESSA, L.	GU	TCBA	53	.625	2	5.61	58	0	0	0 0	78.2	83	58	49	18	82	47			2	12	-	
BARRIA, J.	GU	TCBA	6 6	.500	0	5.87	28	17	0	0 4	104.1	132	78	68	29	110	41	1	NE.	_	M.		
CIMBER, A.	GU	TCBA	2 4	.333	1	6.02	44	0	0	0 0	61.1	64	42	41	13	54	25	1	1		V	1	2
SMYLY, D.	GU	TCBA	2 10		1	11.97	18	11	0	0 1	61.2	99	89	82	21	67	45					J.A	
GAMEL, B.	GU	TCBA	0 0	-	0	40.50	1	0	0	0 0	1.1	4	6	6	2	1	2	DO	I'S L	210	1112	77A4	
Gunpowder Ironmen																	500		P During the		A Carl Day	for the second	Sec. 1
ourpowder nonmen			76 86	.469	36	4.70	533	162	11	3 77	1447.0	1445	842	755	265	1431	529	EDI	JARI	00			1000
ounpowder nonmen			76 86	.469	36	4.70	533	162	11	3 11	1447.0	1445	842	755	265	1431	529	EDI	JARI	0	PIBO	SCONTINUES	SOX
15 Pitchers	Tm	Lg	76 86 SUP/9	.469 R/9	36 ERA	4.70 BF/9	533 BR/9	162 H/9		3 77 SO/9		1445 ERPT	842 OBA	BF	265 BR	1431 	529 HB	WP	BK	00	P : BO	SCOMUNE	SOR
	Tm GU	Lg TCBA																		00	PEBO	aconano	
15 Pitchers			SUP/9	R/9	ERA	BF/9	BR/9	H/9	BB/9 2.3	SO/9	HR/9	ERPT	OBA	BF	BR	IBB	НВ	WP		NO ten		BIOLOGICAL ST	
15 Pitchers HAND, B.	GU	TCBA	<u>SUP/9</u> .0	R/9 3.06	ERA 2.26	BF/9 36.0	BR/9 8.9	H/9 6.4	BB/9 2.3 3.1	SO/9 10.9	HR/9 .93	ERPT 16.5	OBA .194	BF 271	BR 67	IBB	НВ	WP 0		DO In	PEBO		
15 Pitchers HAND, B. PAGAN, E.	GU GU	TCBA TCBA	SUP/9 .0 .0	R/9 3.06 3.26	ERA 2.26 2.71	BF/9 36.0 34.7	BR/9 8.9 8.3	H/9 6.4 5.0	BB/9 2.3 3.1 2.0	SO/9 10.9 10.3	HR/9 .93 1.36	ERPT 16.5 12.8	OBA .194 .164	BF 271 256	BR 67 61	<u>IBB</u> 1 1	<u>HB</u> 2 1	WP 0					
15 Pitchers HAND, B. PAGAN, E. WEAVER, L.	GU GU GU	TCBA TCBA TCBA	SUP/9 .0 .0 3.1	R/9 3.06 3.26 3.82	ERA 2.26 2.71 3.69	BF/9 36.0 34.7 37.6	BR/9 8.9 8.3 11.2	H/9 6.4 5.0 8.4	BB/9 2.3 3.1 2.0 2.8	SO/9 10.9 10.3 9.6	HR/9 .93 1.36 1.27	ERPT 16.5 12.8 6.0	OBA .194 .164 .248	BF 271 256 295	BR 67 61 88	<u>IBB</u> 1 1 0	<u>HB</u> 2 1 6	WP 0		DO ter			
15 Pitchers HAND, B. PAGAN, E. WEAVER, L. CHIRINOS, Y.	GU GU GU GU	TCBA TCBA TCBA TCBA	SUP/9 .0 .0 3.1 4.2	R/9 3.06 3.26 3.82 4.21	ERA 2.26 2.71 3.69 3.91	BF/9 36.0 34.7 37.6 37.6	BR/9 8.9 8.3 11.2 11.5	H/9 6.4 5.0 8.4 8.3	BB/9 2.3 3.1 2.0 2.8 2.9	SO/9 10.9 10.3 9.6 7.2	HR/9 .93 1.36 1.27 .98	ERPT 16.5 12.8 6.0 8.9	OBA .194 .164 .248 .248	BF 271 256 295 615	BR 67 61 88 188	<u>IBB</u> 1 1 0 1	HB 2 1 6 6	WP 0					
15 Pitchers HAND, B. PAGAN, E. WEAVER, L. CHIRINOS, Y. RODRIGUEZ, E.	GU GU GU GU GU	TCBA TCBA TCBA TCBA TCBA	SUP/9 .0 .0 3.1 4.2 4.3	R/9 3.06 3.26 3.82 4.21 4.49	ERA 2.26 2.71 3.69 3.91 4.03	BF/9 36.0 34.7 37.6 37.6 37.4	BR/9 8.9 8.3 11.2 11.5 10.9	H/9 6.4 5.0 8.4 8.3 7.4	BB/9 2.3 3.1 2.0 2.8 2.9	SO/9 10.9 10.3 9.6 7.2 7.5	HR/9 .93 1.36 1.27 .98 1.34	ERPT 16.5 12.8 6.0 8.9 11.0	OBA .194 .164 .248 .248 .222	BF 271 256 295 615 974	BR 67 61 88 188 285	IBB 1 1 0 1 0	HB 2 1 6 6 16	WP 0 5 0 1 3					
15 Pitchers HAND, B. PAGAN, E. WEAVER, L. CHIRINOS, Y. RODRIGUEZ, E. SUERO, W.	GU GU GU GU GU GU	TCBA TCBA TCBA TCBA TCBA TCBA	SUP/9 .0 .0 3.1 4.2 4.3 .0	R/9 3.06 3.26 3.82 4.21 4.49 4.54	ERA 2.26 2.71 3.69 3.91 4.03 4.20	BF/9 36.0 34.7 37.6 37.6 37.4 39.0	BR/9 8.9 8.3 11.2 11.5 10.9 12.4	H/9 6.4 5.0 8.4 8.3 7.4 9.5	BB/9 2.3 3.1 2.0 2.8 2.9 2.6 3.0	SO/9 10.9 10.3 9.6 7.2 7.5 10.1	HR/9 .93 1.36 1.27 .98 1.34 1.59	ERPT 16.5 12.8 6.0 8.9 11.0 2.3	OBA .194 .164 .248 .248 .222 .270	BF 271 256 295 615 974 344	BR 67 61 88 188 285 109	IBB 1 1 0 1 0 5	HB 2 1 6 6 16 2	WP 0 5 0 1 3 0	BK 0 0 1 1 0				
15 Pitchers HAND, B. PAGAN, E. WEAVER, L. CHIRINOS, Y. RODRIGUEZ, E. SUERO, W. MARQUEZ, G.	GU GU GU GU GU GU	TCBA TCBA TCBA TCBA TCBA TCBA TCBA	SUP/9 .0 3.1 4.2 4.3 .0 4.8	R/9 3.06 3.26 3.82 4.21 4.49 4.54 4.78	ERA 2.26 2.71 3.69 3.91 4.03 4.20 4.24	BF/9 36.0 34.7 37.6 37.6 37.4 39.0 38.3	BR/9 8.9 8.3 11.2 11.5 10.9 12.4 12.0	H/9 6.4 5.0 8.4 8.3 7.4 9.5 8.7	BB/9 2.3 3.1 2.0 2.8 2.9 2.6 3.0 2.9	SO/9 10.9 10.3 9.6 7.2 7.5 10.1 7.9 9.2	HR/9 .93 1.36 1.27 .98 1.34 1.59 1.68	ERPT 16.5 12.8 6.0 8.9 11.0 2.3 4.4	OBA .194 .164 .248 .248 .222 .270 .254	BF 271 256 295 615 974 344 777	BR 67 61 88 188 285 109 243	IBB 1 1 0 1 0 5 0	HB 2 1 6 6 16 2	WP 0 5 0 1 3 0	BK 0 0 1 1 0				
15 Pitchers HAND, B. PAGAN, E. WEAVER, L. CHIRINOS, Y. RODRIGUEZ, E. SUERO, W. MARQUEZ, G. THORNTON, T.	GU GU GU GU GU GU GU	TCBA TCBA TCBA TCBA TCBA TCBA TCBA TCBA	SUP/9 .0 3.1 4.2 4.3 .0 4.8 4.8	R/9 3.06 3.26 3.82 4.21 4.49 4.54 4.78 4.88	ERA 2.26 2.71 3.69 3.91 4.03 4.20 4.24 4.29	BF/9 36.0 34.7 37.6 37.6 37.4 39.0 38.3 40.3	BR/9 8.9 8.3 11.2 11.5 10.9 12.4 12.0 13.6	H/9 6.4 5.0 8.4 8.3 7.4 9.5 8.7 10.5	BB/9 2.3 3.1 2.0 2.8 2.9 2.6 3.0 2.9	SO/9 10.9 10.3 9.6 7.2 7.5 10.1 7.9 9.2	HR/9 .93 1.36 1.27 .98 1.34 1.59 1.68 1.50	ERPT 16.5 12.8 6.0 8.9 11.0 2.3 4.4 3.0	OBA .194 .164 .248 .248 .222 .270 .254 .287	BF 271 256 295 615 974 344 777 750	BR 67 61 88 188 285 109 243 254	IBB 1 1 0 1 0 5 0 1	HB 2 1 6 6 16 2 6 4	WP 0 5 0 1 3 0	BK 0 0 1 1 0				AGAN
15 Pitchers HAND, B. PAGAN, E. WEAVER, L. CHIRINOS, Y. RODRIGUEZ, E. SUERO, W. MARQUEZ, G. THORNTON, T. TAYLOR, J.	GU GU GU GU GU GU GU GU	TCBA TCBA TCBA TCBA TCBA TCBA TCBA TCBA	SUP/9 .0 3.1 4.2 4.3 .0 4.8 4.8 4.8 1.5	R/9 3.06 3.26 3.82 4.21 4.49 4.54 4.78 4.88 5.53	ERA 2.26 2.71 3.69 3.91 4.03 4.20 4.24 4.29 4.86	BF/9 36.0 34.7 37.6 37.6 37.4 39.0 38.3 40.3 38.1	BR/9 8.9 8.3 11.2 11.5 10.9 12.4 12.0 13.6 11.1	H/9 6.4 5.0 8.4 8.3 7.4 9.5 8.7 10.5 7.5	BB/9 2.3 3.1 2.0 2.8 2.9 2.6 3.0 2.9 3.2 2.7	SO/9 10.9 10.3 9.6 7.2 7.5 10.1 7.9 9.2 10.1	HR/9 .93 1.36 1.27 .98 1.34 1.59 1.68 1.50 2.35	ERPT 16.5 12.8 6.0 8.9 11.0 2.3 4.4 3.0 -2.4	OBA .194 .164 .248 .248 .222 .270 .254 .287 .228	BF 271 256 295 615 974 344 777 750 227	BR 67 61 88 188 285 109 243 254 66	IBB 1 1 0 1 0 5 0 1 4	HB 2 1 6 16 2 6 4 2	WP 0 5 0 1 3 0	BK 0 0 1 1 0				Participant and All and A
15 Pitchers HAND, B. PAGAN, E. WEAVER, L. CHIRINOS, Y. RODRIGUEZ, E. SUERO, W. MARQUEZ, G. THORNTON, T. TAYLOR, J. EICKHOFF, J.	GU GU GU GU GU GU GU GU GU	TCBA TCBA TCBA TCBA TCBA TCBA TCBA TCBA	SUP/9 .0 3.1 4.2 4.3 .0 4.8 4.8 1.5 4.6	R/9 3.06 3.26 3.82 4.21 4.49 4.54 4.78 4.88 5.53 5.79	ERA 2.26 2.71 3.69 3.91 4.03 4.20 4.24 4.29 4.86 5.40	BF/9 36.0 34.7 37.6 37.6 37.4 39.0 38.3 40.3 38.1 39.5	BR/9 8.9 8.3 11.2 11.5 10.9 12.4 12.0 13.6 11.1 13.4	H/9 6.4 5.0 8.4 8.3 7.4 9.5 8.7 10.5 7.5 10.4	BB/9 2.3 3.1 2.0 2.8 2.9 2.6 3.0 2.9 3.2 2.7	SO/9 10.9 10.3 9.6 7.2 7.5 10.1 7.9 9.2 10.1 11.7	HR/9 .93 1.36 1.27 .98 1.34 1.59 1.68 1.50 2.35 1.80	ERPT 16.5 12.8 6.0 8.9 11.0 2.3 4.4 3.0 -2.4 -7.4	OBA .194 .164 .248 .222 .270 .254 .287 .228 .286	BF 271 256 295 615 974 344 777 750 227 307	BR 67 61 88 188 285 109 243 254 66 104	IBB 1 1 0 1 0 5 0 1 4 1	HB 2 1 6 16 2 6 4 2	WP 0 5 0 1 3 0	BK 0 0 1 1 0				PAGAN
15 Pitchers HAND, B. PAGAN, E. WEAVER, L. CHIRINOS, Y. RODRIGUEZ, E. SUERO, W. MARQUEZ, G. THORNTON, T. TAYLOR, J. EICKHOFF, J. CESSA, L.	GU GU GU GU GU GU GU GU GU	TCBA TCBA TCBA TCBA TCBA TCBA TCBA TCBA	SUP/9 .0 .0 3.1 4.2 4.3 .0 4.8 4.8 1.5 4.6 .0	R/9 3.06 3.26 3.82 4.21 4.49 4.54 4.54 4.78 4.88 5.53 5.79 6.64	ERA 2.26 2.71 3.69 3.91 4.03 4.20 4.24 4.29 4.86 5.40 5.61	BF/9 36.0 34.7 37.6 37.6 37.4 39.0 38.3 40.3 38.1 39.5 41.6	BR/9 8.9 8.3 11.2 11.5 10.9 12.4 12.0 13.6 11.1 13.4 14.8	H/9 6.4 5.0 8.4 8.3 7.4 9.5 8.7 10.5 7.5 10.4 9.5	BB/9 2.3 3.1 2.0 2.8 2.9 2.6 3.0 2.9 3.2 2.7 5.1	SO/9 10.9 10.3 9.6 7.2 7.5 10.1 7.9 9.2 10.1 11.7 9.4	HR/9 .93 1.36 1.27 .98 1.34 1.59 1.68 1.50 2.35 1.80 2.06	ERPT 16.5 12.8 6.0 8.9 11.0 2.3 4.4 3.0 -2.4 -7.4 -7.4 -10.1	OBA .194 .248 .248 .222 .270 .254 .287 .228 .286 .265	BF 271 256 295 615 974 344 777 750 227 307 364	BR 67 61 88 188 285 109 243 254 66 104 129	IBB 1 1 0 1 0 5 0 1 4 1 2	HB 2 1 6 16 2 6 4 2	WP 0 5 0 1 3 0	BK 0 0 1 1 0				Participantes and
15 Pitchers HAND, B. PAGAN, E. WEAVER, L. CHIRINOS, Y. RODRIGUEZ, E. SUERO, W. MARQUEZ, G. THORNTON, T. TAYLOR, J. EICKHOFF, J. CESSA, L. BARRIA, J.	GU GU GU GU GU GU GU GU GU GU	TCBA TCBA TCBA TCBA TCBA TCBA TCBA TCBA	SUP/9 .0 3.1 4.2 4.3 .0 4.8 4.8 1.5 4.6 .0 4.7	R/9 3.06 3.26 3.82 4.21 4.49 4.54 4.78 4.88 5.53 5.79 6.64 6.73	ERA 2.26 2.71 3.69 3.91 4.03 4.20 4.24 4.29 4.86 5.40 5.61 5.87	BF/9 36.0 34.7 37.6 37.6 37.4 39.0 38.3 40.3 38.1 39.5 41.6 41.8	BR/9 8.9 8.3 11.2 11.5 10.9 12.4 12.0 13.6 11.1 13.4 14.8 15.4	H/9 6.4 5.0 8.4 8.3 7.4 9.5 8.7 10.5 7.5 10.4 9.5 11.4	BB/9 2.3 3.1 2.0 2.8 2.9 2.6 3.0 2.9 3.2 2.7 5.1 3.5	SO/9 10.9 10.3 9.6 7.2 7.5 10.1 7.9 9.2 10.1 11.7 9.4 9.5	HR/9 .93 1.36 1.27 .98 1.34 1.59 1.68 1.50 2.35 1.80 2.06 2.50	ERPT 16.5 12.8 6.0 8.9 11.0 2.3 4.4 3.0 -2.4 -7.4 -10.1 -16.4	OBA .194 .248 .248 .222 .270 .254 .287 .228 .286 .265 .304	BF 271 256 295 615 974 344 777 750 227 307 364 485	BR 67 61 88 188 285 109 243 254 66 104 129 179	IBB 1 1 0 1 0 5 0 1 4 1 2 0	HB 2 1 6 6 16 2 6 4 2 2 1 6	WP 0 5 0 1 3 0 2 1 1 0 1 1	BK 0 0 1 0 1 0 0 0 0 0 0 0				A PACING PACING Approximation
15 Pitchers HAND, B. PAGAN, E. WEAVER, L. CHIRINOS, Y. RODRIGUEZ, E. SUERO, W. MARQUEZ, G. THORNTON, T. TAYLOR, J. EICKHOFF, J. CESSA, L. BARRIA, J. CIMBER, A.	GU GU GU GU GU GU GU GU GU GU GU	TCBA TCBA TCBA TCBA TCBA TCBA TCBA TCBA	SUP/9 .0 .0 3.1 4.2 4.3 .0 4.8 4.8 1.5 4.6 .0 4.7 .0	R/9 3.06 3.26 3.82 4.21 4.49 4.54 4.78 4.88 5.53 5.79 6.64 6.73 6.16	ERA 2.26 2.71 3.69 3.91 4.03 4.20 4.24 4.29 4.86 5.40 5.61 5.87 6.02	BF/9 36.0 34.7 37.6 37.6 37.4 39.0 38.3 40.3 38.1 39.5 41.6 41.8 40.1	BR/9 8.9 8.3 11.2 11.5 10.9 12.4 12.0 13.6 11.1 13.4 14.8 15.4 12.9	H/9 6.4 5.0 8.4 9.5 8.7 10.5 7.5 10.4 9.5 11.4 9.4	BB/9 2.3 3.1 2.0 2.8 2.9 2.6 3.0 2.9 3.2 2.7 5.1 3.5 3.1 6.4	SO/9 10.9 10.3 9.6 7.2 7.5 10.1 7.9 9.2 10.1 11.7 9.4 9.5 7.9	HR/9 .93 1.36 1.27 .98 1.34 1.59 1.68 1.50 2.35 1.80 2.06 2.50 1.91	ERPT 16.5 12.8 6.0 8.9 11.0 2.3 4.4 3.0 -2.4 -7.4 -10.1 -16.4 -10.6	OBA .194 .248 .248 .222 .270 .254 .287 .228 .286 .265 .304 .262	BF 271 256 295 615 974 344 777 750 227 307 364 485 273	BR 67 61 88 188 285 109 243 254 66 104 129 179 88	IBB 1 1 0 1 0 5 0 1 4 1 2 0	HB 2 1 6 16 2 6 4 2 2 1 6 3	WP 0 5 0 1 3 0 2 1 1 0 1 1	BK 0 0 1 0 1 0 0 0 0 0 0 0 0 0				PAGA PAGA
15 Pitchers HAND, B. PAGAN, E. WEAVER, L. CHIRINOS, Y. RODRIGUEZ, E. SUERO, W. MARQUEZ, G. THORNTON, T. TAYLOR, J. EICKHOFF, J. CESSA, L. BARRIA, J. CIMBER, A. SMYLY, D.	GU GU GU GU GU GU GU GU GU GU GU GU	TCBA TCBA TCBA TCBA TCBA TCBA TCBA TCBA	SUP/9 .0 .0 3.1 4.2 4.3 .0 4.8 4.8 1.5 4.6 .0 4.7 .0 4.4	R/9 3.06 3.26 3.82 4.21 4.49 4.54 4.78 4.88 5.53 5.79 6.64 6.73 6.16 12.99	ERA 2.26 2.71 3.69 3.91 4.03 4.20 4.24 4.29 4.86 5.40 5.61 5.87 6.02 11.97	BF/9 36.0 34.7 37.6 37.6 37.4 39.0 38.3 40.3 38.1 39.5 41.6 41.8 40.1 48.5	BR/9 8.9 8.3 11.2 11.5 10.9 12.4 12.0 13.6 11.1 13.4 14.8 15.4 12.9 21.3	H/9 6.4 5.0 8.4 9.5 8.7 10.5 7.5 10.4 9.5 11.4 9.4 14.4	BB/9 2.3 3.1 2.0 2.8 2.9 2.6 3.0 2.9 3.2 2.7 5.1 3.5 3.1 6.4 13.5	SO/9 10.9 10.3 9.6 7.2 7.5 10.1 7.9 9.2 10.1 11.7 9.4 9.5 7.9 9.8	HR/9 .93 1.36 1.27 .98 1.34 1.59 1.68 1.50 2.35 1.80 2.06 2.50 1.91 3.06	ERPT 16.5 12.8 6.0 8.9 11.0 2.3 4.4 3.0 -2.4 -7.4 -10.1 -16.4 -10.6 -51.5	OBA .194 .248 .248 .222 .270 .254 .287 .288 .286 .265 .304 .262 .355	BF 271 256 295 615 974 344 777 750 227 307 364 485 273 332	BR 67 61 88 188 285 109 243 254 66 104 129 179 88	IBB 1 1 0 1 0 5 0 1 4 1 2 0	HB 2 1 6 16 2 6 4 2 2 1 6 3	WP 0 5 0 1 3 0 2 1 1 0 1 1	BK 0 0 1 0 1 0 0 0 0 0 0 0 0 0				A CONTRACTION OF A CONT

April 18, 2019 Yonny Chirinos 1-hit Arlington, walking 2 while allowing Adam Eaton the only safety. Corey Dickerson drove in the only run for the Ironmen in the 1st, 1-0.

May 11, 2019 Xander Bogaerts homered three (3) times, and drove in 7 runs, in a 15-9 loss to Rapidan


8

June 27, 2019 **Corey Dickerson had two** doubles and two home runs, driving in 7 runs in a 14-7 win in Evanston. hillies

September 19, 2019 Dwight Smith, Jr had two doubles, a triple and a home run in an 8-2 win at Silver Spring.







Not once, but twice this year, the Ironmen hit two grand slams in one game. Ben Gamel and Rafael Devers did it on Aug 21, while Trey Mancini and Christian Vazquez did it on Aug 27 vs Farmington. Mancini and Xander Bogaerts also did it on separate occasions.







INNISFREE DUKES 2020 Opening Day Starting Lineup

1-Amed Rosario, SS2-Charlie Blackmon, LF3-Juan Soto, CF4-Jose Abreu, 1B5-Gio Urshela, 3B6-Travis d'Arnaud, C7-Daniel Gordon, 2B8-Melky Cabrera, RF9-Sandy Alcantara, P

Mike Kane

105 Shaker Court North New Windsor, NY 12553 (845) 863-6041 Blarneytoo@gmail.com

🖉 🖬 | 😁 🗖 📖

35 Players	Tm	Lg	AVG	G	AB	R	н	2B	3B	HR	тв	RBI	SO	BB	ASB	SB	CS	SBP	GDP	^
PERDOMO, L.	ID	TCBA	.400	54	5	1	2	0	0	1	5	2	2	0	0	0	0	-	0	
FLORES, W.	ID	TCBA	.380	94	205	38	78	19	0	9	124	42	17	20	0	0	0	12	3	
URSHELA, G.	ID	TCBA	.336	117	453	78	152	36	2	22	258	87	98	30	1	1	0	100.0	12	
BLACKMON, C.	ID	TCBA	.333	145	624	111	208	48	8	37	383	106	112	27	0	0	0	-	7	
WISLER, M.	ID	TCBA	.333	17	6	0	2	0	0	0	2	0	3	0	0	0	0		0	
VARGAS, I.	ID	TCBA	.319	108	229	32	73	10	2	10	117	39	32	17	1	1	0	100.0	8	
CABRERA, M.	ID	TCBA	.302	91	281	34	85	18	1	7	126	38	42	9	0	0	0	54	10	
INCIARTE, E.	ID	TCBA	.299	58	77	16	23	7	2	1	37	11	17	7	2	2	0	100.0	0	
SMITH, D.	ID	TCBA	.289	102	180	33	52	13	0	15	110	38	52	21	0	0	0	-	6	
BOTE, D.	ID	TCBA	.280	106	268	36	75	16	1	12	129	47	79	30	3	3	0	100.0	8	
SOTO, J.	ID	TCBA	.276	155	573	99	158	35	3	26	277	82	146	107	12	10	2	83.3	9	
ROSARIO, A.	ID	TCBA	.272	147	650	116	177	27	8	23	289	63	140	41	30	18	12	60.0	10	
GORDON, D.	ID	TCBA	.265	111	370	45	98	11	6	5	136	32	80	17	29	25	4	86.2	3	
ABREU, J.	ID	TCBA	.256	162	648	91	166	36	0	33	301	114	145	38	0	0	0	-	30	
TURNBULL, S.	ID	TCBA	.245	31	53	4	13	2	0	0	15	9	14	4	0	0	0	-	0	
LAGARES, J.	ID	TCBA	.237	114	219	28	52	13	1	6	85	21	56	21	5	3	2	60.0	2	
KEUCHEL, D.	ID	TCBA	.222	24	45	2	10	1	0	0	11	5	23	2	0	0	0	-	0	
BEEKS, J.	ID	TCBA	.222	60	18	1	-4	0	0	0	4	0	3	2	0	0	0	12	1	
SEVERINO, P.	ID	TCBA	.210	88	272	26	57	5	0	10	92	29	77	24	2	2	0	100.0	5	
d'ARNAUD, T.	ID	TCBA	.206	131	373	45	77	19	0	13	135	38	107	24	0	0	0		3	
WHEELER, Z.	ID	TCBA	.183	33	60	9	11	2	0	1	16	4	20	2	0	0	0	-	0	
KELLER, B.	ID	TCBA	.172	32	64	4	11	0	1	1	16	6	19	2	0	0	0	19	0	
MAILE, L.	ID	TCBA	.167	5	12	0	2	0	0	0	2	2	4	2	0	0	0	12	0	
GUERRA, J.	ID	TCBA	.143	65	7	0	1	0	0	0	1	0	0	0	0	0	0	-	0	
DEMERITTE, T.	ID	TCBA	.118	17	34	2	4	2	0	0	6	3	14	2	0	0	0	-	0	
YNOA, G.	ID	TCBA	.100	10	10	0	1	0	0	0	1	0	4	1	0	0	0		0	
CHATWOOD, T.	ID	TCBA	.083	54	12	0	1	0	0	0	1	1	4	0	0	0	0		0	
ALCANTARA, S.	ID	TCBA	.036	34	56	4	2	0	0	0	2	0	33	1	0	0	0	12	1	
MARTIN, R.	ID	TCBA	.000	4	7	1	0	0	0	0	0	0	0	1	0	0	0	-	0	
BUTTREY, T.	ID	TCBA	.000	37	7	0	0	0	0	0	0	0	4	0	0	0	0	-	0	
CLAUDIO, A.	ID	TCBA	.000	43	4	0	0	0	0	0	0	0	0	0	0	0	0	-	0	
COLOME, A.	ID	TCBA	.000	52	3	0	0	0	0	0	0	0	1	0	0	0	0	-	0	
HUGHES, J.	ID	TCBA	.000	10	3	0	0	0	0	0	0	0	1	0	0	0	0	14	0	
WALDEN, M.	ID	TCBA	.000	33	2	0	0	0	0	0	0	0	1	0	0	0	0	14	0	
TOUSSAINT, T.	ID	TCBA	.000	2	2	0	0	0	0	0	0	0	1	0	0	0	0		0	
Innisfree Dukes			.273	2346	5832	856	1595	320	35	232	2681	819	1351	452	85	65	20	76.5	118	~



📂 🖬 | 🔁 🖻 🔟

35 Players	Tm	Lg	AVG	OBP	SLG	OPS	ISO	SECA	ТА	RCON	RC	RC/G	PA	IBB	HBP	SH	SF
PERDOMO, L.	ID	TCBA	.400	.400	1.000	1.400	.600	.600	1.667	1.1	2.0	18.0	5	0	0	0	0
FLORES, W.	ID	TCBA	.380	.434	.605	1.039	.224	.322	1.108	25.6	54.4	11.2	226	1	0	0	1
URSHELA, G.	ID	TCBA	.336	.382	.570	.951	.234	.302	.939	40.6	95.7	8.2	491	3	5	0	2
BLACKMON, C.	ID	TCBA	.333	.363	.614	.977	.280	.324	.983	58.1	139.0	8.7	664	3	6	0	7
WISLER, M.	ID	TCBA	.333	.333	.333	.667	.000	.000	.500	1	.7	4.5	6	0	0	0	0
VARGAS, I.	ID	TCBA	.319	.360	.511	.871	.192	.271	.823	14.4	40.7	6.5	250	0	0	0	4
CABRERA, M.	ID	TCBA	.302	.322	.448	.770	.146	.178	.660	6.7	37.5	4.8	296	2	1	0	4
INCIARTE, E.	ID	TCBA	.299	.393	.481	.874	.182	.299	.944	6.1	16.2	8.1	89	0	5	0	0
SMITH, D.	ID	TCBA	.289	.363	.611	.974	.322	.439	.978	17.4	38.5	7.8	201	0	0	0	0
BOTE, D.	ID	TCBA	.280	.351	.481	.833	.201	.325	.806	14.3	45.1	6.0	299	0	0	0	1
SOTO, J.	ID	TCBA	.276	.392	.483	.875	.208	.408	.937	45.7	117.3	7.4	689	5	5	0	4
ROSARIO, A.	ID	TCBA	.272	.314	.445	.758	.172	.245	.703	10.2	87.7	4.7	695	0	0	0	4
GORDON, D.	ID	TCBA	.265	.296	.368	.663	.103	.205	.638	4	42.9	4.1	389	0	0	0	2
ABREU, J.	ID	TCBA	.256	.315	.465	.779	.208	.267	.699	17.9	86.4	4.5	708	1	19	0	3
TURNBULL, S.	ID	TCBA	.245	.293	.283	.576	.038	.113	.475	-2.0	5.3	3.0	65	0	0	7	1
LAGARES, J.	ID	TCBA	.237	.321	.388	.709	.151	.251	.673	1.4	28.4	4.5	246	2	6	0	0
KEUCHEL, D.	ID	TCBA	.222	.271	.244	.515	.022	.067	.400	-2.8	3.4	2.4	51	0	1	3	0
BEEKS, J.	ID	TCBA	.222	.300	.222	.522	.000	.111	.400	-1.0	1.2	2.0	21	0	0	1	0
SEVERINO, P.	ID	TCBA	.210	.280	.338	.618	.129	.224	.550	-6.9	26.5	3.2	301	0	3	1	1
d'ARNAUD, T.	ID	TCBA	.206	.254	.362	.616	.155	.220	.532	-12.0	34.8	3.1	398	1	0	1	0
WHEELER, Z.	ID	TCBA	.183	.269	.267	.535	.083	.117	.469	-3.3	5.3	2.5	76	0	5	9	0
KELLER, B.	ID	TCBA	.172	.197	.250	.447	.078	.109	.340	-6.0	3.5	1.6	71	0	0	5	0
MAILE, L.	ID	TCBA	.167	.286	.167	.452	.000	.167	.400	9	.7	1.9	14	0	0	0	0
GUERRA, J.	ID	TCBA	.143	.143	.143	.286	.000	.000	.167	-1.0		.6	7	0	0	0	0
DEMERITTE, T.	ID	TCBA	.118	.184	.176	.361	.059	.118	.300	-4.0	1.3	1.2	38	0	1	0	1
YNOA, G.	ID	TCBA	.100	.182	.100	.282	.000	.100	.222	-1.5	.2	.7	11	0	0	0	0
CHATWOOD, T.	ID	TCBA	.083	.077	.083	.160	.000	.000	.091	-2.3	.1	.3	13	0	0	0	1
ALCANTARA, S.	ID	TCBA	.036	.053	.036	.088	.000	.018	.055	-12.3	.2	.1	62	0	0	5	0
MARTIN, R.	ID	TCBA	.000	.125	.000	.125	.000	.143	.143	-1.4	.0	.1	8	0	0	0	0
BUTTREY, T.	ID	TCBA	.000	.000	.000	.000	.000	.000	.000	-1.8	.0	.0	7	0	0	0	0
CLAUDIO, A.	ID	TCBA	.000	.000	.000	.000	.000	.000	.000	-1.0	.0	.0	5	0	0	0	0
COLOME, A.	ID	TCBA	.000	.000	.000	.000	.000	.000	.000	8	.0	.0	3	0	0	0	0
HUGHES, J.	ID	TCBA	.000	.000	.000	.000	.000	.000	.000	8	.0	.0	3	0	0	0	0
WALDEN, M.	ID	TCBA	.000	.000	.000	.000	.000	.000	.000	5	.0	.0	3	0	0	1	0
TOUSSAINT, T.	ID	TCBA	.000	.000	.000	.000	.000	.000	.000	5	.0	.0	2	0	0	0	0
Innisfree Dukes			.273	.330	.460	.790	.186	.271	.744	196.4	882.8	5.4	6413	18	57	33	36

🗁 🖬 | 🖷 🖻 🖽

Innisfree Dukes

_																				
	PU-TCBA20 - In	nisfree	e Dukes -	Playe	r Pito	hing												-		
	23 Pitchers	Tm	Lg	w	L	PCT	SV	ERA	G	GS	CG	SHO	QS	IP	н	R	ER	HR	SO	BB
	d'ARNAUD, T.	ID	TCBA	0	0	=	0	.00	1	0	0	0	0	1.0	0	0	0	0	0	0
	FLORES, W.	ID	TCBA	0	0	-	0	.00	1	0	0	0	0	.2	1	0	0	0	1	0
	INCIARTE, E.	ID	TCBA	0	0	-	0	.00	1	0	0	0	0	.1	0	0	0	0	0	0
	HUGHES, J.	ID	TCBA	2	0	1.000	1	2.50	10	0	0	0	0	18.0	12	5	5	1	16	3
	COLOME, A.	ID	TCBA	3	8	.273	11	3.79	52	0	0	0	0	61.2	42	28	26	8	61	37
	PERDOMO, L.	ID	TCBA	4	2	.667	6	4.32	54	0	0	0	0	73.0	71	46	35	16	63	32
	WALDEN, M.	ID	TCBA	2	4	.333	5	4.32	33	0	0	0	0	41.2	44	26	20	6	50	19
	BEEKS, J.	ID	TCBA	0	7	.000	2	4.35	60	4	0	0	1	103.1	109	53	50	11	84	50
	KEUCHEL, D.	ID	TCBA	11	7	.611	0	4.46	24	23	1	0	12	127.0	108	68	63	16	105	61
	WHEELER, Z.	ID	TCBA	11	11	.500	0	4.93	33	32	1	0	13	186.1	212	122	102	31	189	54
	CHATWOOD, T.	ID	TCBA	2	7	.222	2	4.96	54	3	0	0	1	85.1	76	51	47	18	73	53
	ALCANTARA, S.	ID	TCBA	10	11	.476	0	4.99	34	30	0	0	12	175.0	179	103	97	28	132	64
	TURNBULL, S.	ID	TCBA	11	9	.550	0	5.28	31	30	2	2	12	168.2	181	106	99	25	152	75
	GUERRA, J.	ID	TCBA	2	1	.667	2	5.61	65	0	0	0	0	85.0	82	53	53	14	81	35
	YNOA, G.	ID	TCBA	1	3	.250	2	5.61	10	4	0	0	1	33.2	42	25	21	9	31	7
	BUTTREY, T.	ID	TCBA	1	2	.333	0	5.62	37	0	0	0	0	49.2	64	37	31	10	52	27
	KELLER, B.	ID	TCBA	13	12	.520	0	6.01	32	30	0	0	14	170.2	179	119	114	25	151	93
	CLAUDIO, A.	ID	TCBA	0	3	.000	0	6.18	43	0	0	0	0	43.2	54	30	30	12	34	11
	WISLER, M.	ID	TCBA	1	0	1.000	0	6.49	17	6	0	0	0	26.1	41	20	19	9	25	5
	TOUSSAINT, T.	ID	TCBA	0	1	.000	0	9.45	2	0	0	0	0	6.2	9	7	7	2	8	3
	CABRERA, M.	ID	TCBA	0	0	7	0	16.88	2	0	0	0	0	2.2	6	7	5	3	1	5
	LAGARES, J.	ID	TCBA	0	0	-	0	31.50	2	0	0	0	0	2.0	7	7	7	2	1	1
	SMITH, D.	ID	TCBA	0	0		0	32.40	1	0	0	0	0	1.2	5	6	6	0	1	2

74 88 .457 31 5.15 599 162 4 2 66 1464.0 1524 919 837 246 1311 637

🖻 🖬 🗟 🖻 🗂

U-TCBA20 - Innisfree Dukes - Player Pitching

23 Pitchers	Tm	Lg	SUP/9	R/9	ERA	BF/9	BR/9	H/9	BB/9	SO/9	HR/9	ERPT	OBA	BF	BR	IBB	HB
d'ARNAUD, T.	ID	TCBA	.0	.00	.00	27.0	.0	.0	.0	.0	.00	.5	.000	3	0	0	0
FLORES, W.	ID	TCBA	.0	.00	.00	40.5	13.5	13.5	.0	13.5	.00	.3	.333	3	1	0	0
INCIARTE, E.	ID	TCBA	.0	.00	.00	27.0	.0	.0	.0	.0	.00	.2	.000	1	0	0	0
HUGHES, J.	ID	TCBA	.0	2.50	2.50	35.0	7.5	6.0	1.5	8.0	.50	3.9	.185	70	15	0	0
COLOME, A.	ID	TCBA	.0	4.09	3.79	38.4	10.9	6.1	4.5	8.9	1.17	4.5	.189	263	75	6	2
PERDOMO, L.	ID	TCBA	.0	5.67	4.32	40.7	12.2	8.8	3.3	7.8	1.97	1.1	.241	330	99	5	1
WALDEN, M.	ID	TCBA	.0	5.62	4.32	41.9	13.0	9.5	2.8	10.8	1.30	.6	.259	194	60	6	3
BEEKS, J.	ID	TCBA	.6	4.62	4.35	40.2	14.2	9.5	4.2	7.3	.96	1.1	.272	462	163	2	6
KEUCHEL, D.	ID	TCBA	6.4	4.82	4.46	39.3	12.2	7.7	4.3	7.4	1.13	1	.224	555	172	0	3
WHEELER, Z.	ID	TCBA	6.3	5.89	4.93	40.0	13.0	10.2	2.4	9.1	1.50	-9.8	.279	828	269	5	8
CHATWOOD, T.	ID	TCBA	1.7	5.38	4.96	40.0	12.9	8.0	4.9	7.7	1.90	-4.8	.236	379	122	7	0
ALCANTARA, S.	ID	TCBA	4.3	5.30	4.99	39.5	13.0	9.2	3.2	6.8	1.44	-10.4	.260	768	252	2	11
TURNBULL, S.	ID	TCBA	6.1	5.66	5.28	40.3	14.0	9.7	4.0	8.1	1.33	-15.5	.272	755	262	0	6
GUERRA, J.	ID	TCBA	.0	5.61	5.61	39.2	12.1	8.7	3.3	8.6	1.48	-10.9	.252	370	114	4	1
YNOA, G.	ID	TCBA	2.4	6.68	5.61	39.0	13.1	11.2	1.6	8.3	2.41	-4.3	.313	146	49	1	1
BUTTREY, T.	ID	TCBA	.0	6.70	5.62	43.5	16.3	11.6	4.5	9.4	1.81	-6.4	.308	240	90	2	1
KELLER, B.	ID	TCBA	6.0	6.28	6.01	41.3	14.6	9.4	4.8	8.0	1.32	-29.5	.266	783	276	2	6
CLAUDIO, A.	ID	TCBA	.0	6.18	6.18	39.6	13.4	11.1	2.1	7.0	2.47	-8.4	.305	192	65	1	1
WISLER, M.	ID	TCBA	2.7	6.84	6.49	42.0	15.4	14.0	1.4	8.5	3.08	-6.0	.347	123	45	1	0
TOUSSAINT, T.	ID	TCBA	.0	9.45	9.45	43.2	17.6	12.2	4.0	10.8	2.70	-3.7	.333	32	13	0	1
CABRERA, M.	ID	TCBA	.0	23.63	16.88	64.1	37.1	20.3	16.9	3.4	10.13	-3.7	.429	19	11	0	0
LAGARES, J.	ID	TCBA	.0	31.50	31.50	67.5	40.5	31.5	4.5	4.5	9.00	-6.0	.538	15	9	0	1
SMITH, D.	ID	TCBA	.0	32.40	32.40	64.8	37.8	27.0	10.8	5.4	.00	-5.2	.556	12	7	0	0
Innisfree Dukes			3.5	5.65	5.15	40.2	13.3	9.4	3.6	8.1	1.51	-112.4	.264	6543	2169	44	52

2 .

May 9, 2019 Dominic Smith hit four (4) home runs in a 16-8 victory against Highland, driving in 7 runs.

Motta

September 8, 2019 Juan Soto doubled twice and homered twice in a 11-10 victory over Gunpowder, driving in 6 runs.







Wilmer Flores, Juan Soto and Charlie Blackmon each hit a pair of grand slams this season for the Gaelics. Ender Inciarte, Gio Urshela and Jose Abreu each hit one of the nine Gaelic grand slams.







SILVER SPRING SENATORS 2020 Opening Day Starting Lineup

\$

1-Trea Turner, SS 2-Alex Verdugo, RF
3-Anthony Rendon, 3B 4-Eloy Jimenez, LF
5-Dan Vogelbach, 1B 6-Anthony Santander, CF
7-Francisco Mejia, C 8-Joe Panik, 2B
9-Jack Flaherty, P

Frank Howard

21645 Ripplemead Drive Laytonsville, MD 20882 (301) 519-1477 fdhoward@earthlink.net

😭 U-TCBA20 - Silver Sp	oring S	enators -	Player I	Batting															3 0			\sim	
36 Players	Tm	Lg	AVG	G	AB	R	Н	2B	3B	HR	ТВ	RBI	SO	BB	ASB	SB	CS	SBP	GDP		- 6	an	
BIAGINI, J.	SI	TCBA	.500	53	4	0	2	0	0	0	2	0	0	0	0	0	0	-	0		-		11
RAMIREZ, N.	SI	TCBA	.500	41	4	1	2	1	0	0	3	0	0	0	0	0	0		0				ave.
CLARKE, T.	SI	TCBA	.407	13	27	2	11	1	0	0	12	4	8	0	0	0	0	-	0	1. 2	1	1	- A STREET
HOERNER, N.	SI	TCBA	.333	43	93	11	31	3	1	4	48	17	19	1	0	0	0	-	6	A second		1. 1. 1	
HEMBREE, H.	SI	TCBA	.333	45	3	1	1	1	0	0	2	0	2	0	0	0	0		0		100	allel C	154
CABRERA, M.	SI	TCBA	.327	92	312	40	102	14	0	13	155	55	73	31	0	0	0		8			11/	(a)
MEJIA, F.	SI	TCBA	.308	82	211	31	65	10	1	8	101	43	52	14	0	0	0	-	3			11/2	9
VERDUGO, A.	SI	TCBA	.306	110	350	57	107	24	3	12	173	39	45	26	9	7	2	77.8	6			A States	
RENDON, A.	SI	TCBA	.303	144	528	109	160	37	0	32	293	93	112	75	6	4	2	66.7	15				
MAYBIN, C.	SI	TCBA	.295	117	237	48	70	15	0	8	109	31	72	37	9	9	0	100.0	2			1	1
TURNER, T.	SI	TCBA	.287	129	494	95	142	34	2	20	240	46	118	42	25	20	5	80.0	6	5-		/	-
SANTANDER, A.	SI	TCBA	.274	112	383	54	105	17	3	23	197	61	115	26	0	0	0	100	6	28	100	1-	- 1
JIMENEZ, E.	SI	TCBA	.269	129	472	73	127	20	2	32	247	96	141	35	1	1	0	100.0	16	E C	/		1
JONES, J.	SI	TCBA	.248	101	290	40	72	19	1	13	132	50	80	14	8	7	1	87.5	11		A	10	1
VILORIA, M.	SI	TCBA	.225	123	347	22	78	17	0	2	101	22	111	16	0	0	0	-	15		100	Contraction of the second	
TAYLOR, C.	SI	TCBA	.207	117	358	48	74	28	0	12	138	43	125	36	14	9	5	64.3	3	S.L.	131	11. 21	1
PANIK, J.	SI	TCBA	.206	121	446	26	92	9	2	5	120	36	68	35	5	5	0	100.0	8	8-5m	1		
McBROOM, R.	SI	TCBA	.195	89	87	6	17	1	0	0	18	9	35	2	0	0	0		2	IA .	4	1.10	5
ROBERTSON, D.	SI	TCBA	.185	54	124	18	23	6	0	3	38	10	30	12	2	1	1	50.0	5	12.1			
BUNDY, D.	SI	TCBA	.180	31	50	4	9	1	0	0	10	3	17	5	0	0	0	-	0		Y	0.5	
VOGELBACH, D.	SI	TCBA	.175	95	292	32	51	8	3	10	95	34	106	48	0	0	0	12	3	100 C		12	AT.
ALMORA, A.	SI	TCBA	.172	71	215	17	37	2	2	6	61	24	53	8	3	2	1	66.7	5	34 "	2	And I	12
PEREZ, M.	SI	TCBA	.170	17	47	7	8	3	1	0	13	8	19	8	0	0	0	1000	0	here a	100	1860	-
FLAHERTY, J.	SI	TCBA	.159	33	69	3	11	2	0	0	13	0	19	1	0	0	0		1		MIA		5.8
ANDERSON, S.	SI	TCBA	.138	15	29	Ő	4	ō	Ő	Ő	4	Ő	14	0	õ	Ő	Ő		0	Sec.	ALL IN	C	1201
GERMAN, D.	SI	TCBA	.113	25	53	5	6	0	0	1	9	1	15	2	0	0	0	-	0	1		21	480
LUCCHESI, J.	SI	TCBA	.075	29	53	3	4	0	0	0	4	1	29	7	0	0	0	1.25	0		10	EUN COL	
YAMAMOTO, J.	SI	TCBA	.000	17	26	0	0	0	0	0	0	1	10	0	0	0	0	12	1		- 1981	HUS	
HERNANDEZ, D.	SI	TCBA	.000	34	2	0	0	0	0	0	0	0	1	0	0	0	0		0		1	- Same	
KELLY, J.	SI	TCBA	.000	52	2	1	0	0	0	0	0	0	2	0	0	0	0		0		CODA.	Contract ?	
CHAPMAN, A.	SI	TCBA	-	61	0	0	0	0	0	0	0	0	0	0	0	0	0		0			× 112	
AVILAN, L.	SI	TCBA	.000	14	1	0	0	0	0	0	0	0	1	0	0	0	0		0	1950		11111	
BARNES, M.	SI	TCBA	.000	63	1	Ő	0	Ő	Ő	0	ŏ	0	0	Ő	Ő	0	0		0		1.11	AUIS	
HOLLAND, G.	SI	TCBA		29	ò	ő	0	0	ŏ	Ő	ŏ	õ	õ	0	ŏ	0	0		0			6 189	
HUDSON, D.	BT	TCBA		18	Ő	Ő	0	õ	Ő	Ő	0	0	ŏ	Ő	ŏ	Ő	0		0		- 1641		
WINGENTER, T.	SI	TCBA		37	Ő	Ő	0	0	0	0	Ő	Ő	0	Ő	ŏ	õ	õ		0		APP 1	132	
Silver Spring Senators			.252	2356	5610	754	1411	273	21	204	2338	727	1492	481	82	65	17	79.3	122				
child opining conditions				2000				2.0			2000										1111/1	VIII S	

U-TCBA20 - Silver Sp	ring S	enators	- Player E	Batting												_][
36 Players	Tm	Lg	AVG	OBP	SLG	OPS	ISO	SECA	TA	RCON	RC	RC/G	PA	IBB	HBP	SH	SF
BIAGINI, J.	SI	TCBA	.500	.500	.500	1.000	.000	.000	1.000	.4	1.0	13.5	4	0	0	0	0
RAMIREZ, N.	SI	TCBA	.500	.500	.750	1.250	.250	.250	1.500	.8	1.5	20.3	4	0	0	0	0
CLARKE, T.	SI	TCBA	.407	.407	.444	.852	.037	.037	.750	1.4	5.0	7.1	30	0	0	3	0
HOERNER, N.	SI	TCBA	.333	.337	.516	.853	.183	.194	.721	4.4	13.4	5.2	95	0	0	0	1
HEMBREE, H.	SI	TCBA	.333	.333	.667	1.000	.333	.333	1.000	.3	.7	9.0	3	0	0	0	0
CABRERA, M.	SI	TCBA	.327	.387	.497	.884	.170	.269	.858	22.0	59.9	7.3	347	0	1	1	2
MEJIA, F.	SI	TCBA	.308	.358	.479	.837	.171	.237	.792	10.5	36.5	6.6	229	0	3	0	1
VERDUGO, A.	SI	TCBA	.306	.357	.494	.851	.189	.277	.833	20.1	62.2	6.6	381	0	3	0	2
RENDON, A.	SI	TCBA	.303	.404	.555	.959	.252	.398	1.010	54.6	120.2	8.4	623	7	17	0	3
MAYBIN, C.	SI	TCBA	.295	.389	.460	.849	.165	.359	.917	18.0	47.2	7.5	275	1	0	0	1
TURNER, T.	SI	TCBA	.287	.345	.486	.830	.198	.314	.835	26.0	84.6	6.3	537	2	1	0	0
SANTANDER, A.	SI	TCBA	.274	.323	.514	.837	.240	.308	.792	17.1	63.0	6.0	412	2	2	0	1
JIMENEZ, E.	SI	TCBA	.269	.320	.523	.843	.254	.331	.792	23.0	75.1	5.5	516	2	3	0	6
JONES, J.	SI	TCBA	.248	.305	.455	.760	.207	.276	.709	7.3	38.0	4.4	315	0	10	0	1
VILORIA, M.	SI	TCBA	.225	.258	.291	.549	.066	.112	.412	-18.4	22.9	2.2	364	1	0	0	1
TAYLOR, C.	SI	TCBA	.207	.278	.385	.663	.179	.291	.627	-4.6	39.4	3.6	396	1	0	0	2
PANIK, J.	SI	TCBA	.206	.262	.269	.531	.063	.152	.442	-24.3	32.8	2.4	486	1	0	2	3
McBROOM, R.	SI	TCBA	.195	.211	.207	.418	.011	.034	.278	-8.7	3.6	1.3	90	0	0	0	1
ROBERTSON, D.	SI	TCBA	.185	.268	.306	.575	.121	.218	.495	-5.5	9.5	2.4	139	0	2	0	0
BUNDY, D.	SI	TCBA	.180	.255	.200	.455	.020	.120	.366	-4.1	3.2	1.9	59	0	0	4	0
VOGELBACH, D.	SI	TCBA	.175	.289	.325	.615	.151	.315	.586	-7.2	30.2	3.3	342	3	0	0	2
ALMORA, A.	SI	TCBA	.172	.202	.284	.486	.112	.153	.386	-17.4	11.3	1.6	224	0	0	1	0
PEREZ, M.	SI	TCBA	.170	.304	.277	.580	.106	.277	.564	-1.5	4.7	3.2	56	0	1	0	0
FLAHERTY, J.	SI	TCBA	.159	.171	.188	.360	.029	.043	.237	-8.4	2.3	1.0	75	0	0	5	0
ANDERSON, S.	SI	TCBA	.138	.138	.138	.276	.000	.000	.160	-4.4	.6	.6	30	0	0	1	0
GERMAN, D.	SI	TCBA	.113	.145	.170	.315	.057	.094	.234	-7.4	1.5	.8	57	0	0	2	0
LUCCHESI, J.	SI	TCBA	.075	.183	.075	.259	.000	.132	.224	-8.1	1.4	.7	64	0	0	4	0
YAMAMOTO, J.	SI	TCBA	.000	.000	.000	.000	.000	.000	.000	-6.5	1	1	30	0	0	3	1
HERNANDEZ, D.	SI	TCBA	.000	.000	.000	.000	.000	.000	.000	5	.0	.0	3	0	0	1	0
KELLY, J.	SI	TCBA	.000	.000	.000	.000	.000	.000	.000	5	.0	.0	3	0	0	1	0
CHAPMAN, A.	SI	TCBA		-			-			.0	.0	.0	2	0	0	2	0
AVILAN, L.	SI	TCBA	.000	.000	.000	.000	.000	.000	.000	3	.0	.0	1	0	0	0	0
BARNES, M.	SI	TCBA	.000	.000	.000	.000	.000	.000	.000	3	.0	.0	1	0	0	0	0
HOLLAND, G.	SI	TCBA	-	÷	-	-	-	-	-	.0	.0	.0	1	0	0	1	0
HUDSON, D.	вт	TCBA		-	=	-	-	-	-	.0	-	5	0	0	0	0	0
WINGENTER, T.	SI	TCBA			-		-	-	-	.0			0	0	0	0	0
Silver Spring Senators			.252	.314	.417	.731	.165	.260	.675	77.9	734.7	4.5	6194	20	43	31	28

😭 U-TCBA20 - Silver Sp	ring S	enators -	Playe	r Pito	ching													l	0			18-
19 Pitchers	Tm	Lg	w	L	PCT	sv	ERA	G	GS	CG	SHO	QS	IP	н	R	ER	HR	SO	BB			183 M 19 5
CHAPMAN, A.	SI	TCBA	4	3	.571	27	3.36	61	0	0	0	0	64.1	31	27	24	5	68	35			
FLAHERTY, J.	SI	TCBA	10	12	.455	0	3.42	33	33	3	1	20	216.0	182	93	82	36	262	54			
GERMAN, D.	SI	TCBA	10	11	.476	0	3.75	25	25	2	1	12	161.0	119	74	67	27	189	47			Sel Vi
HERNANDEZ, D.	SI	TCBA	2	0	1.000	1	3.96	34	1	0	0	0	36.1	27	21	16	3	42	15			ALC: NOTE OF
HUDSON, D.	BT	TCBA	0	1	.000	0	4.35	18	0	0	0	0	20.2	18	10	10	1	18	10			
KELLY, J.	SI	TCBA	2	1	.667	0	4.53	52	0	0	0	0	49.2		28	25	7	50	24			and the second second
LUCCHESI, J.	SI	TCBA	10	13	.435	0	4.68	29	28	1	0	11	171.1	188	107	89	34	170	69			NEW
HEMBREE, H.	SI	TCBA	2	2	.500	0	4.74	45	0	0	0	0	43.2	46		23	7	53	18			111
CLARKE, T.	SI	TCBA	5	4	.556	0	5.33	13	12	0	0	3	81.0	99	55	48	14	62	33			
RAMIREZ, N.	SI	TCBA	1	3	.250	0	5.40	41	0	0	0	0	50.0			30	5	56	15			
BARNES, M.	SI	TCBA	3	3	.500	4	5.65	63	0	0	0	0	63.2			40	9	88	42			E EA
YAMAMOTO, J.	SI	TCBA	5	7	.417	0	5.96	17	17	0	0	3	83.0			55	12	77	72			
BUNDY, D.	SI	TCBA	7	13	.350	0	6.08	31	31	0	0	7	165.2		(1) (2) (2) (3) (3) (3) (3) (3) (3) (3) (3) (3) (3	112	37	185	65			
WINGENTER, T.	SI	TCBA	2	2	.500	0	6.81	37	0	0	0	0	39.2			30	7	47	23			
ANDERSON, S.	SI	TCBA	2	9	.182	0	7.16	15	15	2	0	4	88.0		79	70	15	82	30			
BIAGINI, J.	SI	TCBA	1	3	.250	0	7.38	53	0	0	0	0	61.0			50	20	64	37			tittle a
AVILAN, L.	SI	TCBA	0	1	.000	0	7.71	14	0	0	0	0	16.1			14	2	20	6			Same A
HOLLAND, G.	SI	TCBA	3	4	.429	0	11.23	29	0	0	0	0	33.2		44	42	15	47	22			A REAL PROPERTY AND A REAL
MAYBIN, C.	SI	TCBA	0	1	.000	0	27.00	1	0	0	0	0	1.0		3	3	0	0	2			SUBMITS STATES
Silver Spring Senators			69	93	.426	32	5.17	611	162	8	2	60	1446.0	1492	950	830	256	1580	619			
19 Pitchers	Tm	Lg	SUP	/9	R/9	ERA	BF/9	BR/9	H/9	BB/	9 SC	D/9	HR/9	ERPT	OBA	BF	BR	IBB	HB	WP BK		
CHAPMAN, A.	SI	TCBA		.0	3.78	3.36	36.7	9.7	4.3	4.	9	9.5	.70	7.8	.140	262	69	0	3	2 0		
FLAHERTY, J.	SI	TCBA	3	.6	3.88	3.42	37.2	10.3	7.6	2.	2 1	0.9	1.50	24.9	.223	892	248	1	13	1 0		ARISCON AND A DATE TO A
GERMAN, D.	SI	TCBA	3	1.5	4.14	3.75	36.3	9.7	6.7	2.	6 1	0.6	1.51	12.7	.203	650	174	1	9	8 0		CHAPMAN P
HERNANDEZ, D.	SI	TCBA		.2	5.20	3.96	38.4	10.4	6.7	3.	2 1	0.4	.74	2.0	.199	155	42	2	2	1 0		
HUDSON, D.	BT	TCBA		.0	4.35	4.35	39.2	13.1	7.8	4.	4	7.8	.44	.2	.234	90	30	0	2	0 0		
KELLY, J.	SI	TCBA		.0	5.07	4.53	40.8	13.8	9.2	3.	8 !	9.1	1.27	4	.262	225	76	3	4	2 0		
LUCCHESI, J.	SI	TCBA	5	i.9	5.62	4.68	40.9	14.0	9.9	3.	6	8.9	1.79	-4.2	.274	779	266	1	10	6 0		
HEMBREE, H.	SI	TCBA		.0	5.56	4.74	39.6	13.0	9.5	3.	1 1	0.9	1.44	-1.4	.271	192	63	3	2	1 0		
CLARKE, T.	SI	TCBA	6	6.0	6.11	5.33	41.2	15.1	11.0			6.9	1.56	-7.9	.301	371	136	0	4	1 0		
RAMIREZ, N.	SI	TCBA		.0	5.58	5.40	38.2	12.8	9.9			0.1	.90	-5.3	.289	212	71	1	2	0 0		
BARNES, M.	SI	TCBA		.0	7.21	5.65	42.3	15.3	9.3				1.27	-8.5	.263	299	108	3	3	1 0		36
YAMAMOTO, J.	SI	TCBA		1.2	6.29	5.96	41.3	16.4	8.5				1.30	-13.9	.257	381	151	0	1	2 0		
BUNDY, D.	SI	TCBA		.9	7.06	6.08	40.5	14.2	10.5			0.1	2.01	-30.0	.292	745	262	0	3	2 0		
WINGENTER, T.	SI	TCBA		.0	8.85	6.81	43.3	17.0	12.0			0.7	1.59	-10.4	.321	191	75	1	0	1 0		
ANDERSON, S.	SI	TCBA		.3	8.08	7.16	42.8	16.0	12.4			8.4	1.53	-26.4	.322	418	156	0	5	3 0		
BIAGINI, J.	SI	TCBA		.0	8.41	7.38	44.7	18.3	12.1				2.95	-19.8	.317	303	124	0	5	1 0		
AVILAN, L.	SI	TCBA		.0	8.82	7.71	46.3	18.2	14.3			1.0	1.10	-5.9	.342	84	33	0	1	1 0		
HOLLAND, G.	SI	TCBA			11.76	11.23	46.5	20.3	14.4			2.6	4.01	-25.3	.358	174	76	0	0	4 0		
MAYBIN, C.	SI	TCBA		.0	27.00	27.00	63.0	36.0	18.0			.0	.00	-2.5	.400	7	4	0	0	0 0		FLAHERTY
Silver Spring Senators			3	3.0	5.91	5.17	40.0	13.5	9.3	3.	8	9.8	1.59	114.3	.264	6430	2164	16	69	37 0	~	

Tapps

TLASS TLASS TTANTS

riina R

G

May 19, 2019 Anthony Santander has two doubles and two home runs in a 10-3 victory over Highland

June 8, 2019 Domingo German no-hits Horseshoe Bay, walking two and fanning seven in a tight 1-0 ballgame. Cameron Maybin singled home Trea Turner in the 6th inning to provide the sole run.



August 10, 2019 Eloy Jimenez belts three home runs, driving in six, as the Senators pummel Hilton Head, 11-6 on the road.

 Cameron Maybin

 delivered a pinch hit

 grand slam home run

 against Gunpowder in

 a 9-4 triumph over

 Gunpowder on

 September 20, 2019





RAPIDAN RAPIDS 2020 Opening Day Starting Lineup1-Mallex Smith, CF2-Scott Kingery, SS3-Starlin Castro, 2B4-Gregory Polanco, RF5-Christian Walker, 1B6-Colin Moran, 3B7-Raimel Tapia, LF8-John Hicks, C9-Zach Plesac, P

W

Gary (and Diane) Sibley

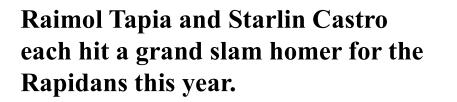
102 Creeedside DriveLocust Grove, VA(540) 972-7101gsibleyhh@gmail.com

😭 U-TCBA20 - R	apidar	n Rapids	- Player I	Batting	l.													- [3	^	
34 Players	Tm	Lg	AVG	G	AB	R	Н	2B	3B	HR	тв	RBI	SO	BB	ASB	SB	CS	SBP	GDP		190
TEPERA, R.	RI	TCBA	.333	10	3	0	1	0	0	0	1	0	1	0	0	0	0		0		
TAPIA, R.	RI	TCBA	.312	123	429	64	134	29	1	14	207	53	94	26	20	18	2	90.0	2		
MORAN, C.	RI	TCBA	.307	133	486	52	149	25	2	13	217	54	120	19	1	1	0	100.0	1		A TIME
TAYLOR, M.	RI	TCBA	.298	17	47	3	14	9	0	0	23	1	17	1	2	2	0	100.0	1		A CONTRACTOR OF A CONTRACT
KINGERY, S.	RI	TCBA	.282	127	475	68	134	34	1	31	263	83	160	19	9	6	3	66.7	5		
OSUNA, J.	RI	TCBA	.281	118	253	33	71	18	0	7	110	27	50	20	0	0	0	-	11		
WALKER, C.	RI	TCBA	.276	149	536	87	148	21	4	30	267	87	156	64	4	2	2	50.0	9		
CASTRO, S.	RI	TCBA	.269	158	657	82	177	31	4	15	261	75	127	28	9	7	2	77.8	10		
PETERS, D.	RI	TCBA	.267	28	15	2	4	1	0	0	5	4	4	0	0	0	0	-	0		
GURRIEL, L.	RI	TCBA	.265	103	325	46	86	26	2	16	164	47	82	24	14	11	3	78.6	2		M N
BARNES, A.	RI	TCBA	.255	46	94	9	24	5	0	3	38	9	28	8	2	1	1	50.0	3		The second second
ROSS, J.	RI	TCBA	.250	19	8	2	2	0	0	0	2	0	3	0	0	0	0	-	0		
POLANCO, G.	RI	TCBA	.249	66	173	26	43	6	4	8	81	27	56	9	7	3	4	42.9	4		
SOLARTE, Y.	RI	TCBA	.246	75	199	17	49	18	0	3	76	23	45	10	0	0	0	-	7		Kingery
ADRIANZA, E.	RI	TCBA	.243	89	202	22	49	6	2	1	62	14	38	17	0	0	0		4		B•J
MARISNICK, J.	RI	TCBA	.238	99	244	37	58	14	7	9	113	43	76	29	16	15	1	93.8	9		THE STREET
HICKS, J.	RI	TCBA	.226	108	297	25	67	10	0	11	110	31	87	2	0	0	0		9		1950 B
SMITH, M.	RI	TCBA	.209	136	493	64	103	13	7	4	142	23	141	39	45	32	13	71.1	4		
CASTILLO, W.	RI	TCBA	.196	90	199	14	39	7	0	7	67	21	58	26	0	0	0	100	1		
DUGGAR, S.	RI	TCBA	.194	69	139	10	27	8	0	3	44	18	41	12	1	0	1	.0	2		A NUMBER
RICHARDS, T.	RI	TCBA	.164	32	55	4	9	0	0	0	9	3	29	4	0	0	0	-	0	1	
PLESAC, Z.	RI	TCBA	.158	20	38	3	6	2	0	0	8	2	10	2	0	0	0	15	1	0.0	Ser. And
PANNONE, T.	RI	TCBA	.118	30	34	4	4	0	0	0	4	0	14	4	0	0	0	-	0	Share	
CORTES, N.	RI	TCBA	.075	34	40	2	3	0	0	1	6	1	20	3	0	0	0	-	0		
GAUSMAN, K.	RI	TCBA	.068	36	44		3	0	0	0	3	1	27 7	0	0	0	0	-	2	-	Salaria and
DESCALSO, D. FEDDE, E.	RI RI	TCBA TCBA	.059 .043	11 21	17 23	2		0	0	0		0	9	0	0	0	0	100	1		CONTRACTOR OF
KELLY, M.	RI	ТСВА	.043	32	69	0	2	0	0	0	2		100	0	0	0		-	0		
WATSON, T.	RI	ТСВА	.029	53	5	0	0	0	0	0	2	4	35	0	0	0	0		0	1.1	
TARPLEY, S.	RI	TCBA	.000	11		0	0	0	0	0	0	0	0	0	0	0	0		0	100	
ANDRIESE, M.	RI	TCBA	.000	53	2	0	0	0	0	0		0	1	0	0	0		1.5	0		
GIVENS, M.	RI	TCBA	.000	65	3	0	0	0	0	0	0	0	1	0	0	0	0		0		
COLE, A.	RI	TCBA	.000	24	2	0	0	0	0	0	0	0	1	0	0	0	0		0		
FRY, J.	RI	TCBA	.000	38	1	0	0	0	0	0	0	0	0	0	0	0	0		0	-	
Rapidan Rapids		TCDA	.251	2223	5611	679	1408	283	34	176	2287	653	1539	375	130	98	32	75.4	94		THE STATE
Rapidan Rapids			.2.51	LLLS	5011	015	1400	203	54	110	LLUI	033	1555	515	150	50	JE	13.4	54	Sec. 1	

😭 U-TCBA20 - Ra	apidan	n Rapids	- Player I	Batting													
34 Players	Tm	Lg	AVG	OBP	SLG	OPS	ISO	SECA	TA	RCON	RC	RC/G	PA	IBB	HBP	SH	SF
TEPERA, R.	RI	TCBA	.333	.333	.333	.667	.000	.000	.500	0	.3	4.5	3	0	0	0	0
TAPIA, R.	RI	TCBA	.312	.350	.483	.833	.170	.268	.839	24.3	76.3	6.8	457	3	0	0	2
MORAN, C.	RI	TCBA	.307	.339	.447	.785	.140	.181	.716	14.3	75.2	6.0	511	3	5	0	1
TAYLOR, M.	RI	TCBA	.298	.313	.489	.802	.191	.255	.765	2.2	7.1	5.6	48	0	0	0	0
KINGERY, S.	RI	TCBA	.282	.309	.554	.863	.272	.318	.828	24.3	79.9	6.1	498	1	1	0	3
OSUNA, J.	RI	TCBA	.281	.331	.435	.766	.154	.233	.674	6.5	33.8	4.7	275	0	0	0	2
WALKER, C.	RI	TCBA	.276	.356	.498	.854	.222	.341	.845	30.5	97.0	6.5	607	0	4	0	3
CASTRO, S.	RI	TCBA	.269	.300	.397	.697	.128	.178	.608	6	77.8	4.2	695	2	3	1	6
PETERS, D.	RI	TCBA	.267	.267	.333	.600	.067	.067	.455	6	1.3	3.3	15	0	0	0	0
GURRIEL, L.	RI	TCBA	.265	.315	.505	.820	.240	.338	.816	14.2	52.7	5.8	350	3	0	0	0
BARNES, A.	RI	TCBA	.255	.324	.404	.728	.149	.234	.662	1.1	11.9	4.3	105	0	2	0	1
ROSS, J.	RI	TCBA	.250	.250	.250	.500	.000	.000	.333	6	.6	2.1	10	0	0	2	0
POLANCO, G.	RI	TCBA	.249	.296	.468	.764	.220	.266	.696	1.5	21.8	4.2	186	0	3	0	1
SOLARTE, Y.	RI	TCBA	.246	.281	.382	.663	.136	.186	.548	-2.7	19.6	3.3	211	0	0	1	1
ADRIANZA, E.	RI	TCBA	.243	.320	.307	.627	.064	.149	.541	-4.0	20.4	3.5	225	2	6	0	0
MARISNICK, J.	RI	TCBA	.238	.331	.463	.794	.225	.402	.837	13.1	39.1	5.3	284	0	7	0	4
HICKS, J.	RI	TCBA	.226	.229	.370	.600	.145	.152	.469	-12.3	22.2	2.5	301	1	0	0	2
SMITH, M.	RI	TCBA	.209	.284	.288	.572	.079	.197	.555	-19.1	43.6	2.9	546	0	13	1	0
CASTILLO, W.	RI	TCBA	.196	.293	.337	.629	.141	.271	.569	-3.9	19.5	3.1	229	3	2	0	2
DUGGAR, S.	RI	TCBA	.194	.253	.317	.570	.122	.201	.487	-6.7	11.4	2.6	154	0	0	0	3
RICHARDS, T.	RI	TCBA	.164	.217	.164	.380	.000	.073	.283	-6.0	2.6	1.4	64	0	0	4	1
PLESAC, Z.	RI	TCBA	.158	.200	.211	.411	.053	.105	.303	-3.9	1.7	1.2	45	0	0	5	0
PANNONE, T.	RI	TCBA	.118	.211	.118	.328	.000	.118	.267	-4.3	1.3	1.1	41	0	0	3	0
CORTES, N.	RI	TCBA	.075	.140	.150	.290	.075	.150	.243	-5.9	1.0	.7	45	0	0	2	0
GAUSMAN, K.	RI	TCBA	.068	.068	.068	.136	.000	.000	.070	-8.9	.1	.0	45	0	0	1	0
DESCALSO, D.	RI	TCBA	.059	.360	.059	.419	.000	.471	.529	9	1.0	1.6	25	0	0	0	0
FEDDE, E.	RI	TCBA	.043	.077	.043	.120	.000	.043	.091	-4.7	.3	.3	29	0	0	3	2
KELLY, M.	RI	TCBA	.029	.028	.029	.057	.000	.000	.030	-15.8	.1	.0	74	0	0	3	2
WATSON, T.	RI	TCBA	.000	.000	.000	.000	.000	.000	.000	-1.3	.0	.0	5	0	0	0	0
TARPLEY, S.	RI	TCBA	.000	.000	.000	.000	.000	.000	.000	-1.0	.0	.0	4	0	0	0	0
ANDRIESE, M.	RI	TCBA	.000	.000	.000	.000	.000	.000	.000	5	.0	.0	3	0	0	1	0
GIVENS, M.	RI	TCBA	.000	.000	.000	.000	.000	.000	.000	8	.0	.0	3	0	0	0	0
COLE, A.	RI	TCBA	.000	.000	.000	.000	.000	.000	.000	5	.0	.0	2	0	0	0	0
FRY, J.	RI	TCBA	.000	.000	.000	.000	.000	.000	.000	3	.0	.0	1	0	0	0	0
Rapidan Rapids			.251	.301	.408	.709	.157	.235	.648	26.8	691.7	4.3	6096	18	46	27	36

U-TCBA20 - Ra	apidan	Rapids -	Player	Pitching	1															2
18 Pitchers	Tm	Lg	w	LP	CT SV	ERA	G	GS	CG	SHO	QS	IP	н	R	ER	HR	SO	BB		
GURRIEL, L.	RI	TCBA	0	0	- 0	.00	1	0	0	0	0	1.0	0	0	0	0	0	1		
SOLARTE, Y.	RI	TCBA	0	0	- 0	.00	1	0	0	0	0	.1	0	0	0	0	0	1		
PLESAC, Z.	RI	TCBA	8	5.6	15 0	4.00	20	20	1	1	11	128.1	121	65	57	18	105	57		
COLE, A.	RI	TCBA	0	2 .0	00 1	4.31	24	0	0	0	0	31.1	29	15	15	7	38	13		
WATSON, T.	RI	TCBA	1	4 .2	00 4	4.60	53	0	0	0	0	60.2	69	36	31	9	48	13		
KELLY, M.	RI	TCBA	10	18 .3	57 0	4.63	32	32	3	1	13	210.0	226	121	108	38	196	57		
PANNONE, T.	RI	TCBA	5	12 .2	94 0	4.66	30	19	1	1	8	129.1	164	77	67	18	157	40		
PETERS, D.	RI	TCBA	4	2.6	67 2	5.13	28	2	0	0	1	66.2	72	39	38	12	47	24		
FEDDE, E.	RI	TCBA	2		00 0	5.23	21	11	0	0	2	84.1	105	74	49	21	71	40		
GAUSMAN, K.	RI	TCBA	6	12 .3	33 1	5.42	36	23	0	0	8	149.1	189	101	90	27	145	37		
GIVENS, M.	RI	TCBA	1	4 .2	00 9	5.49	65	0	0	0	0	62.1	73	44	38	11	78	35		
CORTES, N.	RI	TCBA	6	8.4	29 0	5.59	34	17	2	1	5	141.2	157	91	88	34	135	50		
RICHARDS, T.	RI	TCBA	4		54 0	5.88	32	32	1	0	8	189.2	236	143	124	38	186	64		
ANDRIESE, M.	RI	TCBA	3	4 .4	29 4	7.21	53	0	0	0	0	63.2	82	54	51	12	66	35		
ROSS, J.	RI	TCBA	1		50 0	7.74	19	3	0	0	0	45.1	62	45	39	8	45	33		
FRY, J.	RI	TCBA	0	1.0	00 2	8.07	38	0	0	0	0	35.2	42	39	32	8	40	31		
TARPLEY, S.	RI	TCBA	1		i00 1	9.87	11	2	0	0	0	17.1	37	29	19	4	22	15		
TEPERA, R.	RI	TCBA	1		50 0	11.78	10	1	0	0	0	18.1	38	32	24	9	16	7		
Rapidan Rapids			53 1	109 .3	27 24	5.46	508	400	-		FC 4	ADE A	4700	1005	870	274	4205	EE0		
			55	109	21 24	5.46	506	162	8	4	56 1	435.1	1702	1005	870	274	1395	553		
	Tm	La.																	MD	RK
18 Pitchers	Tm		SUP/9	9 R/9	ERA	BF/9	BR/9	H/9	BB/9	SO/9	HR/	<u>9 EF</u>		OBA	BF	BR	IBB	НВ	WP	BK
18 Pitchers GURRIEL, L.	RI	TCBA	SUP/9	9 <u>R/9</u> 0 .00	era 0 .00	BF/9 36.0	BR/9 18.0	H/9 .0	BB/9 9.0	<u>so/9</u>	HR/	<u>/9 EF</u>	<u>RPT</u>	<u>.000</u>	BF 4	BR 2	<u>IBB</u>	<u>НВ</u>	0	0
18 Pitchers GURRIEL, L. SOLARTE, Y.	RI RI	TCBA TCBA	SUP/9	9 R/9 0 .00	e ERA 0 .00 0 .00	BF/9 36.0 54.0	BR/9 18.0 27.0	H/9 .0 .0	BB/9 9.0 27.0	<u>SO/9</u> .0	HR/ 0.0	<u>/9 EF</u> 00	<u>RPT</u> .5 .2	<u>DBA</u> .000 .000	BF 4 2	BR 2 1	1BB 0 0	HB 1 0	0 0	0 0
<u>18 Pitchers</u> GURRIEL, L. SOLARTE, Y. PLESAC, Z.	RI RI RI	TCBA TCBA TCBA	SUP/9 .0 .0 5.7	9 R/9 0 .00 0 .00 7 4.50	ERA 0 .00 0 .00 0 .00 6 4.00	BF/9 36.0 54.0 39.5	BR/9 18.0 27.0 12.6	H/9 .0 .0 8.5	BB/9 9.0 27.0 3.9	<u>SO/9</u> .0 7.4	HR/ 0.0 0.0 1.2	<u>/9 EF</u> 10 10 16	RPT (.5 .2 6.5	<u>0BA</u> .000 .000 .245	BF 4 2 563	BR 2 1 180	1BB 0 0 2	HB 1 0 4	0 0 1	0 0 0
18 Pitchers GURRIEL, L. SOLARTE, Y. PLESAC, Z. COLE, A.	RI RI RI RI	TCBA TCBA TCBA TCBA	SUP/9 .0 .0 5.7 .0	9 R/9 0 .00 0 .00 7 4.50 0 4.3	ERA 0 .00 0 .00 0 .00 6 4.00 1 4.31	BF/9 36.0 54.0 39.5 38.5	BR/9 18.0 27.0 12.6 11.5	H/9 .0 .0 8.5 8.3	BB/9 9.0 27.0 3.9 3.2	SO/9 .0 .0 7.4 10.9	HR/ 0.0 0.0 1.2 2.0	19 EF 10 10 16	<u>RPT</u> .5 .2 6.5 .5	<u>0BA</u> .000 .000 .245 .242	BF 4 2 563 134	BR 2 1 180 40	1BB 0 0 2 2	HB 1 0 4 0	0 0 1 0	0 0 0 0
18 Pitchers GURRIEL, L. SOLARTE, Y. PLESAC, Z. COLE, A. WATSON, T.	RI RI RI RI RI	TCBA TCBA TCBA TCBA TCBA	SUP/9 .0 .0 5.7 .0	$ \begin{array}{c} 9 \\ 9 \\ 0 \\ 0 \\ 0 \\ 7 \\ 4.5 \\ 0 \\ 4.3^{3} \\ 0 \\ 5.3^{4} \\ 0 5.3^{4} $	ERA 0 .00 0 .00 6 4.00 1 4.31 4 4.60	BF/9 36.0 54.0 39.5 38.5 39.0	BR/9 18.0 27.0 12.6 11.5 12.2	H/9 .0 8.5 8.3 10.2	BB/9 9.0 27.0 3.9 3.2 1.5	SO/9 .0 .0 7.4 10.9 7.1	HR/ 0 .0 1.2 2.0 1.3	79 EF 10 10 11 14	<u>RPT</u> .5 .2 6.5 .5 -1.0	DBA .000 .000 .245 .242 .286	BF 4 2 563 134 263	BR 2 1 180 40 82	IBB 0 2 2 3	HB 1 0 4 0 3	0 0 1 0 0	0 0 0 0
18 Pitchers GURRIEL, L. SOLARTE, Y. PLESAC, Z. COLE, A. WATSON, T. KELLY, M.	RI RI RI RI RI RI	TCBA TCBA TCBA TCBA TCBA TCBA	SUP/9 .0 5.7 .0 .0 3.6	$\begin{array}{c} 0 \\ 0 \\ 0 \\ 0 \\ 0 \\ 0 \\ 0 \\ 0 \\ 0 \\ 0 $	ERA 0 .00 0 .00 6 4.00 1 4.31 4 4.60 9 4.63	BF/9 36.0 54.0 39.5 38.5 39.0 38.6	BR/9 18.0 27.0 12.6 11.5 12.2 12.2	H/9 .0 8.5 8.3 10.2 9.7	BB/9 9.0 27.0 3.9 3.2 1.5 2.4	SO/9 .0 7.4 10.9 7.1 8.4	HR/ 0 .0 1.2 2.0 1.3 4 1.6	/9 EF 10 10 11 14 13	<u>RPT</u> .5 .2 6.5 .5 -1.0 -4.1	DBA .000 .000 .245 .242 .286 .273	BF 4 2 563 134 263 900	BR 2 1 180 40 82 285	IBB 0 2 2 3 2	HB 0 4 0 3 4	0 0 1 0 0	0 0 0 0 0
18 Pitchers GURRIEL, L. SOLARTE, Y. PLESAC, Z. COLE, A. WATSON, T. KELLY, M. PANNONE, T.	RI RI RI RI RI RI	TCBA TCBA TCBA TCBA TCBA TCBA TCBA	SUP/9 .0 5.7 .0 .0 3.6 2.9	$\begin{array}{c} 0 \\ 0 \\ 0 \\ 0 \\ 0 \\ 0 \\ 0 \\ 0 \\ 0 \\ 0 $	ERA 0 .00 0 .00 6 4.00 1 4.31 4 4.60 9 4.63 6 4.66	BF/9 36.0 54.0 39.5 38.5 39.0 38.6 41.5	BR/9 18.0 27.0 12.6 11.5 12.2 12.2 15.0	H/9 .0 8.5 8.3 10.2 9.7 11.4	BB/9 9.0 27.0 3.9 3.2 1.5 2.4 2.8	SO/9 .0 7.4 10.9 7.1 8.4 10.9	HR/ 0 .0 1.2 2.0 1.3 1.6 0 1.2	/9 EF 10 10 16 11 14 13 15	<u>RPT</u> .5 .2 6.5 .5 -1.0 -4.1 -3.0	DBA	BF 4 2 563 134 263 900 596	BR 2 1 180 40 82 285 216	IBB 0 2 3 2 0	HB 1 0 4 0 3 4 12	0 0 1 0 0 1 6	0 0 0 0 0 0
18 Pitchers GURRIEL, L. SOLARTE, Y. PLESAC, Z. COLE, A. WATSON, T. KELLY, M. PANNONE, T. PETERS, D.	RI RI RI RI RI RI RI	TCBA TCBA TCBA TCBA TCBA TCBA TCBA TCBA	SUP/9 .0 5.7 .0 .0 3.6 2.9 .7	$\begin{array}{c} 0 \\ 0 \\ 0 \\ 0 \\ 0 \\ 0 \\ 0 \\ 0 \\ 0 \\ 0 $	ERA 0 .00 0 .00 6 4.00 1 4.31 4 4.60 9 4.63 6 4.66 5 5.13	BF/9 36.0 54.0 39.5 38.5 39.0 38.6 41.5 39.4	BR/9 18.0 27.0 12.6 11.5 12.2 12.2 15.0 13.1	H/9 .0 8.5 8.3 10.2 9.7 11.4 9.7	BB/9 9.0 27.0 3.9 3.2 1.5 2.4 2.8 3.0	SO/9 .0 7.4 10.9 7.1 8.4 10.9 6.3	HR/ 0 .0 1.2 2.0 1.3 1.6 1.2 1.6	19 EF 10 1 12 1 13 1 15 1 12 1	RPT (.5 .2 6.5 .5 -1.0 -4.1 -3.0 -5.0	0BA .000 .245 .242 .286 .273 .306 .275	BF 4 2 563 134 263 900 596 292	BR 2 1 180 40 82 285 216 97	IBB 0 2 3 2 3 2 3 2 0 2	HB 1 0 4 0 3 4 12 3	0 0 1 0 0 1 6 0	0 0 0 0 0 0 0
18 Pitchers GURRIEL, L. SOLARTE, Y. PLESAC, Z. COLE, A. WATSON, T. KELLY, M. PANNONE, T. PETERS, D. FEDDE, E.	RI RI RI RI RI RI RI RI	TCBA TCBA TCBA TCBA TCBA TCBA TCBA TCBA	SUP/9 .0 .0 5.7 .0 .0 .0 .0 .0 .0 .0 .0 .0 .0 .0 .0 .0	$\begin{array}{c} 0 \\ 0 \\ 0 \\ 0 \\ 0 \\ 0 \\ 0 \\ 0 \\ 0 \\ 0 $	ERA 0 .00 0 .00 6 4.00 1 4.31 4 4.60 9 4.63 6 4.66 5 5.13 0 5.23	BF/9 36.0 54.0 39.5 38.5 39.0 38.6 41.5 39.4 42.9	BR/9 18.0 27.0 12.6 11.5 12.2 12.2 15.0 13.1 15.8	H/9 .0 8.5 8.3 10.2 9.7 11.4 9.7 11.2	BB/9 9.0 27.0 3.9 3.2 1.5 2.4 2.8 3.0 4.1	SO/9 .0 7.4 10.9 7.1 8.4 10.9 6.3 7.6	HR/ 0 .0 1.2 2.0 1.3 1.6 1.2 1.6 2.2	9 EF 00 0 10 0 11 0 13 0 15 0 12 0 14 0 15 0 14 0 15 0 14 0 15 0 14 0 15 0 14 0 15 0 14 0 15 0 14 0	RPT (.5 .2 6.5 .5 -1.0 -4.1 -3.0 -5.0 -7.3	DBA .000 .000 .245 .242 .286 .273 .306 .275 .297	BF 4 2 563 134 263 900 596 292 402	BR 2 1 180 40 82 285 216 97 148	IBB 0 2 2 3 2 0 2 2 2 2	HB 1 0 4 0 3 4 12 3 5	0 1 0 1 6 0 1	0 0 0 0 0 0 0 0
18 Pitchers GURRIEL, L. SOLARTE, Y. PLESAC, Z. COLE, A. WATSON, T. KELLY, M. PANNONE, T. PETERS, D. FEDDE, E. GAUSMAN, K.	RI RI RI RI RI RI RI RI RI	TCBA TCBA TCBA TCBA TCBA TCBA TCBA TCBA	SUP/9 .0 .0 5.7 .0 .0 .0 .0 .0 .0 .0 .0 .0 .0 .0 .0 .0	9 R/9 0 .00 0 .00 7 4.50 0 5.34 6 5.119 9 5.34 7 5.20 7 7.90 7 6.09	ERA 0 .00 0 .00 6 4.00 1 4.31 4 4.60 9 4.63 6 4.66 5 5.13 0 5.23 9 5.42	BF/9 36.0 54.0 39.5 38.5 39.0 38.6 41.5 39.4 42.9 40.6	BR/9 18.0 27.0 12.6 11.5 12.2 12.2 15.0 13.1 15.8 14.3	H/9 .0 8.5 8.3 10.2 9.7 11.4 9.7 11.2 11.4	BB/9 9.0 27.0 3.9 3.2 1.5 2.4 2.8 3.0 4.1 2.2	SO/9 .0 7.4 10.9 7.1 8.4 10.9 6.3 7.6 8.7	HR/ 0 .0 1.2 2.0 1.3 4 1.6 0 1.2 5 1.6 5 2.2 7 1.6	19 EF 10 10 10 11 14 14 15 12 12 12 13 -1	RPT .5 .2 6.5 .5 -1.0 -4.1 -3.0 -5.0 -7.3 16.1	000 .000 .245 .242 .286 .273 .306 .275 .297 .306	BF 4 2 563 134 263 900 596 292 402 673	BR 2 1 180 40 82 285 216 97 148 237	IBB 0 2 2 3 2 3 2 0 2 2 2 1	HB 1 0 4 0 3 4 12 3 5 12	0 1 0 1 6 0 1 2	0 0 0 0 0 0 0 0 0
18 Pitchers GURRIEL, L. SOLARTE, Y. PLESAC, Z. COLE, A. WATSON, T. KELLY, M. PANNONE, T. PETERS, D. FEDDE, E. GAUSMAN, K. GIVENS, M.	RI RI RI RI RI RI RI RI RI	TCBA TCBA TCBA TCBA TCBA TCBA TCBA TCBA	SUP/9 .0 5.7 .0 .0 3.6 2.9 .7 2.7 3.7 .0	9 R/9 0 .00 0 .00 7 4.50 0 5.34 6 5.119 9 5.34 7 5.20 7 7.90 7 6.09 0 6.33	ERA 0 .00 0 .00 0 .00 0 .00 0 4.00 1 4.31 4 4.60 0 4.63 5 4.66 5 5.13 0 5.23 0 5.42 5 5.49	BF/9 36.0 54.0 39.5 38.5 39.0 38.6 41.5 39.4 42.9 40.6 42.3	BR/9 18.0 27.0 12.6 11.5 12.2 12.2 15.0 13.1 15.8 14.3 15.3	H/9 .0 8.5 8.3 10.2 9.7 11.4 9.7 11.2 11.4 10.5	BB/9 9.0 27.0 3.9 3.2 1.5 2.4 2.8 3.0 4.1 2.2 4.5	SO/9 .0 7.4 10.9 7.1 8.4 10.9 6.3 7.6 8.7 11.3	HR/ 0 .0 1.2 2.0 1.3 1.6 1.6 2.2 1.6 5 2.2 1.6 5 1.5	19 EF 10 1 16 1 17 1 18 1 19 1 10 1 11 1 12 1 13 -1 13 -1 19 1	RPT .5 .2 6.5 .5 .1.0 .4.1 .3.0 .5.0 .7.3 16.1 .7.1	000 .000 .245 .242 .286 .273 .306 .275 .297 .306 .285	BF 4 2 563 134 263 900 596 292 402 673 293	BR 2 1 180 40 82 285 216 97 148 237 106	IBB 0 2 2 3 2 0 2 2 2 2	HB 1 0 4 0 3 4 12 3 5 12 2	0 1 0 1 6 0 1 2 2	0 0 0 0 0 0 0 0 0 0 0
18 Pitchers GURRIEL, L. SOLARTE, Y. PLESAC, Z. COLE, A. WATSON, T. KELLY, M. PANNONE, T. PETERS, D. FEDDE, E. GAUSMAN, K. GIVENS, M. CORTES, N.	RI RI RI RI RI RI RI RI RI RI	TCBA TCBA TCBA TCBA TCBA TCBA TCBA TCBA	SUP/9 .0 .0 5.7 .0 .0 .0 .0 .0 .0 .0 .0 .0 .0 .0 .0 .0	9 R/9 0 .00 0 .00 7 4.50 0 5.34 6 5.119 9 5.34 7 5.20 7 7.90 7 6.09 0 6.33 9 5.74	ERA 0 .00 0 .00 0 .00 0 .00 0 .00 1 4.31 4 4.60 0 4.63 5 4.66 5 5.13 0 5.23 0 5.42 5 5.49 3 5.59	BF/9 36.0 54.0 39.5 38.5 39.0 38.6 41.5 39.4 42.9 40.6 42.3 39.6	BR/9 18.0 27.0 12.6 11.5 12.2 15.0 13.1 15.8 14.3 15.3 13.2	H/9 .0 8.5 8.3 10.2 9.7 11.4 9.7 11.2 11.4 10.5 10.0	BB/9 9.0 27.0 3.9 3.2 1.5 2.4 2.8 3.0 4.1 2.2 4.5 2.9	SO/9 .0 7.4 10.9 7.1 8.4 10.9 6.3 7.6 8.7 11.3 8.6	HR/ 0 .0 1.2 2.0 1.3 1.6 1.6 2.2 1.6 2.2 1.6 5 2.2 1.5 5 2.1	19 EF 10 10 16 11 13 -1 14 -1 15 -1 16 -1	RPT .5 .2 6.5 .5 .1.0 .4.1 .3.0 .5.0 .7.3 16.1 .7.1 17.9	000 .000 .245 .242 .286 .273 .306 .275 .297 .306 .285 .279	BF 4 2 563 134 263 900 596 292 402 673 293 624	BR 2 1 180 40 82 285 216 97 148 237 106 208	IBB 0 0 2 3 2 3 2 1 4 4	HB 1 0 4 0 3 4 12 3 5 12 2 5	0 0 1 0 1 6 0 1 2 2 2	0 0 0 0 0 0 0 0 0 0 0 0 0
18 Pitchers GURRIEL, L. SOLARTE, Y. PLESAC, Z. COLE, A. WATSON, T. KELLY, M. PANNONE, T. PETERS, D. FEDDE, E. GAUSMAN, K. GIVENS, M. CORTES, N. RICHARDS, T.	RI RI RI RI RI RI RI RI RI RI RI	TCBA TCBA TCBA TCBA TCBA TCBA TCBA TCBA	SUP/9 .0 .0 5.7 .0 .0 3.6 2.9 .7 2.7 3.7 .0 3.9 4.0	9 R/9 0 .00 0 .00 7 4.50 0 5.34 6 5.19 9 5.30 7 5.20 7 7.90 7 6.09 0 6.33 9 5.74 0 6.75	ERA 0 .00 0 .00 5 4.00 4 4.60 9 4.63 5 4.66 5 5.13 9 5.23 9 5.42 5 5.49 3 5.59 9 5.88	BF/9 36.0 54.0 39.5 38.5 39.0 38.6 41.5 39.4 42.9 40.6 42.3 39.6 40.6	BR/9 18.0 27.0 12.6 11.5 12.2 15.0 13.1 15.8 14.3 15.3 13.2 14.4	H/9 .0 8.5 8.3 10.2 9.7 11.4 9.7 11.2 11.4 10.5 10.0 11.2	BB/9 9.0 27.0 3.9 3.2 1.5 2.4 2.8 3.0 4.1 2.2 4.5 2.9 3.0	SO/9 .0 7.4 10.9 7.1 8.4 10.9 6.3 7.6 8.7 11.3 8.6 8.8	HR/ 0 .0 1.2 2.0 1.3 1.6 1.6 2.2 1.6 5 2.2 1.6 5 2.1 5 2.1 5 1.8	9 EF 00 1 10 1 14 1 15 1 12 1 13 -1 13 -1 19 -1 10 -3	RPT .5 .2 6.5 .5 .1.0 .4.1 .3.0 .5.0 .7.3 16.1 .7.1 17.9 30.1	000 .000 .245 .242 .286 .273 .306 .275 .297 .306 .285 .279 .303	BF 4 2 563 134 263 900 596 292 402 673 293 624 855	BR 2 1 180 40 82 285 216 97 148 237 106 208 304	IBB 0 0 2 3 2 3 2 1 4 1	HB 1 0 4 0 3 4 12 3 5 12 2 5 5 5	0 0 1 0 1 6 0 1 2 2 2 3	0 0 0 0 0 0 0 0 0 0 0 0 0 0 0
18 Pitchers GURRIEL, L. SOLARTE, Y. PLESAC, Z. COLE, A. WATSON, T. KELLY, M. PANNONE, T. PETERS, D. FEDDE, E. GAUSMAN, K. GIVENS, M. CORTES, N. RICHARDS, T. ANDRIESE, M.	RI RI RI RI RI RI RI RI RI RI RI RI RI R	TCBA TCBA TCBA TCBA TCBA TCBA TCBA TCBA	SUP/9 .0 .0 5.7 .0 .0 3.6 2.9 .7 2.7 3.7 .0 3.9 4.0 .0	$\begin{array}{c c} \hline 0 & - R/9 \\ \hline 0 & - 00 \\ \hline 0 & - 00 \\ \hline 7 & 4.50 \\ \hline 0 & 4.3^{\circ} \\ \hline 0 & 5.34 \\ \hline 6 & 5.19 \\ \hline 9 & 5.30 \\ \hline 7 & 5.20 \\ \hline 7 & 5.20 \\ \hline 7 & 6.09 \\ \hline 7 & 6.09 \\ \hline 0 & 6.39 \\ \hline 9 & 5.74 \\ \hline 0 & 6.79 \\ \hline 0 & 7.65 \end{array}$	ERA 0 .00 0 .00 5 4.00 4 4.60 4 4.63 5 4.66 5 5.13 0 5.23 0 5.42 5 5.49 3 5.59 9 5.88 3 7.21	BF/9 36.0 54.0 39.5 38.5 39.0 38.6 41.5 39.4 42.9 40.6 42.3 39.6 40.6 43.5	BR/9 18.0 27.0 12.6 11.5 12.2 15.0 13.1 15.8 14.3 15.3 13.2 14.4 16.4	H/9 .0 8.5 8.3 10.2 9.7 11.4 9.7 11.2 11.4 10.5 10.0 11.2 11.6	BB/9 9.0 27.0 3.9 3.2 1.5 2.4 2.8 3.0 4.1 2.2 4.5 2.9 3.0 4.2	SO/9 .0 7.4 10.9 7.1 8.4 10.9 6.3 7.6 8.7 11.3 8.6 8.8 9.3	HR/ 0 .0 1.2 2.0 1.3 1.6 1.6 2.2 1.6 5 2.2 1.6 5 2.2 1.6 5 2.1 5 2.1 5 1.8 5 1.7	9 EF 0 - 10 - 14 - 15 - 12 - 13 - 14 - 15 - 16 - 17 - 18 - 19 - 10 - 10 - 10 -	RPT .5 .2 6.5 .5 .1.0 .4.1 .3.0 .5.0 .7.3 16.1 .7.1 17.9 30.1 19.5	000 .000 .245 .242 .286 .273 .306 .275 .297 .306 .285 .279 .303 .311	BF 4 2 563 134 263 900 596 292 402 673 293 624 855 308	BR 2 1 180 40 82 285 216 97 148 237 106 208 304 116	IBB 0 2 2 3 2 0 2 2 1 4 4 4 1 5	HB 1 0 4 0 3 4 12 3 5 12 2 5	0 1 0 1 6 0 1 2 2 3 2 3 2	0 0 0 0 0 0 0 0 0 0 0 0 0 0 0 0 0 0 0
18 Pitchers GURRIEL, L. SOLARTE, Y. PLESAC, Z. COLE, A. WATSON, T. KELLY, M. PANNONE, T. PETERS, D. FEDDE, E. GAUSMAN, K. GIVENS, M. CORTES, N. RICHARDS, T. ANDRIESE, M. ROSS, J.	RI RI RI RI RI RI RI RI RI RI RI RI RI R	TCBA TCBA TCBA TCBA TCBA TCBA TCBA TCBA	SUP/9 .0 .0 5.7 .0 .0 3.6 2.9 .7 2.7 3.7 .0 3.9 4.0 .0 2.2	9 R/9 0 .00 0 .00 0 .00 7 4.50 0 5.34 6 5.119 9 5.36 7 5.20 7 7.90 7 6.09 0 6.33 9 5.74 0 6.79 0 6.79 0 7.63 2 8.93	ERA 0 .00 0 .00 6 4.00 1 4.31 4 4.60 0 4.63 6 4.66 5 5.13 0 5.23 0 5.42 5 5.49 3 5.59 9 5.88 3 7.21 3 7.74	BF/9 36.0 54.0 39.5 38.5 39.0 38.6 41.5 39.4 42.9 40.6 42.3 39.6 40.6 43.5 45.5	BR/9 18.0 27.0 12.6 11.5 12.2 15.0 13.1 15.8 14.3 15.3 13.2 14.4 16.4 17.9	H/9 .0 8.5 8.3 10.2 9.7 11.4 9.7 11.2 11.4 10.5 10.0 11.2 11.6 12.3	BB/9 9.0 27.0 3.9 3.2 1.5 2.4 2.8 3.0 4.1 2.2 4.5 2.9 3.0 4.2 5.4	SO/9 .0 .0 7.4 10.9 7.1 8.4 10.9 6.3 7.6 8.7 11.3 8.6 8.8 9.3 8.8	HR/ 0 .0 1.2 2.0 1.3 1.6 1.6 2.2 1.6 5 2.2 1.6 5 2.1 5 2.1 5 1.5 5 2.1 5 1.5 5 1.7 1.5	9 EF 00 1 10 1 14 1 15 1 16 -1 17 -1 18 -1 19 -1 10 -1 10 -1 10 -1 10 -1	RPT .5 .2 6.5 .5 .1.0 .4.1 .3.0 .5.0 .7.3 16.1 .7.1 17.9 30.1 19.5 16.6	DBA .000 .245 .245 .242 .286 .273 .306 .275 .297 .306 .285 .279 .303 .311 .321	BF 4 2 563 134 263 900 596 292 402 673 293 624 855 308 229	BR 2 1 180 40 82 285 216 97 148 237 106 208 304 116 90	IBB 0 2 3 2 3 2 3 2 3 2 1 4 1 5 6	HB 1 0 4 0 3 4 12 3 5 12 2 5 5 4 1	0 1 0 1 6 0 1 2 2 2 3 2 1	0 0 0 0 0 0 0 0 0 0 0 0 0 0 0 0 0 0 0
18 Pitchers GURRIEL, L. SOLARTE, Y. PLESAC, Z. COLE, A. WATSON, T. KELLY, M. PANNONE, T. PETERS, D. FEDDE, E. GAUSMAN, K. GIVENS, M. CORTES, N. RICHARDS, T. ANDRIESE, M. ROSS, J. FRY, J.	RI RI R RI R RI R RI R RI R RI R RI RI RI RI RI RI RI RI RI RI RI RI RI R	TCBA TCBA TCBA TCBA TCBA TCBA TCBA TCBA	SUP/9 .0 .0 5.7 .0 .0 3.6 2.9 .7 2.7 3.7 .0 3.9 4.0 .0 2.2 .0	9 R/9 0 .00 0 .00 0 .00 7 4.50 0 5.34 6 5.119 9 5.36 7 5.20 7 7.90 7 6.09 0 6.33 9 5.74 0 6.79 0 6.79 0 7.62 2 8.92 0 9.84	ERA 0 .00 0 .00 6 4.00 1 4.31 4 4.60 9 4.63 6 4.63 6 5.13 0 5.23 0 5.42 5 5.49 3 5.59 9 5.88 3 7.21 3 7.74 4 8.07	BF/9 36.0 54.0 39.5 38.5 39.0 38.6 41.5 39.4 42.9 40.6 42.3 39.6 40.6 43.5 45.5 45.7	BR/9 18.0 27.0 12.6 11.5 12.2 15.0 13.1 15.8 14.3 15.3 13.2 14.4 16.4 17.9 18.4	H/9 .0 8.5 8.3 10.2 9.7 11.4 9.7 11.2 11.4 10.5 10.0 11.2 11.6 12.3 10.6	BB/9 9.0 27.0 3.9 3.2 1.5 2.4 2.8 3.0 4.1 2.2 4.5 2.9 3.0 4.2 5.4 7.6	SO/9 .0 .0 7.4 10.9 7.1 8.4 10.9 6.3 7.6 8.7 11.3 8.6 8.8 9.3 8.9 10.1	HR/ 0 .0 1.2 2.0 1.3 1.6 1.2 1.6 2.2 1.6 5 2.2 1.6 5 2.1 5 2.1 5 1.8 5 1.5 5 2.1 5 1.5 5 2.1 5 1.5 5 2.1 5 1.5 5 2.0	19 EF 10 10 10 10 11 11 12 11 13 -1 14 -1 15 -1 16 -1 17 -1 18 -1 19 -1 10 -1 19 -1 19 -1 19 -1 19 -1 19 -1	RPT .5 .2 6.5 .5 .1.0 .4.1 .3.0 .5.0 .7.3 16.1 .7.1 17.9 30.1 19.5 16.6 14.3	DBA .000 .245 .245 .242 .286 .273 .306 .275 .297 .306 .285 .279 .303 .311 .321 .288	BF 4 2 563 134 263 900 596 292 402 673 293 624 855 308 229 181	BR 2 1 180 40 82 285 216 97 148 237 106 208 304 116 90 73	IBB 0 2 3 2 3 2 3 2 3 2 1 4 1 5 6 1	HB 1 0 4 0 3 4 12 3 5 12 2 5 5 4 1 1	0 1 0 1 6 0 1 2 2 3 2 1 0	0 0 0 0 0 0 0 0 0 0 0 0 0 0 0 0 0 0 0
18 Pitchers GURRIEL, L. SOLARTE, Y. PLESAC, Z. COLE, A. WATSON, T. KELLY, M. PANNONE, T. PETERS, D. FEDDE, E. GAUSMAN, K. GIVENS, M. CORTES, N. RICHARDS, T. ANDRIESE, M. ROSS, J. FRY, J. TARPLEY, S.	RI R RI R RI R RI R RI R RI R RI R RI R	TCBA TCBA TCBA TCBA TCBA TCBA TCBA TCBA	SUP/9 .0 .0 5.7 .0 .0 3.6 2.9 .7 2.7 3.7 .0 3.9 4.0 .0 2.2 .0 2.6	9 R/9 0 .00 0 .00 0 .00 7 4.50 0 5.34 6 5.19 9 5.36 7 5.20 7 7.90 7 6.09 0 6.33 9 5.76 0 6.79 0 6.79 0 7.62 2 8.92 0 9.84 6 15.00	ERA 0 .00 0 .00 6 4.00 1 4.31 4 4.60 9 4.63 6 4.63 6 5.13 0 5.23 0 5.42 5 5.49 3 5.59 9 5.88 3 7.74 4 8.07 6 9.87	BF/9 36.0 54.0 39.5 38.5 39.0 38.6 41.5 39.4 42.9 40.6 42.3 39.6 40.6 43.5 45.5 45.7 54.0	BR/9 18.0 27.0 12.6 11.5 12.2 15.0 13.1 15.8 14.3 15.3 13.2 14.4 16.4 17.9 18.4 26.5	H/9 .0 8.5 8.3 10.2 9.7 11.4 9.7 11.2 11.4 10.5 10.0 11.2 11.6 12.3 10.6 19.2	BB/9 9.0 27.0 3.9 3.2 1.5 2.4 2.8 3.0 4.1 2.2 4.5 2.9 3.0 4.2 5.4 7.6 7.3	SO/9 .0 7.4 10.9 7.1 8.4 10.9 6.3 7.6 8.7 11.3 8.6 8.8 9.3 8.9 10.1 11.4	HR/ 0 .0 1.2 2.0 1.3 1.6 1.2 1.6 2.2 1.6 5 2.2 1.6 5 2.1 5 2.1 5 1.5 5 2.1 5 1.5 5 2.1 5 1.5 5 2.1 5 1.5 5 2.0 4 2.0	19 EF 10 10 10 10 11 11 12 11 13 -1 14 -1 15 -1 16 -1 17 -1 18 -1	RPT .5 .2 6.5 .5 .1.0 .4.1 .3.0 .5.0 .7.3 16.1 .7.1 17.9 30.1 19.5 16.6 14.3 10.4	OBA .000 .000 .245 .242 .286 .273 .306 .275 .297 .306 .285 .279 .303 .311 .321 .288 .425	BF 4 2 563 134 263 900 596 292 402 673 293 624 855 308 229 181 104	BR 2 1 180 40 82 285 216 97 148 237 106 208 304 116 90 73 51	IBB 0 0 2 3 2 3 2 3 2 1 4 1 5 6 1 1	HB 1 0 4 0 3 4 12 3 5 5 12 2 5 5 4 1 1 0	0 1 0 1 6 0 1 2 2 3 2 1 0 1 0 1 0 1 1 0 0 1 1 0 0 0 1 0 0 0 1 0 0 0 1 0 0 0 1 0 0 0 1 0 0 0 0 1 0 0 0 0 0 0 0 0 0 0 0 0 0	0 0 0 0 0 0 0 0 0 0 0 0 0 0 0 0 0 0 0
18 Pitchers GURRIEL, L. SOLARTE, Y. PLESAC, Z. COLE, A. WATSON, T. KELLY, M. PANNONE, T. PETERS, D. FEDDE, E. GAUSMAN, K. GIVENS, M. CORTES, N. RICHARDS, T. ANDRIESE, M. ROSS, J. FRY, J.	RI RI R RI R RI R RI R RI R RI R RI RI RI RI RI RI RI RI RI RI RI RI RI R	TCBA TCBA TCBA TCBA TCBA TCBA TCBA TCBA	SUP/9 .0 .0 5.7 .0 .0 3.6 2.9 .7 2.7 3.7 .0 3.9 4.0 .0 2.2 .0	$\begin{array}{c c} \hline 0 & -00 \\ \hline 0 & -00 \\ \hline 0 & -00 \\ \hline 7 & 4.50 \\ \hline 0 & 4.3^{\circ} \\ \hline 0 & 5.3^{\circ} \\ \hline 5 & 5.19 \\ \hline 9 & 5.30 \\ \hline 7 & 5.20 \\ \hline 7 & 5.20 \\ \hline 7 & 6.09 \\ \hline 0 & 6.39 \\ \hline 9 & 5.76 \\ \hline 0 & 6.79 \\ \hline 0 & 6.39 \\ \hline 0 & $	ERA 0 .00 0 .00 5 4.00 4 4.60 6 4.63 6 4.66 5 5.13 0 5.23 0 5.42 5 5.49 3 5.59 9 5.88 3 7.21 3 7.74 4 8.07 5 9.87 1 1.78	BF/9 36.0 54.0 39.5 38.5 39.0 38.6 41.5 39.4 42.9 40.6 42.3 39.6 40.6 43.5 45.5 45.7	BR/9 18.0 27.0 12.6 11.5 12.2 15.0 13.1 15.8 14.3 15.3 13.2 14.4 16.4 17.9 18.4	H/9 .0 8.5 8.3 10.2 9.7 11.4 9.7 11.2 11.4 10.5 10.0 11.2 11.6 12.3 10.6	BB/9 9.0 27.0 3.9 3.2 1.5 2.4 2.8 3.0 4.1 2.2 4.5 2.9 3.0 4.2 5.4 7.6	SO/9 .0 7.4 10.9 7.1 8.4 10.9 6.3 7.6 8.7 11.3 8.6 8.8 9.3 8.9 10.1 11.4 7.9	HR/ 0 .0 1.2 2.0 1.3 1.6 1.2 1.6 2.2 1.6 2.2 1.6 1.5 2.1 5 2.1 5 2.1 5 1.5 5 2.1 5 1.5 5 2.1 5 1.5 5 2.1 5 1.5 5 2.0 1.3 1.5 5 2.0 1.5 5 2.0 5 2.0	9 EF 10 10 10 10 14 10 15 10 16 -1 17 10 18 -1 18 -1 12 -1	RPT .5 .2 6.5 .5 .1.0 .4.1 .3.0 .5.0 .7.3 16.1 .7.1 17.9 30.1 19.5 16.6 14.3 10.4 14.9	DBA .000 .000 .245 .242 .286 .273 .306 .275 .297 .306 .275 .297 .306 .285 .279 .303 .311 .321 .288 .425 .404	BF 4 2 563 134 263 900 596 292 402 673 293 624 855 308 229 181	BR 2 1 180 40 82 285 216 97 148 237 106 208 304 116 90 73	IBB 0 2 3 2 3 2 3 2 3 2 1 4 1 5 6 1	HB 1 0 4 0 3 4 12 3 5 12 2 5 5 4 1 1	0 1 0 1 6 0 1 2 2 3 2 1 0	0 0 0 0 0 0 0 0 0 0 0 0 0 0 0 0 0 0 0

July 28, 2019 Sean Kingery highlights a 12-7 loss in Eastport with three (3) doubles and a home run in five at bats. September 10, 2019 Thomas Pannone fans 13 Senators in 7 innings as Rapidan earns a 4-3 victory





Highlanders Baseball

HEREFORD HIGHLANDERS 2020 Opening Day Starting Lineup 1-Manny Machado, 3B 2-Javier Baez, SS 3-Pete Alonso, 1B 4-Franmil Reyes, LF 5-Buster Posey, C 6-Manuel Margot, CF 7-Isan Diaz, 2B 8-Lewis Brinson, RF 9-Mike Leake, P



Steve Lyon 20345 Gore Mill Road Freeland, MD 21053 (443) 421-6654 Iyon109@gmail.com

U-TCBA20 - Herefor	d Hig	hlanders -	Player	Batting	J														3 8	NEW	
33 Players	Tm	Lg	AVG	G	AB	R	Н	2 B	3B	HR	TB	RBI	SO	BB	ASB	SB	CS	SBP	GDP	ERA	See Ly
DIAZ, J.	HH	TCBA	.500	43	4	1	2	0	0	0	2	0	1	0	0	0	0		0		
IGLESIAS, R.	HH	TCBA	.333	58	6	0	2	1	0	0	3	0	0	0	0	0	0	100	0		
LAMBERT, P.	HH	TCBA	.310	21	29	3	9	0	0	0	9	2	6	2	0	0	0		0		
ALONSO, P.	HH	TCBA	.274	162	588	103	161	35	2	58	374	124	205	67	0	0	0		2		
PINDER, C.	HH	TCBA	.269	120	312	27	84	25	0	10	139	39	70	17	0	0	0	1991	5	-	
POSEY, B.	HH	TCBA	.267	110	344	31	92	24	0	4	128	19	52	27	0	0	0	1	11		
BAEZ, J.	HH	TCBA	.256	136	508	66	130	30	7	31	267	76	146	26	5	5	0	100.0	10	1	
SMITH, C.	HH	TCBA	.256	24	43	3	11	3	0	0	14	5	19	0	0	0	0	(H)	0	100	
UPTON, J.	HH	TCBA	.251	97	223	35	56	9	0	11	98	25	74	34	0	0	0	:(2)	2		
JAMES, J.	HH	TCBA	.250	42	4	0	1	0	0	0	1	0	0	1	0	0	0	-	0	in muss	
GROSSMAN, R.	HH	TCBA	.242	107	297	39	72	11	2	8	111	26	65	44	0	0	0		5		ALLIN
REYES, F.	HH	TCBA	.232	147	508	54	118	22	0	34	242	71	135	37	0	0	0		15		A MARINE
WACHA, M.	HH	TCBA	.229	23	48	5	11	5	0	0	16	3	25	0	0	0	0	2441	0	100	
NAYLOR, J.	HH	TCBA	.202	91	188	24	38	8	0	10	76	23	46	22	0	0	0	-	3		
SOLAK, N.	HH	TCBA	.200	69	100	14	20	7	0	1	30	3	31	13	0	0	0	-	0		Alonso
MACHADO, M.	нн	TCBA	.199	156	629	87	125	20	2	38	263	84	145	50	1	1	0	100.0	26		Alunso
URIAS, L.	HH	TCBA	.185	63	124	18	23	5	1	2	36	2	24	21	0	0	0	020	5		
DIAZ, I.	HH	TCBA	.183	104	312	26	57	13	1	10	102	23	93	21	0	0	0	-	2		
SUAREZ, J.	HH	TCBA	.179	17	28	1	5	1	0	0	6	0	6	0	0	0	0	-	0		Baez
RILEY, A.	HH	TCBA	.176	81	187	19	33	8	0	8	65	26	78	13	0	0	0	121	2		Datz
BRINSON, L.	HH	TCBA	.161	75	217	21	35	8	1	0	45	9	78	14	0	0	0	100	4		
ZUNINO, M.	HH	TCBA	.161	84	217	13	35	11	0	4	58	12	87	16	0	0	0		2		
MARGOT, M.	HH	TCBA	.158	124	335	29	53	13	1	10	98	29	80	26	16	15	1	93.8	8	Charles of the second	
HUNDLEY, N.	HH	TCBA	.135	21	52	3	7	0	1	0	9	2	12	2	0	0	0	-	3	-	TPP - The later
CHANG, Y.	HH	TCBA	.133	14	30	1	4	0	1	0	6	1	8	1	0	0	0		1	2	
TANAKA, M.	HH	TCBA	.106	29	47	2	5	2	0	0	7	1	18	7	0	0	0	-	0		
LEAKE, M.	HH	TCBA	.089	29	56	2	5	0	0	0	5	4	22	4	0	0	0	120	3		
HERNANDEZ, F.	HH	TCBA	.087	28	46	5	4	0	0	1	7	5	12	3	0	0	0	-	1	14	
CASTILLO, D.	HH	TCBA	.000	54	4	0	0	0	0	0	0	0	2	0	0	0	0		0	24-1	North Market
JANSEN, K.	HH	TCBA	.000	55	2	1	0	0	0	0	0	0	1	0	0	0	0	100	0	15	
FRY, P.	нн	TCBA	.000	56	2	0	0	0	0	0	0	0	1	0	0	0	Ő	-	0	1 11	
ALEXANDER, S.	нн	TCBA	.000	14	1	Ő	Ő	0	Ő	0	0	0	ò	0	Ő	Ő	Ő	-	0		Mr. HLDR 253
HERRERA, K.	нн	TCBA	.000	39	1	0	ő	Ő	Ő	Ő	0	0	1	ő	ŏ	ő	ŏ		0	1	1 HERENAN
Hereford Highlanders		Toon	.218	2293	5492	633	1198	261	19	240	2217	614	1543	468	22	21	1	95.5	110	1	Me Call
			Contraction for			0.000	- Constants	10-110-000	10045	C-States	20.0000000	8.2.2	13 C 14 C	000000000			100		100000	ALC: NO	the second second

U-TCBA20 - Herefor	rd Hig	hlanders	- Player	Batting												-	0 8
33 Players	Tm	Lg	AVG	OBP	SLG	OPS	ISO	SECA	TA	RCON	RC	RC/G	PA	IBB	HBP	SH	SF
DIAZ, J.	HH	TCBA	.500	.500	.500	1.000	.000	.000	1.000	.4	1.0	13.5	4	0	0	0	0
IGLESIAS, R.	HH	TCBA	.333	.333	.500	.833	.167	.167	.750	.3	1.0	6.8	6	0	0	0	0
LAMBERT, P.	HH	TCBA	.310	.355	.310	.665	.000	.069	.550	2	3.6	4.2	34	0	0	3	0
ALONSO, P.	HH	TCBA	.274	.366	.636	1.002	.362	.476	1.077	63.9	144.5	9.0	681	4	21	0	5
PINDER, C.	HH	TCBA	.269	.305	.446	.751	.176	.231	.674	5.5	42.3	4.8	335	1	1	0	4
POSEY, B.	HH	TCBA	.267	.332	.372	.704	.105	.183	.612	2.1	41.2	4.2	377	1	6	0	0
BAEZ, J.	HH	TCBA	.256	.292	.526	.817	.270	.331	.768	18.6	75.3	5.2	535	3	0	0	1
SMITH, C.	HH	TCBA	.256	.289	.326	.614	.070	.070	.500	-1.3	4.3	3.4	47	0	2	2	0
UPTON, J.	HH	TCBA	.251	.347	.439	.787	.188	.341	.781	8.6	36.7	5.8	259	0	0	0	2
JAMES, J.	HH	TCBA	.250	.400	.250	.650	.000	.250	.667	.0	.5	4.5	5	0	0	0	0
GROSSMAN, R.	HH	TCBA	.242	.339	.374	.713	.131	.279	.674	3.8	40.0	4.7	343	0	0	1	1
REYES, F.	HH	TCBA	.232	.282	.476	.758	.244	.317	.689	8.4	64.6	4.3	550	1	0	0	5
WACHA, M.	HH	TCBA	.229	.229	.333	.563	.104	.104	.432	-2.5	3.8	2.5	52	0	0	4	0
NAYLOR, J.	HH	TCBA	.202	.284	.404	.689	.202	.319	.641	6	22.1	3.9	211	1	0	0	1
SOLAK, N.	HH	TCBA	.200	.298	.300	.598	.100	.230	.550	-2.9	9.9	3.3	114	2	1	0	0
MACHADO, M.	HH	TCBA	.199	.261	.418	.679	.219	.300	.600	-6.7	62.2	3.2	685	1	4	0	2
URIAS, L.	HH	TCBA	.185	.340	.290	.630	.105	.274	.613	-1.0	13.4	3.4	153	0	8	0	0
DIAZ, I.	HH	TCBA	.183	.237	.327	.563	.144	.212	.482	-15.9	24.9	2.6	335	0	1	1	0
SUAREZ, J.	HH	TCBA	.179	.179	.214	.393	.036	.036	.261	-3.1	1.1	1.3	29	0	0	1	0
RILEY, A.	HH	TCBA	.176	.256	.348	.604	.171	.241	.545	-6.5	17.3	3.0	207	0	7	0	0
BRINSON, L.	HH	TCBA	.161	.234	.207	.442	.046	.111	.355	-19.2	11.1	1.6	239	0	7	0	1
ZUNINO, M.	HH	TCBA	.161	.222	.267	.490	.106	.180	.408	-16.3	13.2	1.9	234	2	1	0	0
MARGOT, M.	HH	TCBA	.158	.224	.293	.517	.134	.254	.488	-18.3	22.8	2.1	366	1	3	0	2
HUNDLEY, N.	HH	TCBA	.135	.196	.173	.370	.038	.077	.271	-6.2	1.4	.8	56	0	2	0	0
CHANG, Y.	HH	TCBA	.133	.161	.200	.361	.067	.100	.259	-3.8	.8	.8	31	0	0	0	0
TANAKA, M.	HH	TCBA	.106	.222	.149	.371	.043	.191	.333	-5.2	2.5	1.4	61	0	0	7	0
LEAKE, M.	HH	TCBA	.089	.148	.089	.237	.000	.071	.167	-9.1	.8	.4	64	0	0	3	1
HERNANDEZ, F.	HH	TCBA	.087	.143	.152	.295	.065	.130	.233	-6.7	1.2	.6	54	0	0	5	0
CASTILLO, D.	HH	TCBA	.000	.000	.000	.000	.000	.000	.000	-1.0	.0	.0	4	0	0	0	0
JANSEN, K.	HH	TCBA	.000	.000	.000	.000	.000	.000	.000	5	.0	.0	3	0	0	1	0
FRY, P.	HH	TCBA	.000	.000	.000	.000	.000	.000	.000	5	.0	.0	2	0	0	0	0
ALEXANDER, S.	HH	TCBA	.000	.000	.000	.000	.000	.000	.000	3	.0	.0	1	0	0	0	0
HERRERA, K.	HH	TCBA	.000	.000	.000	.000	.000	.000	.000	3	.0	.0	1	0	0	0	0
Hereford Highlanders			.218	.286	.404	.690	.186	.274	.629	-16.2	636.6	3.9	6078	17	64	28	25

r

😭 U-TCBA20 - Herefor	d Hig	hlanders	- Player I	itching	,											[
15 Pitchers	Tm	Lg		L PC			G	GS	CG	SHO	QS	IP	н		R HR	SO	BB		
CASTILLO, D.	НН	TCBA		7 .22	22 20	3.28	54	0	0	0	0	57.2	53		1 5	54	15		
JANSEN, K.	HH	TCBA	5	5 .50	00 2	3.99	55	0	0	0	0	70.0	72	37 3	1 12	93	13		
WACHA, M.	HH	TCBA	6	7 .46	62 0	4.53	23	23	3	0	13	147.0	152	80 7	4 24	127	51		
IGLESIAS, R.	HH	TCBA	3	5 .37	75 1	4.56	58	0	0	0	0	75.0	76	46 3	8 13	96	24		
TANAKA, M.	HH	TCBA	6 1	18 .25	50 0	4.72	29	29	4	3	14	186.2	196 1	04 9	8 35	153	52		
HERRERA, K.	HH	TCBA	3	1 .75	50 1	4.88	39	0	0	0	0	51.2			8 10	49	27		
FRY, P.	HH	TCBA		4 .00	0 00		56	0	0	0	0	59.2	67	41 3	4 8	62	39		
LEAKE, M.	HH	TCBA		14 .33	33 0		29	29	1	0	12	178.1		12 10		132	32		
DIAZ, J.	HH	TCBA		0	- 0	5.31	43	0	0	0	0	59.1	68		5 17	59	27		
ALEXANDER, S.	HH	TCBA	0	1 .00			14	0	0	0	0	16.0	24		1 2		4		
JAMES, J.	HH	TCBA	2	5 .28	BG 0	6.60	42	0	0	0	0	61.1	69	46 4	5 14	75	38		
SUAREZ, J.	HH	TCBA	1 1	14 .06	5 C		17	16	1	0	5	96.1	141		2 19	71	37		
HERNANDEZ, F.	HH	TCBA	3 1	14 .17	76 0	6.87	27	25	2	0	5	145.1	204 1	26 11		128	54		
SMITH, C.	HH	TCBA	3 1	13 .18	B8 0	6.89	24	24	1	1	7	130.2	172 1	07 10	0 45	150	34		
LAMBERT, P.	HH	TCBA		10 .23			21	16	0	0	4	100.2			3 32	98	42		
Hereford Highlanders			44 11	18 .27	72 24	5.54	531	162	12	4	60 1	435.2	1715 9	83 88	300	1358	489		
15 Pitchers	Tm	Lg	SUP/9	R/9	ERA	BF/9	BR/9	H/9	BB/9	SO/ 9						IBB		WP	вк
CASTILLO, D.	HH	TCBA	.0	3.43	3.28	37.3	10.9	8.3	2.3	8.4	.78	3 7.5	.244	239	70	0	2	0	0
CASTILLO, D. JANSEN, K.	HH HH	TCBA TCBA	0. 0.	3.43 4.76	3.28 3.99	37.3 36.8	10.9 10.9	8.3 9.3	2.3 1.4	8.4 12.0	.78 1.54	3 7.5 1 3.6	5 .244 5 .268	239 286	70 85	0	2	0 0	0 0
CASTILLO, D. JANSEN, K. WACHA, M.	HH HH HH	TCBA TCBA TCBA	.0 .0 5.2	3.43 4.76 4.90	3.28 3.99 4.53	37.3 36.8 39.3	10.9 10.9 12.9	8.3 9.3 9.3	2.3 1.4 3.1	8.4 12.0 7.8	.78 1.54 1.47	3 7.5 4 3.6 7 -1.2	5 .244 5 .268 2 .266	239 286 642	70 85 210	0 2 0	2 2 7	0 0 2	0 0 0
CASTILLO, D. JANSEN, K. WACHA, M. IGLESIAS, R.	HH HH HH HH	TCBA TCBA TCBA TCBA	.0 .0 5.2 .0	3.43 4.76 4.90 5.52	3.28 3.99 4.53 4.56	37.3 36.8 39.3 38.6	10.9 10.9 12.9 12.0	8.3 9.3 9.3 9.1	2.3 1.4 3.1 2.6	8.4 12.0 7.8 11.5	.78 1.54 1.47 1.56	3 7.5 1 3.6 7 -1.2 59	5 .244 5 .268 2 .266 9 .259	239 286 642 322	70 85 210 100	0 2 0 2	2 2 7 2	0 0 2 1	0 0 0 0
CASTILLO, D. JANSEN, K. WACHA, M. IGLESIAS, R. TANAKA, M.	HH HH HH HH	TCBA TCBA TCBA TCBA TCBA	.0 .0 5.2 .0 2.2	3.43 4.76 4.90 5.52 5.01	3.28 3.99 4.53 4.56 4.72	37.3 36.8 39.3 38.6 38.5	10.9 10.9 12.9 12.0 12.2	8.3 9.3 9.3 9.1 9.4	2.3 1.4 3.1 2.6 2.5	8.4 12.0 7.8 11.5 7.4	.78 1.54 1.47 1.56 1.69	3 7.5 4 3.6 7 -1.2 59 9 -5.6	5 .244 5 .268 2 .266 3 .259 5 .268	239 286 642 322 799	70 85 210 100 254	0 2 0 2 0	2 2 7 2 6	0 0 2 1 3	0 0 0 0
CASTILLO, D. JANSEN, K. WACHA, M. IGLESIAS, R. TANAKA, M. HERRERA, K.	HH HH HH HH HH	TCBA TCBA TCBA TCBA TCBA TCBA	.0 .0 5.2 .0 2.2 .0	3.43 4.76 4.90 5.52 5.01 6.10	3.28 3.99 4.53 4.56 4.72 4.88	37.3 36.8 39.3 38.6 38.5 40.4	10.9 10.9 12.9 12.0 12.2 13.8	8.3 9.3 9.3 9.1 9.4 9.2	2.3 1.4 3.1 2.6 2.5 4.4	8.4 12.0 7.8 11.5 7.4 8.5	.78 1.54 1.47 1.56 1.69	3 7.5 4 3.6 7 -1.2 59 9 -5.6 4 -2.4	0 .244 0 .268 2 .266 0 .259 0 .268 1 .260	239 286 642 322 799 232	70 85 210 100 254 79	0 2 0 2 0 2	2 2 7 2 6 1	0 0 2 1	0 0 0 0 0
CASTILLO, D. JANSEN, K. WACHA, M. IGLESIAS, R. TANAKA, M. HERRERA, K. FRY, P.	HH HH HH HH HH HH	TCBA TCBA TCBA TCBA TCBA TCBA TCBA	.0 .0 5.2 .0 2.2 .0 .0	3.43 4.76 4.90 5.52 5.01 6.10 6.18	3.28 3.99 4.53 4.56 4.72 4.88 5.13	37.3 36.8 39.3 38.6 38.5 40.4 42.2	10.9 10.9 12.9 12.0 12.2 13.8 15.5	8.3 9.3 9.3 9.1 9.4 9.2 10.1	2.3 1.4 3.1 2.6 2.5 4.4 5.3	8.4 12.0 7.8 11.5 7.4 8.5 9.4	.78 1.54 1.47 1.50 1.69 1.74 1.21	3 7.5 4 3.6 7 -1.2 5 9 -5.6 -2.4 4 -2.4	5 .244 6 .268 2 .266 9 .259 6 .268 1 .260 5 .268 1 .260 5 .285	239 286 642 322 799 232 280	70 85 210 100 254 79 103	0 2 0 2 0 2 4	2 2 7 2 6 1	0 0 2 1 3	0 0 0 0 0 0
CASTILLO, D. JANSEN, K. WACHA, M. IGLESIAS, R. TANAKA, M. HERRERA, K. FRY, P. LEAKE, M.	HH HH HH HH HH HH HH	TCBA TCBA TCBA TCBA TCBA TCBA TCBA	.0 .0 5.2 .0 2.2 .0 .0 3.6	3.43 4.76 4.90 5.52 5.01 6.10 6.18 5.65	3.28 3.99 4.53 4.56 4.72 4.88 5.13 5.20	37.3 36.8 39.3 38.6 38.5 40.4 42.2 39.5	10.9 10.9 12.9 12.0 12.2 13.8 15.5 12.9	8.3 9.3 9.3 9.1 9.4 9.2 10.1 10.8	2.3 1.4 3.1 2.6 2.5 4.4 5.3 1.6	8.4 12.0 7.8 11.5 7.4 8.5 9.4 6.7	.78 1.54 1.47 1.50 1.69 1.74 1.21 1.87	3 7.5 4 3.6 7 -1.2 5 5 9 -5.6 4 -2.4 1 -4.5 7 -14.7	5 .244 5 .268 2 .266 0 .259 5 .268 4 .260 5 .285 7 .293	239 286 642 322 799 232 280 783	70 85 210 100 254 79 103 256	0 2 0 2 0 2 4 0	2 2 7 2 6 1 1 10	0 0 2 1 3	0 0 0 0 0 0
CASTILLO, D. JANSEN, K. WACHA, M. IGLESIAS, R. TANAKA, M. HERRERA, K. FRY, P. LEAKE, M. DIAZ, J.	HH HH HH HH HH HH HH HH	TCBA TCBA TCBA TCBA TCBA TCBA TCBA TCBA	.0 .0 5.2 .0 2.2 .0 .0 3.6 .0	3.43 4.76 4.90 5.52 5.01 6.10 6.18 5.65 5.92	3.28 3.99 4.53 4.56 4.72 4.88 5.13 5.20 5.31	37.3 36.8 39.3 38.6 38.5 40.4 42.2 39.5 41.3	10.9 10.9 12.9 12.0 12.2 13.8 15.5 12.9 14.3	8.3 9.3 9.1 9.4 9.2 10.1 10.8 10.3	2.3 1.4 3.1 2.6 2.5 4.4 5.3 1.6 3.6	8.4 12.0 7.8 11.5 7.4 8.5 9.4 6.7 8.9	.78 1.54 1.47 1.50 1.69 1.74 1.21 1.87 2.58	3 7.5 4 3.6 7 -1.2 5 5 9 -5.6 4 -2.4 1 -4.5 7 -14.7 3 -5.6	5 .244 5 .268 2 .266 9 .259 5 .268 4 .260 5 .285 7 .293 5 .286	239 286 642 322 799 232 280 783 272	70 85 210 100 254 79 103 256 94	0 2 0 2 0 2 4 0 3	2 7 2 6 1 1 10 2	0 2 1 3 0 1 1 1	0 0 0 0 0 0 0
CASTILLO, D. JANSEN, K. WACHA, M. IGLESIAS, R. TANAKA, M. HERRERA, K. FRY, P. LEAKE, M. DIAZ, J. ALEXANDER, S.		TCBA TCBA TCBA TCBA TCBA TCBA TCBA TCBA	.0 .0 5.2 .0 2.2 .0 .0 3.6 .0 .0	3.43 4.76 4.90 5.52 5.01 6.10 6.18 5.65 5.92 6.75	3.28 3.99 4.53 4.56 4.72 4.88 5.13 5.20 5.31 6.19	37.3 36.8 39.3 38.6 38.5 40.4 42.2 39.5 41.3 42.2	10.9 10.9 12.9 12.0 12.2 13.8 15.5 12.9 14.3 16.9	8.3 9.3 9.1 9.4 9.2 10.1 10.8 10.3 13.5	2.3 1.4 3.1 2.6 2.5 4.4 5.3 1.6 3.6 2.3	8.4 12.0 7.8 11.5 7.4 8.5 9.4 6.7 8.9 6.2	.78 1.54 1.47 1.56 1.69 1.74 1.21 1.87 2.58 1.13	3 7.5 4 3.6 7 -1.2 5 5 9 -5.6 4 -2.4 1 -4.5 7 -14.7 3 -5.6 3 -3.1	5 .244 5 .268 2 .266 9 .259 5 .268 4 .260 5 .285 7 .293 5 .286 6 .286 1 .348	239 286 642 322 799 232 280 783 272 75	70 85 210 100 254 79 103 256 94 30	0 2 0 2 0 2 4 0 3 0	2 7 2 6 1 10 2 2	0 2 1 3 0 1 1 1 0	0 0 0 0 0 0 0 0
CASTILLO, D. JANSEN, K. WACHA, M. IGLESIAS, R. TANAKA, M. HERRERA, K. FRY, P. LEAKE, M. DIAZ, J. ALEXANDER, S. JAMES, J.		TCBA TCBA TCBA TCBA TCBA TCBA TCBA TCBA	.0 .0 5.2 .0 2.2 .0 .0 3.6 .0 .0 .0	3.43 4.76 4.90 5.52 5.01 6.10 6.18 5.65 5.92 6.75 6.75	3.28 3.99 4.53 4.56 4.72 4.88 5.13 5.20 5.31 6.19 6.60	37.3 36.8 39.3 38.6 38.5 40.4 42.2 39.5 41.3 42.2 42.0	10.9 10.9 12.9 12.0 12.2 13.8 15.5 12.9 14.3 16.9 16.0	8.3 9.3 9.1 9.4 9.2 10.1 10.8 10.3 13.5 10.1	2.3 1.4 3.1 2.6 2.5 4.4 5.3 1.6 3.6 2.3 5.6	8.4 12.0 7.8 11.5 7.4 8.5 9.4 6.7 8.9 6.2 11.0	.78 1.54 1.47 1.56 1.69 1.74 1.21 1.87 2.58 1.13 2.05	3 7.5 4 3.6 7 -1.2 5 9 9 -5.6 4 -2.4 1 -4.5 7 -14.7 3 -5.6 3 -3.1 5 -14.6	5 .244 6 .268 2 .266 9 .259 6 .268 4 .260 5 .285 7 .293 6 .286 1 .348 6 .283	239 286 642 322 799 232 280 783 272 75 286	70 85 210 100 254 79 103 256 94 30 109	0 2 0 2 0 2 4 0 3 0 0	2 7 2 6 1 1 10 2 2 2	0 2 1 3 0 1 1 1 0 3	0 0 0 0 0 0 0 0 1
CASTILLO, D. JANSEN, K. WACHA, M. IGLESIAS, R. TANAKA, M. HERRERA, K. FRY, P. LEAKE, M. DIAZ, J. ALEXANDER, S. JAMES, J. SUAREZ, J.		TCBA TCBA TCBA TCBA TCBA TCBA TCBA TCBA	.0 .0 5.2 .0 2.2 .0 .0 3.6 .0 .0	3.43 4.76 4.90 5.52 5.01 6.10 6.18 5.65 5.92 6.75 6.75 7.75	3.28 3.99 4.53 4.56 4.72 4.88 5.13 5.20 5.31 6.19	37.3 36.8 39.3 38.6 38.5 40.4 42.2 39.5 41.3 42.2	10.9 10.9 12.9 12.0 12.2 13.8 15.5 12.9 14.3 16.9 16.0 17.1	8.3 9.3 9.1 9.4 9.2 10.1 10.8 10.3 13.5	2.3 1.4 3.1 2.6 2.5 4.4 5.3 1.6 3.6 2.3 5.6 3.5	8.4 12.0 7.8 11.5 7.4 8.5 9.4 6.7 8.9 6.2	.78 1.54 1.47 1.56 1.69 1.74 1.21 1.87 2.58 1.13 2.05	3 7.5 4 3.6 7 -1.2 5 9 9 -5.6 4 -2.4 1 -4.5 7 -14.7 3 -5.6 3 -3.1 5 -14.6	5 .244 6 .268 2 .266 9 .259 6 .268 4 .260 5 .285 7 .293 6 .286 1 .348 6 .283	239 286 642 322 799 232 280 783 272 75 286	70 85 210 100 254 79 103 256 94 30 109	0 2 0 2 0 2 4 0 3 0	2 7 2 6 1 10 2 2	0 2 1 3 0 1 1 1 0	0 0 0 0 0 0 0 0
CASTILLO, D. JANSEN, K. WACHA, M. IGLESIAS, R. TANAKA, M. HERRERA, K. FRY, P. LEAKE, M. DIAZ, J. ALEXANDER, S. JAMES, J. SUAREZ, J. HERNANDEZ, F.		TCBA TCBA TCBA TCBA TCBA TCBA TCBA TCBA	.0 .0 5.2 .0 2.2 .0 .0 3.6 .0 .0 .0 1.1 4.3	3.43 4.76 4.90 5.52 5.01 6.10 6.18 5.65 5.92 6.75 6.75 7.75 7.80	3.28 3.99 4.53 4.56 4.72 4.88 5.13 5.20 5.31 6.19 6.60 6.73 6.87	37.3 36.8 39.3 38.6 38.5 40.4 42.2 39.5 41.3 42.2 42.0 42.8 42.9	10.9 10.9 12.9 12.0 12.2 13.8 15.5 12.9 14.3 16.9 16.0 17.1 16.5	8.3 9.3 9.3 9.1 9.4 9.2 10.1 10.8 10.3 13.5 10.1 13.2 12.6	2.3 1.4 3.1 2.6 2.5 4.4 5.3 1.6 3.6 2.3 5.6 3.5 3.3	8.4 12.0 7.8 11.5 7.4 8.5 9.4 6.7 8.9 6.2 11.0 6.6 7.9	.78 1.54 1.47 1.56 1.69 1.74 1.21 1.87 2.58 1.13 2.05 1.78 1.67	3 7.5 4 3.6 7 -1.2 6 5 9 -5.6 4 -2.4 1 -4.5 7 -14.7 3 -5.6 3 -3.1 5 -14.6 3 -24.3 7 -39.1	5 .244 6 .268 2 .266 9 .259 6 .268 4 .260 5 .285 7 .293 6 .286 1 .348 6 .283 3 .346 1 .327	239 286 642 322 799 232 280 783 272 75 286 458 692	70 85 210 100 254 79 103 256 94 30 109 183 266	0 2 0 2 4 0 3 0 0 0 1	2 7 2 6 1 1 10 2 2 2	0 2 1 3 0 1 1 1 0 3 4 2	0 0 0 0 0 0 0 0 1
CASTILLO, D. JANSEN, K. WACHA, M. IGLESIAS, R. TANAKA, M. HERRERA, K. FRY, P. LEAKE, M. DIAZ, J. ALEXANDER, S. JAMES, J. SUAREZ, J.		TCBA TCBA TCBA TCBA TCBA TCBA TCBA TCBA	.0 .0 5.2 .0 2.2 .0 .0 3.6 .0 .0 .0 1.1	3.43 4.76 4.90 5.52 5.01 6.10 6.18 5.65 5.92 6.75 6.75 7.75	3.28 3.99 4.53 4.56 4.72 4.88 5.13 5.20 5.31 6.19 6.60 6.73	37.3 36.8 39.3 38.6 38.5 40.4 42.2 39.5 41.3 42.2 42.0 42.8	10.9 10.9 12.9 12.0 12.2 13.8 15.5 12.9 14.3 16.9 16.0 17.1	8.3 9.3 9.1 9.4 9.2 10.1 10.8 10.3 13.5 10.1 13.2	2.3 1.4 3.1 2.6 2.5 4.4 5.3 1.6 3.6 2.3 5.6 3.5	8.4 12.0 7.8 11.5 7.4 8.5 9.4 6.7 8.9 6.2 11.0 6.6	.78 1.54 1.47 1.56 1.69 1.74 1.21 1.87 2.58 1.13 2.05 1.78 1.67	3 7.5 4 3.6 7 -1.2 6 5 9 -5.6 4 -2.4 1 -4.5 7 -14.7 3 -5.6 3 -3.1 5 -14.6 3 -24.3 7 -39.1	5 .244 6 .268 2 .266 9 .259 6 .268 4 .260 5 .285 7 .293 6 .286 1 .348 6 .283 3 .346 1 .327	239 286 642 322 799 232 280 783 272 75 286 458 692	70 85 210 100 254 79 103 256 94 30 109 183 266	0 2 0 2 0 2 4 0 3 0 0 0 0	2 7 2 6 1 10 2 2 2 5	0 2 1 3 0 1 1 1 0 3 4	0 0 0 0 0 0 0 0 1 0
CASTILLO, D. JANSEN, K. WACHA, M. IGLESIAS, R. TANAKA, M. HERRERA, K. FRY, P. LEAKE, M. DIAZ, J. ALEXANDER, S. JAMES, J. SUAREZ, J. HERNANDEZ, F.		TCBA TCBA TCBA TCBA TCBA TCBA TCBA TCBA	.0 .0 5.2 .0 2.2 .0 .0 3.6 .0 .0 .0 1.1 4.3	3.43 4.76 4.90 5.52 5.01 6.10 6.18 5.65 5.92 6.75 6.75 7.75 7.80	3.28 3.99 4.53 4.56 4.72 4.88 5.13 5.20 5.31 6.19 6.60 6.73 6.87	37.3 36.8 39.3 38.6 38.5 40.4 42.2 39.5 41.3 42.2 42.0 42.8 42.9	10.9 10.9 12.9 12.0 12.2 13.8 15.5 12.9 14.3 16.9 16.0 17.1 16.5	8.3 9.3 9.3 9.1 9.4 9.2 10.1 10.8 10.3 13.5 10.1 13.2 12.6	2.3 1.4 3.1 2.6 2.5 4.4 5.3 1.6 3.6 2.3 5.6 3.5 3.3	8.4 12.0 7.8 11.5 7.4 8.5 9.4 6.7 8.9 6.2 11.0 6.6 7.9	.78 1.54 1.47 1.56 1.69 1.74 1.21 1.87 2.58 1.13 2.05 1.78 1.67 3.10	3 7.5 4 3.6 7 -1.2 6 5.6 4 -2.4 1 -4.5 7 -14.7 3 -5.6 4 -2.4 5 -14.6 3 -24.3 7 -39.1 0 -35.3	5 .244 6 .268 2 .266 9 .259 6 .268 4 .260 5 .285 7 .293 6 .286 1 .348 5 .283 3 .346 1 .327 3 .313	239 286 642 322 799 232 280 783 272 75 286 458 692 599	70 85 210 100 254 79 103 256 94 30 109 183 266	0 2 0 2 4 0 3 0 0 0 1	2 7 2 6 1 10 2 2 2 5 9	0 2 1 3 0 1 1 1 0 3 4 2	0 0 0 0 0 0 0 0 0 1 0 0











Mike Mancini

40 Cope Farms Road Farmington, CT 06032 (860) 674-8378 bubs922@comcast.net

	mingi	un nats -	Flayer D	atung															
35 Players	Tm	Lg	AVG	G	AB	R	н	2B	3B	HR	тв	RBI	SO	BB	ASB	SB	CS	SBP	GDP
SORIA, J.	FR	TCBA	1.000	29	1	0	1	0	0	0	1	0	0	0	0	0	0	-	0
KELA, K.	FR	TCBA	.500	23	2	0	1	0	0	0	1	0	0	0	0	0	0		0
La STELLA, T.	FR	TCBA	.341	113	308	56	105	6	0	17	162	47	37	19	0	0	0	-	5
GURRIEL, Y.	FR	TCBA	.337	142	552	88	186	38	1	31	319	123	71	38	1	1	0	100.0	19
DRAKE, O.	FR	TCBA	.333	42	6	2	2	0	0	0	2	0	1	0	0	0	0	-	0
GALLEGOS, G.	FR	TCBA	.333	60	3	0	1	1	0	0	2	2	1	1	0	0	0	-	0
DOOLITTLE, S.	FR	TCBA	.333	47	3	0	1	0	0	0	1	0	2	0	0	0	0	1.1	0
BREGMAN, A.	FR	TCBA	.319	156	590	135	188	44	1	52	390	121	89	103	6	4	2	66.7	14
PERALTA, D.	FR	TCBA	.309	104	356	58	110	28	1	17	191	67	82	34	1	1	0	100.0	8
STRAHM, M.	FR	TCBA	.308	12	13	1	4	1	0	0	5	1	4	0	0	0	0		0
MONDESI, A.	FR	TCBA	.307	117	316	47	97	19	5	7	147	35	110	23	36	31	5	86.1	4
SPRINGER, G.	FR	TCBA	.306	121	447	114	137	24	3	30	257	66	101	76	4	3	1	75.0	9
CANHA, M.	FR	TCBA	.302	113	410	85	124	20	4	23	221	80	110	69	1	1	0	100.0	11
CHOI, J.	FR	TCBA	.302	93	179	29	54	10	0	7	85	22	42	31	1	1	0	100.0	2
ARRAEZ, L.	FR	TCBA	.283	104	297	40	84	18	0	3	111	29	42	42	2	1	1	50.0	3
HILL, R.	FR	TCBA	.278	13	18	2	5	0	0	0	5	2	9	1	0	0	0	12	0
ROSARIO, E.	FR	TCBA	.262	127	450	63	118	20	1	27	221	77	92	5	2	0	2	.0	13
GALVIS, F.	FR	TCBA	.250	149	535	62	134	24	1	21	223	80	124	34	4	3	1	75.0	10
VOGT, S.	FR	TCBA	.242	85	244	26	59	18	1	11	112	38	66	15	2	2	0	100.0	1
STALLINGS, J.	FR	TCBA	.236	95	178	18	42	3	1	4	59	20	40	13	0	0	0	-	3
ROBLES, V.	FR	TCBA	.212	120	250	40	53	9	2	10	96	30	75	11	11	9	2	81.8	3
PISCOTTY, S.	FR	TCBA	.187	55	139	15	26	6	1	3	43	16	44	11	1	1	0	100.0	4
GRAY, S.	FR	TCBA	.186	31	70	7	13	0	2	0	17	5	22	3	0	0	0	-	0
CASTRO, J.	FR	TCBA	.176	88	193	23	34	7	0	9	68	17	75	31	0	0	0	-	0
KERSHAW, C.	FR	TCBA	.175	29	57	5	10	0	0	0	10	2	19	4	0	0	0	-	0
FRIED, M.	FR	TCBA	.175	32	63	4	11	4	0	0	15	6	19	4	0	0	0	-	1
FEDEROWICZ, T.	FR	TCBA	.150	13	20	2	3	0	0	0	3	1	7	2	0	0	0	-	1
ODORIZZI, J.	FR	TCBA	.136	27	59	5	8	1	0	1	12	7	17	3	0	0	0	-	2
VARGAS, J.	FR	TCBA	.111	22	45	0	5	0	0	0	5	0	21	0	0	0	0	-	1
ESTEVEZ, C.	FR	TCBA	.000	40	3	0	0	0	0	0	0	0	2	0	0	0	0	-	0
OBERG, S.	FR	TCBA	.000	51	2	0	0	0	0	0	0	0	0	0	0	0	0	-	0
CLASE, E.	FR	TCBA	.000	20	1	0	0	0	0	0	0	0	0	0	0	0	0		0
GARCIA, J.	FR	TCBA	9	53	0	0	0	0	0	0	0	0	0	0	0	0	0	-	0
MARTINEZ, C.	FR	TCBA	9	43	0	0	0	0	0	0	0	0	0	1	0	0	0	-	0
KIMBREL, C.	BT	TCBA		2	0	0	0	0	0	0	0	0	0	0	0	0	0	-	0
Farmington Rats			.278	2371	5810	927	1616	301	24	273	2784	894	1324	574	72	58	14	80.6	114



Gurriel (up) Bregman



😭 U-TCBA20 - Far	mingt	on Rats -	Player B	atting													
35 Players	Tm	Lg	AVG	OBP	SLG	OPS	ISO	SECA	ТА	RCON	RC	RC/G	PA	IBB	HBP	SH	SF
SORIA, J.	FR	TCBA	1.000	1.000	1.000	2.000	.000	.000		.5	1.0		1	0	0	0	0
KELA, K.	FR	TCBA	.500	.500	.500	1.000	.000	.000	1.000	.2	.5	13.5	2	0	0	0	0
La STELLA, T.	FR	TCBA	.341	.377	.526	.903	.185	.247	.870	21.8	60.8	7.8	329	0	0	0	2
GURRIEL, Y.	FR	TCBA	.337	.376	.578	.954	.241	.312	.932	49.9	114.5	7.9	599	4	1	0	7
DRAKE, O.	FR	TCBA	.333	.333	.333	.667	.000	.000	.500	1	.7	4.5	6	0	0	0	0
GALLEGOS, G.	FR	TCBA	.333	.500	.667	1.167	.333	.667	1.500	.6	1.1	15.3	4	0	0	0	0
DOOLITTLE, S.	FR	TCBA	.333	.333	.333	.667	.000	.000	.500	0	.3	4.5	3	0	0	0	0
BREGMAN, A.	FR	TCBA	.319	.423	.661	1.084	.342	.520	1.203	86.3	168.9	10.8	703	0	6	0	3
PERALTA, D.	FR	TCBA	.309	.370	.537	.907	.228	.326	.902	27.7	70.9	7.4	397	3	3	0	4
STRAHM, M.	FR	TCBA	.308	.308	.385	.692	.077	.077	.556	1	1.7	3.5	17	0	0	4	0
MONDESI, A.	FR	TCBA	.307	.354	.465	.819	.158	.313	.882	19.6	55.3	6.5	339	1	0	0	0
SPRINGER, G.	FR	TCBA	.306	.414	.575	.989	.268	.443	1.069	50.9	109.9	9.3	529	7	6	0	0
CANHA, M.	FR	TCBA	.302	.423	.539	.962	.237	.407	1.037	44.9	97.9	8.9	497	0	17	0	1
CHOI, J.	FR	TCBA	.302	.405	.475	.880	.173	.352	.921	14.1	36.9	7.8	210	1	0	0	0
ARRAEZ, L.	FR	TCBA	.283	.368	.374	.742	.091	.232	.710	7.9	44.2	5.4	342	0	0	0	3
HILL, R.	FR	TCBA	.278	.316	.278	.594	.000	.056	.462	6	1.9	3.1	22	0	0	3	0
ROSARIO, E.	FR	TCBA	.262	.267	.491	.758	.229	.236	.651	4.5	52.8	4.0	461	0	0	0	6
GALVIS, F.	FR	TCBA	.250	.294	.417	.711	.166	.234	.631	1.4	64.4	4.2	573	1	0	1	3
VOGT, S.	FR	TCBA	.242	.284	.459	.743	.217	.287	.694	3.5	32.9	4.7	261	2	0	0	2
STALLINGS, J.	FR	TCBA	.236	.289	.331	.620	.096	.169	.525	-4.7	17.4	3.3	195	1	1	1	2
ROBLES, V.	FR	TCBA	.212	.281	.384	.665	.172	.244	.639	-1.9	28.1	3.7	275	0	13	1	0
PISCOTTY, S.	FR	TCBA	.187	.247	.309	.556	.122	.209	.470	-6.9	10.2	2.4	150	0	0	0	0
GRAY, S.	FR	TCBA	.186	.216	.243	.459	.057	.100	.351	-6.2	4.5	1.8	84	0	0	10	1
CASTRO, J.	FR	TCBA	.176	.296	.352	.649	.176	.337	.635	-2.4	22.3	3.8	226	5	2	0	0
KERSHAW, C.	FR	TCBA	.175	.230	.175	.405	.000	.070	.298	-5.8	2.9	1.5	66	0	0	5	0
FRIED, M.	FR	TCBA	.175	.224	.238	.462	.063	.127	.358	-5.3	3.7	1.7	73	0	0	6	0
FEDEROWICZ, T.	FR	TCBA	.150	.227	.150	.377	.000	.100	.278	-2.2	.6	.9	22	1	0	0	0
ODORIZZI, J.	FR	TCBA	.136	.177	.203	.381	.068	.119	.283	-6.8	2.1	1.0	67	0	0	5	0
VARGAS, J.	FR	TCBA	.111	.111	.111	.222	.000	.000	.122	-7.7	.6	.4	50	0	0	5	0
ESTEVEZ, C.	FR	TCBA	.000	.000	.000	.000	.000	.000	.000	8	.0	.0	3	0	0	0	0
OBERG, S.	FR	TCBA	.000	.000	.000	.000	.000	.000	.000	5	.0	.0	2	0	0	0	0
CLASE, E.	FR	TCBA	.000	.000	.000	.000	.000	.000	.000	3	.0	.0	1	0	0	0	0
GARCIA, J.	FR	TCBA	-	-	-		-	<u>1</u>	S2	.0	.0	.0	1	0	0	1	0
MARTINEZ, C.	FR	TCBA	2	1.000	1.21	545	0	121	12 C	.3	.3		1	0	0	0	0
KIMBREL, C.	BT	TCBA			-		÷	-		.0	_	-	0	0	0	0	0
Farmington Rats			.278	.346	.479	.825	.201	.307	.802	281.9	975.8	6.0	6511	26	49	42	34

U-TCBA20 - Far	mingt	on Rats -	Player F	Pitch	ning													C			\boxtimes
19 Pitchers	Tm	Lg	w	L	РСТ	sv	ERA	G	GS	CG	SHO	QS	IP	н	R	ER	HR	so	BB	3	
KELA, K.	FR	TCBA	4	3	.571	3	1.71	23	0	0	0	0	31.2	14	7	6	2	32	13		
MARTINEZ, C.	FR	TCBA	2	3	.400	0	1.85	43	0	0	0	0	58.1	34	12	12	3	59	18		
GARCIA, J.	FR	TCBA	5	3	.625	1	2.18	53	0	0	0	0	53.2	32	13	13	1	35	17		
GALLEGOS, G.	FR	TCBA	5	3	.625	38	2.27	60	0	0	0	0	71.1	45	18	18	8	83	19		
GRAY, S.	FR	TCBA	19	2	.905	0	2.45	31	31	0	0	23	198.0	131	62	54	18	215	81		
OBERG, S.	FR	TCBA	7	1	.875	10	2.48	51	0	0	0	0	61.2	39	19	17	9	73	18		
CLASE, E.	FR	TCBA	3	0	1.000	1	2.63	20	1	0	0	0	27.1	18	10	8	2	25	10		
SORIA, J.	FR	TCBA	0	0	-	0	3.18	29	1	0	0	0	34.0	35	15	12	4	45	8	3	
ODORIZZI, J.	FR	TCBA	12	5	.706	0	3.55	27	27	0	0	17	170.0	136	73	67	22	188	67		
KERSHAW, C.	FR	TCBA	14	7	.667	0	3.78	29	29	1	0	20	174.0	141	81	73	22	193	43		
FRIED, M.	FR	TCBA	18	8	.692	0	4.00	32	32	2	1	21	193.1	164	89	86	29	185	46	5	
DRAKE, O.	FR	TCBA	1	2	.333	3	4.14	42	0	0	0	0	58.2	51	28	27	12	58	24		
HILL, R.	FR	TCBA	5	2	.714	0	4.23	13	13	0	0	4	66.0	52	33	31	13	85	23		
DOOLITTLE, S.	FR	TCBA	2	2	.500	0	4.26	47	0	0	0	0	63.1	65	36	30	17	63	24		
VARGAS, J.	FR	TCBA	9	5	.643	0	4.48	22	22	3	2	7	122.2	134	65	61	16	92	38	3	
STRAHM, M.	FR	TCBA	2	3	.400	1	4.80	12	6	0	0	3	54.1	65	31	29	13	62	11		
STALLINGS, J.	FR	TCBA	0	1	.000	0	5.06	4	0	0	0	0	5.1	8	3	3	0	3	1		
KIMBREL, C.	BT	TCBA	0	0	-	0	5.40	2	0	0	0	0	1.2	3	1	1	0	3	2	2	
ESTEVEZ, C.	FR	TCBA	3	1	.750	2	5.80	40	0	0	0	0	45.0	46	33	29	11	41	19)	
Farmington Rats			111	51	.685	59	3.48	580	162	6	3	95 1	490.1	1213	629	577	202	1540	482	2	
19 Pitchers																					
	Tm	Lg	SUP/9				BF/9	BR/9	H/9	BB/9	SO/9					BF_	BR	IBB	HB	WP	BK
KELA, K.	Tm FR	Lg TCBA	SUP/9			RA	BF/9 35.0	BR/9 8.0	H/9 4.0	BB/9 3.7	SO/9 9.1	HR/9 .57				BF	BR 28	IBB	HB 1	WP 0	BK 0
			-	1.	.99 1.								9.7	.128	1				HB 1 1		
KELA, K.	FR	TCBA	.0	1. 1.	.99 1. .85 1.	.71	35.0	8.0	4.0	3.7	9.1	.57	9.7 16.9	.128 .167	1	23	28	0	1	0	0
KELA, K. Martinez, C.	FR FR	TCBA TCBA	0. 0.	1. 1. 2.	.99 1. .85 1. .18 2.	.71 .85	35.0 34.6	8.0 7.9	4.0 5.2	3.7 2.5	9.1 9.1	.57 .46 .17	9.7 16.9	.128 .167 .173	1 2 2	23 24	28 51	0 2	1	0 0	0 0
KELA, K. MARTINEZ, C. GARCIA, J.	FR FR FR	TCBA TCBA TCBA	0. 0. 0.	1. 1. 2. 2.	.99 1. .85 1. .18 2. .27 2.	.71 .85 .18	35.0 34.6 34.4	8.0 7.9 7.7	4.0 5.2 5.4	3.7 2.5 2.3	9.1 9.1 5.9	.57 .46 .17	9.7 16.9 13.6 17.3	.128 .167 .173 .176	1 2 2 2	23 24 05	28 51 46	0 2 3	1 1 0	0 0 0	0 0 0
KELA, K. MARTINEZ, C. GARCIA, J. GALLEGOS, G. GRAY, S. OBERG, S.	FR FR FR FR	TCBA TCBA TCBA TCBA	0. 0. 0. 0.	1. 1. 2. 2. 2.	.99 1. .85 1. .18 2. .27 2. .82 2.	.71 .85 .18 .27	35.0 34.6 34.4 34.9	8.0 7.9 7.7 8.2	4.0 5.2 5.4 5.7	3.7 2.5 2.3 2.1	9.1 9.1 5.9 10.5	.57 .46 .17 1.01	9.7 16.9 13.6 17.3 44.0	.128 .167 .173 .176 .187	1 2 2 7	23 24 05 77	28 51 46 65	0 2 3 2	1 1 0 3	0 0 0 0	0 0 0 2
KELA, K. MARTINEZ, C. GARCIA, J. GALLEGOS, G. GRAY, S. OBERG, S. CLASE, E.	FR FR FR FR FR	TCBA TCBA TCBA TCBA TCBA TCBA TCBA	.0 .0 .0 .0 7.4	1. 1. 2. 2. 2. 2.	.99 1. .85 1. .18 2. .27 2. .82 2. .77 2.	.71 .85 .18 .27 .45	35.0 34.6 34.4 34.9 36.3	8.0 7.9 7.7 8.2 9.8	4.0 5.2 5.4 5.7 6.0 5.7 5.9	3.7 2.5 2.3 2.1 3.7 2.5 3.3	9.1 9.1 5.9 10.5 9.8 10.7 8.2	.57 .46 .17 1.01 .82 1.31 .66	9.7 16.9 13.6 17.3 44.0 13.5 5.5	.128 .167 .173 .176 .187 .177	1 2 2 7 2	23 24 05 77 98	28 51 46 65 216 56 31	0 2 3 2 0	1 1 0 3 4	0 0 0 0 3	0 0 0 2 0
KELA, K. MARTINEZ, C. GARCIA, J. GALLEGOS, G. GRAY, S. OBERG, S.	FR FR FR FR FR FR	TCBA TCBA TCBA TCBA TCBA TCBA	.0 .0 .0 7.4 .0	1. 1. 2. 2. 2. 2. 3.	.99 1. .85 1. .18 2. .27 2. .82 2. .77 2. .29 2.	.71 .85 .18 .27 .45 .48	35.0 34.6 34.4 34.9 36.3 34.7	8.0 7.9 7.7 8.2 9.8 8.2	4.0 5.2 5.4 5.7 6.0 5.7 5.9 9.3	3.7 2.5 2.3 2.1 3.7 2.5 3.3 1.9	9.1 9.1 5.9 10.5 9.8 10.7	.57 .46 .17 1.01 .82 1.31	9.7 16.9 13.6 17.3 44.0 13.5 5.5	.128 .167 .173 .176 .187 .187 .177 .180	1 2 2 7 2 1	23 24 05 77 98 38	28 51 46 65 216 56 31 43	0 2 3 2 0 1 0 1	1 1 3 4 0 3 1	0 0 0 3 0 3 1	0 0 2 0 0 0 0
KELA, K. MARTINEZ, C. GARCIA, J. GALLEGOS, G. GRAY, S. OBERG, S. CLASE, E.	FR FR FR FR FR FR FR	TCBA TCBA TCBA TCBA TCBA TCBA TCBA	.0 .0 .0 7.4 .0 .0	1. 1. 2. 2. 2. 3. 3.	.99 1. .85 1. .18 2. .27 2. .82 2. .77 2. .29 2. .97 3.	.71 .85 .18 .27 .45 .48 .63	35.0 34.6 34.4 34.9 36.3 34.7 37.2	8.0 7.9 7.7 8.2 9.8 8.2 10.2	4.0 5.2 5.4 5.7 6.0 5.7 5.9 9.3 7.2	3.7 2.5 2.3 2.1 3.7 2.5 3.3	9.1 9.1 5.9 10.5 9.8 10.7 8.2	.57 .46 .17 1.01 .82 1.31 .66	9.7 16.9 13.6 17.3 44.0 13.5 5.5 4.8	.128 .167 .173 .176 .187 .177 .180 .259	1 2 2 2 7 2 2 1 1	23 24 05 77 98 38 13	28 51 46 65 216 56 31	0 2 3 2 0 1 0	1 1 3 4 0 3	0 0 0 3 0 3	0 0 2 0 0 0
KELA, K. MARTINEZ, C. GARCIA, J. GALLEGOS, G. GRAY, S. OBERG, S. CLASE, E. SORIA, J.	FR FR FR FR FR FR FR FR	TCBA TCBA TCBA TCBA TCBA TCBA TCBA	.0 .0 .0 7.4 .0 .0	1. 1. 2. 2. 2. 3. 3. 3. 3.	.99 1. .85 1. .18 2. .27 2. .82 2. .77 2. .29 2. .97 3. .86 3.	.71 .85 .18 .27 .45 .48 .63 .18	35.0 34.6 34.4 34.9 36.3 34.7 37.2 38.4	8.0 7.9 7.7 8.2 9.8 8.2 10.2 11.4	4.0 5.2 5.4 5.7 6.0 5.7 5.9 9.3	3.7 2.5 2.3 2.1 3.7 2.5 3.3 1.9	9.1 9.1 5.9 10.5 9.8 10.7 8.2 11.9	.57 .46 .17 1.01 .82 1.31 .66 1.06 1.16 1.14	9.7 16.9 13.6 17.3 44.0 13.5 5.5 4.8 17.1 13.1	.128 .167 .173 .176 .187 .187 .187 .180 .259 .220	1 2 2 2 7 7 2 1 1 1 6	23 24 05 77 98 38 13 45	28 51 46 65 216 56 31 43	0 2 3 2 0 1 0 1 0 1	1 1 0 3 4 0 3 1 5 6	0 0 0 3 0 3 1 1 2	0 0 2 0 0 0 0 0 0
KELA, K. MARTINEZ, C. GARCIA, J. GALLEGOS, G. GRAY, S. OBERG, S. CLASE, E. SORIA, J. ODORIZZI, J.	FR FR FR FR FR FR FR FR FR	TCBA TCBA TCBA TCBA TCBA TCBA TCBA TCBA	.0 .0 .0 .0 7.4 .0 .8 6.0	1. 1. 2. 2. 2. 3. 3. 3. 3. 4.	.99 1. .85 1. .18 2. .27 2. .82 2. .77 2. .29 2. .97 3. .86 3. .19 3.	71 .85 .18 .27 .45 .45 .48 .63 .18 .55	35.0 34.6 34.4 34.9 36.3 34.7 37.2 38.4 36.7	8.0 7.9 7.7 8.2 9.8 8.2 10.2 11.4 11.0	4.0 5.2 5.4 5.7 6.0 5.7 5.9 9.3 7.2	3.7 2.5 2.3 2.1 3.7 2.5 3.3 1.9 3.5	9.1 9.1 5.9 10.5 9.8 10.7 8.2 11.9 10.0	.57 .46 .17 1.01 .82 1.31 .66 1.06 1.16 1.14 1.35	9.7 16.9 13.6 17.3 44.0 13.5 5.5 4.8 17.1 13.1 9.7	.128 .167 .173 .176 .187 .177 .180 .259 .220 .216	1 2 2 2 7 2 1 1 1 6 7	23 24 05 77 98 38 13 45 94	28 51 46 65 216 56 31 43 208 189 222	0 2 3 2 0 1 0 1 0 1 0	1 1 0 3 4 0 3 1 5 6 12	0 0 0 3 0 3 1	0 0 2 0 0 0 0 0
KELA, K. MARTINEZ, C. GARCIA, J. GALLEGOS, G. GRAY, S. OBERG, S. CLASE, E. SORIA, J. ODORIZZI, J. KERSHAW, C.	FR FR FR FR FR FR FR FR FR FR	TCBA TCBA TCBA TCBA TCBA TCBA TCBA TCBA	.0 .0 .0 7.4 .0 .0 .8 6.0 5.7	1. 1. 2. 2. 2. 3. 3. 3. 3. 4. 4.	.99 1. .85 1. .18 2. .27 2. .82 2. .77 2. .29 2. .97 3. .86 3. .19 3. .14 4.	.71 .85 .18 .27 .45 .48 .63 .18 .55 .78	35.0 34.6 34.4 34.9 36.3 34.7 37.2 38.4 36.7 36.5	8.0 7.9 7.7 8.2 9.8 8.2 10.2 11.4 11.0 9.8	4.0 5.2 5.4 5.7 6.0 5.7 5.9 9.3 7.2 7.3	3.7 2.5 2.3 2.1 3.7 2.5 3.3 1.9 3.5 2.2	9.1 9.1 5.9 10.5 9.8 10.7 8.2 11.9 10.0 10.0	.57 .46 .17 1.01 .82 1.31 .66 1.06 1.16 1.14	9.7 16.9 13.6 17.3 44.0 13.5 5.5 4.8 17.1 13.1 9.7	.128 .167 .173 .176 .187 .177 .180 .259 .220 .216 .230	1 2 2 2 7 2 2 7 2 1 1 1 1 6 7 7 7	23 24 05 77 98 38 13 45 94 05	28 51 46 65 216 56 31 43 208 189	0 2 3 2 0 1 0 1 0 1	1 1 0 3 4 0 3 1 5 6	0 0 0 3 0 3 1 1 2	0 0 2 0 0 0 0 0 0
KELA, K. MARTINEZ, C. GARCIA, J. GALLEGOS, G. GRAY, S. OBERG, S. CLASE, E. SORIA, J. ODORIZZI, J. KERSHAW, C. FRIED, M.	FR FR FR FR FR FR FR FR FR FR FR	TCBA TCBA TCBA TCBA TCBA TCBA TCBA TCBA	.0 .0 .0 7.4 .0 .0 .8 6.0 5.7 5.7	1. 1. 2. 2. 2. 3. 3. 3. 4. 4. 4.	.99 1. .85 1. .18 2. .27 2. .82 2. .77 2. .29 2. .97 3. .86 3. .19 3. .14 4. .30 4.	.71 .85 .18 .27 .45 .45 .45 .63 .18 .55 .78 .00	35.0 34.6 34.4 34.9 36.3 34.7 37.2 38.4 36.7 36.5 36.2	8.0 7.9 7.7 8.2 9.8 8.2 10.2 11.4 11.0 9.8 10.3	4.0 5.2 5.4 5.7 6.0 5.7 5.9 9.3 7.2 7.3 7.6	3.7 2.5 2.3 2.1 3.7 2.5 3.3 1.9 3.5 2.2 2.1	9.1 9.1 5.9 10.5 9.8 10.7 8.2 11.9 10.0 10.0 8.6	.57 .46 .17 1.01 .82 1.31 .66 1.06 1.16 1.14 1.35	9.7 16.9 13.6 17.3 44.0 13.5 5.5 4.8 17.1 13.1 9.7 2.0	.128 .167 .173 .176 .187 .177 .180 .259 .220 .216 .230 .231	1 2 2 2 7 2 2 7 2 1 1 1 6 7 7 2 7 2 7 2 2 7 7 2 2 7 7 2 2 7 7 2 2 7 7 2 2 7 7 2 2 7 7 2 2 7 7 2 2 7 7 2 2 7 7 7 2 7 7 2 7 7 2 7 7 2 7 7 2 7 7 2 7	23 24 05 77 98 38 13 45 94 05 78	28 51 46 65 216 56 31 43 208 189 222	0 2 3 2 0 1 0 1 0 1 0	1 1 0 3 4 0 3 1 5 6 12	0 0 0 3 0 3 1 1 2 2	0 0 2 0 0 0 0 0 1
KELA, K. MARTINEZ, C. GARCIA, J. GALLEGOS, G. GRAY, S. OBERG, S. CLASE, E. SORIA, J. ODORIZZI, J. KERSHAW, C. FRIED, M. DRAKE, O.	FR FR FR FR FR FR FR FR FR FR FR FR FR F	TCBA TCBA TCBA TCBA TCBA TCBA TCBA TCBA	.0 .0 .0 7.4 .0 .0 .0 .8 6.0 5.7 5.7 .0	1. 1. 2. 2. 2. 2. 3. 3. 3. 3. 3. 4. 4. 4. 4. 4. 5.	.99 1. .85 1. .18 2. .27 2. .82 2. .77 2. .29 2. .97 3. .86 3. .19 3. .14 4. .30 4. .50 4. .12 4.	.71 .85 .18 .27 .45 .48 .63 .18 .55 .78 .00 .14	35.0 34.6 34.4 34.9 36.3 34.7 37.2 38.4 36.7 36.5 36.2 38.5 37.6 39.2	8.0 7.9 7.7 8.2 9.8 8.2 10.2 11.4 11.0 9.8 10.3 11.5 10.5 12.4	4.0 5.2 5.4 5.7 6.0 5.7 5.9 9.3 7.2 7.3 7.6 7.8 7.1 9.2	3.7 2.5 2.3 2.1 3.7 2.5 3.3 1.9 3.5 2.2 2.1 3.2 3.1 3.1	9.1 9.1 5.9 10.5 9.8 10.7 8.2 11.9 10.0 10.0 8.6 8.9 11.6 9.0	.57 .46 .17 1.01 .82 1.31 .66 1.06 1.16 1.14 1.35 1.84	9.7 16.9 13.6 17.3 44.0 13.5 5.5 4.8 17.1 13.1 9.7 2.0 1.7 1.3	.128 .167 .173 .176 .187 .177 .180 .259 .220 .216 .230 .231 .211 .262	1 2 2 2 2 7 7 2 1 1 1 1 6 7 7 2 2 2 2 2	23 24 05 77 98 38 13 45 94 05 78 51 76 76	28 51 46 65 216 56 31 43 208 189 222 75 77 87	0 2 3 2 0 1 0 1 0 1 0 3 0 2	1 0 3 4 0 3 1 5 6 12 3 2 0	0 0 0 3 0 3 1 1 2 2 0	0 0 2 0 0 0 0 1 1 0 0 0
KELA, K. MARTINEZ, C. GARCIA, J. GALLEGOS, G. GRAY, S. OBERG, S. CLASE, E. SORIA, J. ODORIZZI, J. KERSHAW, C. FRIED, M. DRAKE, O. HILL, R.	FR FR FR FR FR FR FR FR FR FR FR FR FR F	TCBA TCBA TCBA TCBA TCBA TCBA TCBA TCBA	.0 .0 .0 .0 .0 .0 .0 .0 .0 .0 .0 .5 .7 .0 .0 .0 .0 .0 .0 .0 .0 .0 .0 .0 .0 .0	1. 1. 2. 2. 2. 2. 3. 3. 3. 3. 3. 4. 4. 4. 4. 4. 5.	.99 1. .85 1. .18 2. .27 2. .82 2. .77 2. .29 2. .97 3. .86 3. .19 3. .14 4. .30 4. .50 4. .12 4.	.71 .85 .18 .27 .45 .48 .63 .18 .55 .78 .00 .14 .23	35.0 34.6 34.4 34.9 36.3 34.7 37.2 38.4 36.7 36.5 36.2 38.5 37.6	8.0 7.9 7.7 8.2 9.8 8.2 10.2 11.4 11.0 9.8 10.3 11.5 10.5	4.0 5.2 5.4 5.7 6.0 5.7 5.9 9.3 7.2 7.3 7.6 7.8 7.1	3.7 2.5 2.3 2.1 3.7 2.5 3.3 1.9 3.5 2.2 2.1 3.2 3.1	9.1 9.1 5.9 10.5 9.8 10.7 8.2 11.9 10.0 10.0 8.6 8.9 11.6 9.0 6.8	.57 .46 .17 1.01 .82 1.31 .66 1.06 1.16 1.14 1.35 1.84 1.77	9.7 16.9 13.6 17.3 44.0 13.5 5.5 4.8 17.1 13.1 9.7 2.0 1.7 1.3	.128 .167 .173 .176 .187 .177 .180 .259 .220 .216 .230 .231 .211 .262 .280	1 2 2 7 7 2 1 1 1 1 6 7 7 2 2 2 2 2 5	23 24 05 77 98 38 13 45 94 05 78 51 76 76 30	28 51 46 65 216 56 31 43 208 189 222 75 77 87 178	0 2 3 2 0 1 0 1 0 1 0 3 0 2 0	1 0 3 4 0 3 1 5 6 12 3 2 0 6	0 0 0 3 0 3 1 1 2 2 0 0	0 0 2 0 0 0 0 0 1 1 0 0 0
KELA, K. MARTINEZ, C. GARCIA, J. GALLEGOS, G. GRAY, S. OBERG, S. CLASE, E. SORIA, J. ODORIZZI, J. KERSHAW, C. FRIED, M. DRAKE, O. HILL, R. DOOLITTLE, S.	FR FR FR FR FR FR FR FR FR FR FR FR FR F	TCBA TCBA TCBA TCBA TCBA TCBA TCBA TCBA	.0 .0 .0 .0 .0 .0 .0 .0 .0 .0 .0 .0 .0	1. 1. 2. 2. 2. 3. 3. 3. 4. 4. 4. 4. 5. 5.	.99 1. .85 1. .18 2. .27 2. .82 2. .77 2. .29 2. .97 3. .86 3. .19 3. .14 4. .50 4. .12 4. .13 4.	71 85 18 27 45 48 63 18 55 78 .00 14 23 26 .48 .80	35.0 34.6 34.4 34.9 36.3 34.7 37.2 38.4 36.7 36.5 36.2 38.5 37.6 39.2 38.9 39.3	8.0 7.9 7.7 8.2 9.8 8.2 10.2 11.4 11.0 9.8 10.3 11.5 10.5 12.4 13.1 13.1	4.0 5.2 5.4 5.7 6.0 5.7 5.9 9.3 7.2 7.3 7.6 7.8 7.1 9.2 9.8 10.8	3.7 2.5 2.3 2.1 3.7 2.5 3.3 1.9 3.5 2.2 2.1 3.2 3.1 3.1 2.8 1.8	9.1 9.1 5.9 10.5 9.8 10.7 8.2 11.9 10.0 10.0 8.6 8.9 11.6 9.0 6.8 10.3	.57 .46 .17 1.01 .82 1.31 .66 1.06 1.16 1.14 1.35 1.84 1.77 2.42 1.17 2.15	9.7 16.9 13.6 17.3 44.0 13.5 5.5 4.8 17.1 13.1 9.7 2.0 1.7 1.3 3 3 2.1	.128 .167 .173 .176 .187 .177 .180 .259 .220 .216 .230 .231 .211 .262 .280 .295	1 2 2 2 2 7 2 1 1 1 1 1 6 6 7 7 2 2 2 2 2 2 2 2 5 5 2	23 24 05 77 98 38 13 45 94 05 78 51 76 76 30 37	28 51 46 65 216 56 31 43 208 189 222 75 77 87 178 79	0 2 3 2 0 1 0 1 0 1 0 3 0 2 0 0	1 0 3 4 0 3 1 5 6 12 3 2 0 6 3	0 0 3 0 3 1 1 2 2 0 0 0 3 0 3 0	0 0 2 0 0 0 0 0 0 0 0 0 0 0 0 0 0 0 0 0
KELA, K. MARTINEZ, C. GARCIA, J. GALLEGOS, G. GRAY, S. OBERG, S. CLASE, E. SORIA, J. ODORIZZI, J. KERSHAW, C. FRIED, M. DRAKE, O. HILL, R. DOOLITTLE, S. VARGAS, J. STRAHM, M. STALLINGS, J.	FR FR FR FR FR FR FR FR FR FR FR FR FR F	TCBA TCBA TCBA TCBA TCBA TCBA TCBA TCBA	.0 .0 .0 .0 .0 .0 .0 .0 .0 .0 .0 .0 .0	1. 1. 2. 2. 2. 3. 3. 3. 4. 4. 4. 4. 5. 5.	.99 1. .85 1. .18 2. .27 2. .82 2. .77 2. .29 2. .97 3. .86 3. .19 3. .14 4. .50 4. .12 4. .13 4. .06 5.	.71 .85 .18 .27 .45 .48 .63 .18 .55 .78 .00 .14 .23 .26 .48	35.0 34.6 34.4 34.9 36.3 34.7 37.2 38.4 36.7 36.5 36.2 38.5 37.6 39.2 38.9 39.3 42.2	8.0 7.9 7.7 8.2 9.8 8.2 10.2 11.4 11.0 9.8 10.3 11.5 10.5 12.4 13.1 13.1 15.2	4.0 5.2 5.4 5.7 6.0 5.7 5.9 9.3 7.2 7.3 7.6 7.8 7.1 9.2 9.8 10.8 13.5	3.7 2.5 2.3 2.1 3.7 2.5 3.3 1.9 3.5 2.2 2.1 3.2 3.1 3.1 2.8 1.8 1.7	9.1 9.1 5.9 10.5 9.8 10.7 8.2 11.9 10.0 10.0 8.6 8.9 11.6 9.0 6.8 10.3 5.1	.57 .46 .17 1.01 .82 1.31 .66 1.06 1.16 1.14 1.35 1.84 1.77 2.42 1.17 2.15 .00	9.7 16.9 13.6 17.3 44.0 13.5 5.5 4.8 17.1 13.1 9.7 2.0 1.7 1.3 3 3 2.1 4	.128 .167 .173 .176 .187 .177 .180 .259 .220 .216 .230 .231 .211 .262 .280 .295 .348	1 1 2 2 2 2 2 2 2 2 2 2 2 1 1 1 1 1 6 6 6 7 7 7 2 2 2 2 2 2 2 2 2 5 5 2 2 1 1 1 1 1 1 1	23 24 05 77 98 38 13 45 94 05 78 51 76 76 30 37 25	28 51 46 55 216 56 31 43 208 189 222 75 77 87 178 79 9	0 2 3 2 0 1 0 1 0 1 0 3 0 2 0 0 0 0	1 0 3 4 0 3 1 5 6 12 3 2 0 6 3 0 6 3 0	0 0 3 0 3 1 1 2 2 0 0 0 3 0 0 0 0	0 0 2 0 0 0 0 0 0 0 0 0 0 0 0 0 0 0 0 0
KELA, K. MARTINEZ, C. GARCIA, J. GALLEGOS, G. GRAY, S. OBERG, S. CLASE, E. SORIA, J. ODORIZZI, J. KERSHAW, C. FRIED, M. DRAKE, O. HILL, R. DOOLITTLE, S. VARGAS, J. STRAHM, M.	FR FR FR FR FR FR FR FR FR FR FR FR FR F	TCBA TCBA TCBA TCBA TCBA TCBA TCBA TCBA	.0 .0 .0 .0 .0 .0 .0 .0 .0 .0 .0 .0 .0	1. 1. 2. 2. 2. 3. 3. 3. 3. 4. 4. 4. 4. 5. 5.	.99 1. .85 1. .18 2. .27 2. .82 2. .77 2. .29 2. .97 3. .86 3. .19 3. .14 4. .50 4. .12 4. .13 4. .06 5.	71 85 18 27 45 48 63 18 55 78 .00 14 23 26 .48 .80	35.0 34.6 34.4 34.9 36.3 34.7 37.2 38.4 36.7 36.5 36.2 38.5 37.6 39.2 38.9 39.3	8.0 7.9 7.7 8.2 9.8 8.2 10.2 11.4 11.0 9.8 10.3 11.5 10.5 12.4 13.1 13.1	4.0 5.2 5.4 5.7 6.0 5.7 5.9 9.3 7.2 7.3 7.6 7.8 7.1 9.2 9.8 10.8	3.7 2.5 2.3 2.1 3.7 2.5 3.3 1.9 3.5 2.2 2.1 3.2 3.1 3.1 2.8 1.8	9.1 9.1 5.9 10.5 9.8 10.7 8.2 11.9 10.0 10.0 8.6 8.9 11.6 9.0 6.8 10.3	.57 .46 .17 1.01 .82 1.31 .66 1.06 1.16 1.14 1.35 1.84 1.77 2.42 1.17 2.15 .00 .00	9.7 16.9 13.6 17.3 44.0 13.5 5.5 4.8 17.1 13.1 9.7 2.0 1.7 1.3 3 3 2.1 4	.128 .167 .173 .176 .187 .177 .180 .259 .220 .216 .230 .231 .211 .262 .280 .295 .348	i 1 2 2 2 2 7 7 2 2 1 1 1 1 6 6 7 7 2 2 2 2 2 2 5 5 2	23 24 05 77 98 38 38 13 45 94 05 78 51 76 30 37 25 10	28 51 46 55 216 56 31 43 208 189 222 75 77 87 178 79 9 5	0 2 3 2 0 1 0 1 0 1 0 3 0 2 0 0 0 0 0 0	1 1 0 3 4 0 3 1 5 6 12 3 2 0 6 3 0 0 0	0 0 3 0 3 1 1 2 2 0 0 0 3 0 3 0	0 0 2 0 0 0 0 0 0 1 1 0 0 0 0 0 0
KELA, K. MARTINEZ, C. GARCIA, J. GALLEGOS, G. GRAY, S. OBERG, S. CLASE, E. SORIA, J. ODORIZZI, J. KERSHAW, C. FRIED, M. DRAKE, O. HILL, R. DOOLITTLE, S. VARGAS, J. STRAHM, M. STALLINGS, J.	FR FR FR FR FR FR FR FR FR FR FR FR FR F	TCBA TCBA TCBA TCBA TCBA TCBA TCBA TCBA	.0 .0 .0 .0 .0 .0 .0 .0 .0 .0 .0 .0 .0	1. 1. 2. 2. 2. 3. 3. 4. 4. 4. 5. 5. 6.	.99 1. .85 1. .85 1. .18 2. .27 2. .82 2. .77 2. .29 2. .97 3. .86 3. .19 3. .14 4. .30 4. .50 4. .12 4. .13 4. .06 5. .60 5.	71 885 18 27 45 48 63 18 55 78 00 114 23 26 48 80 006	35.0 34.6 34.4 34.9 36.3 34.7 37.2 38.4 36.7 36.5 36.2 38.5 37.6 39.2 38.9 39.3 42.2	8.0 7.9 7.7 8.2 9.8 8.2 10.2 11.4 11.0 9.8 10.3 11.5 10.5 12.4 13.1 13.1 15.2	4.0 5.2 5.4 5.7 6.0 5.7 5.9 9.3 7.2 7.3 7.6 7.8 7.1 9.2 9.8 10.8 13.5	3.7 2.5 2.3 2.1 3.7 2.5 3.3 1.9 3.5 2.2 2.1 3.2 3.1 3.1 2.8 1.8 1.7	9.1 9.1 5.9 10.5 9.8 10.7 8.2 11.9 10.0 10.0 8.6 8.9 11.6 9.0 6.8 10.3 5.1	.57 .46 .17 1.01 .82 1.31 .66 1.06 1.16 1.14 1.35 1.84 1.77 2.42 1.17 2.15 .00 .00 2.20	9.7 16.9 13.6 17.3 44.0 13.5 5.5 4.8 17.1 13.1 9.7 2.0 1.7 1.3 3 3 2.1 4 2	.128 .167 .173 .176 .187 .177 .180 .259 .220 .216 .230 .231 .211 .262 .280 .295 .348 .375 .254	1 2 2 2 2 2 1 6 7 2 2 2 2 2 2 2 2 5 2 5 2 2 2 2 2 2 2 2 2 2 2 2 2 2 2 2 2 2 3 3 2 3 3 3 3 3 3 3 3 3 3 3 3 3 3 3 <td< td=""><td>23 24 05 77 98 38 13 45 94 05 78 51 76 76 30 37 76 30 37 25 10 07</td><td>28 51 46 55 216 56 31 43 208 189 222 75 77 87 178 79 9</td><td>0 2 3 2 0 1 0 1 0 1 0 3 0 2 0 0 0 0</td><td>1 0 3 4 0 3 1 5 6 12 3 2 0 6 3 0 6 3 0</td><td>0 0 3 0 3 1 1 2 2 0 0 0 3 0 0 0 0</td><td>0 0 2 0 0 0 0 0 0 0 0 0 0 0 0 0 0 0 0 0</td></td<>	23 24 05 77 98 38 13 45 94 05 78 51 76 76 30 37 76 30 37 25 10 07	28 51 46 55 216 56 31 43 208 189 222 75 77 87 178 79 9	0 2 3 2 0 1 0 1 0 1 0 3 0 2 0 0 0 0	1 0 3 4 0 3 1 5 6 12 3 2 0 6 3 0 6 3 0	0 0 3 0 3 1 1 2 2 0 0 0 3 0 0 0 0	0 0 2 0 0 0 0 0 0 0 0 0 0 0 0 0 0 0 0 0



V

May 24, 2019 Mark Canha launches 3 home runs in a 21-5 victory over Hilton Head July 8, 2019 Jake Odorizzi fans 14 Buckeyes while pitching 7.1 innings in a 4-0 win in Bradenton August 26, 2019 Eddie Rosario rips three home runs, with a single, in a 14-11 loss in Gunpowder







J.R. Richardson


2423 Sandy Ridge Run Rock Hill, SC 29732 (704) 595-7974 Rba_baseball@hotmail.com

14

			-	~													Ľ			
35 Players	Tm	Lg	AVG	G	AB	R	н	2B	3B	HR	тв	RBI	SO	BB	ASB	SB	CS	SBP	GDP	
LITTELL, Z.	RO	TCBA	1.000	42	1		<u> </u>	1			2	0			0	0			001	EPES
PEREZ, O.	RO	TCBA	1.000	36	1	0	1	0	0	0	1	2	0	0	0	0	0	-	0	
STARLING, B.	RO	TCBA	.400	16	30	10	12	2	0	3	23	7	4	3	2	2	0	100.0	2	
LOPEZ, Y.	RO	TCBA	.375	60	8	1	3	0	0	0	3	0	2	0	0	0	0	-	0	
SANDOVAL, P.	RO	TCBA	.310	102	294	39	91	33	0	14	166	60	57	23	0	0	0	12	9	EVEL AN
SOLANO, D.	RO	TCBA	.305	69	210	27	64	15	1	3	90	34	41	9	0	0	0	12	4	
SANTANA, C.	RO	TCBA	.303	161	594	119	180	41	0	37	332	95	114	108	4	4	0	100.0	16	
ALTUVE, J.	RO	TCBA	.293	133	502	89	147	32	0	26	257	79	77	34	9	6	3	66.7	17	R R
OHTANI, S.	RO	TCBA	.291	113	378	60	110	29	3	18	199	69	107	28	20	19	1	95.0	4	
CABRERA, A.	RO	TCBA	.285	133	463	59	132	21	3	18	213	77	107	48	5	3	2	60.0	12	
POLLOCK, A.	RO	TCBA	.279	108	298	52	83	16	2	12	139	40	73	19	8	7	1	87.5	6	
GARVER, M.	RO	TCBA	.277	70	235	51	65	11	1	29	165	73	63	28	0	0	0	-	4	
RUSSELL, A.	RO	TCBA	.270	101	226	43	61	9	0	17	121	47	59	21	3	2	1	66.7	5	DEPENINGDAY
JONES, A.	RO	TCBA	.266	128	421	65	112	21	1	20	195	76	78	22	4	3	1	75.0	12	CARLOS SANTANA
NIMMO, B.	RO	TCBA	.259	106	216	42	56	22	0	7	99	31	72	38	4	2	2	50.0	1	GLEVELAND INDIANS"
CASALI, C.	RO	TCBA	.232	75	168	22	39	8	0	6	65	21	47	22	0	0	0	-	3	
BECKHAM, T.	RO	TCBA	.231	111	290	44	67	14	1	20	143	50	103	25	0	0	0	-	10	
HARPER, B.	RO	TCBA	.229	160	650	134	149	33	0	29	269	73	228	100	26	25	1	96.2	5	
McCANN, B.	RO	TCBA	.223	90	224	22	50	5	0	7	76	22	49	16	0	0	0	(a)	8	
HAMELS, C.	RO	TCBA	.214	29	42	4	9	2	0	0	11	3	20	0	0	0	0	-	0	
CARRASCO, C.	RO	TCBA	.200	24	15	1	3	0	0	0	3	0	4	1	0	0	0	10	1	
SMOAK, J.	RO	TCBA	.182	103	88	8	16	3	0	3	28	5	18	13	0	0	0	(H)	4	
ANDERSON, B.	RO	TCBA	.172	35	64	3	11	2	0	1	16	6	27	1	0	0	0	14	1	
RONDON, J.	RO	TCBA	.167	24	48	6	8	1	0	1	12	2	13	4	0	0	0	17	0	
GODLEY, Z.	RO	TCBA	.167	21	12	1	2	0	0	0	2	1	6	2	0	0	0	10	0	
KITTREDGE, A.	RO	TCBA	.167	10	6	0	1	0	0	0	1	0	0	0	0	0	0	18	0	
MORTON, C.	RO	TCBA	.143	34	70	4	10	5	0	0	15	3	26	4	0	0	0	-	0	Phone Internet
NOVA, I.	RO	TCBA	.113	36	62	1	1	1	0	0	8	4	17	2	0	0	0	181	2	
GONZALEZ, G.	RO	TCBA	.091	19	33	2	3	0	0	0	3	2	14	0	0	0	0	10	0	1
WORKMAN, B.	RO	TCBA	.000	66	2	0	0	0	0	0	0	0	1	0	0	0	0	1	0	
ALVAREZ, J.	RO	TCBA	.000	69	1	0	0	0	0	0	0	0	1	0	0	0	0	-	0	
CHAFIN, A.	RO	TCBA	-	54	0	1	0	0	0	0	0	0	0	0	0	0	0	1	0	HIGHLIGHTS
STROP, P.	RO	TCBA	.000	14	1	0	0	0	0	0	0	0	0	0	0	0	0		0	OUTFIELDER DE
WEBB, J.	RO	TCBA	.000	39	1	0	0	0	0	0	0	0	1	0	0	0	0	1	0	BRYCE HARPER
DUFFEY, T.	RO	TCBA	-	55	0	0	0	0			0	0	0	0	0	0	- 10	-	0	Contraction
Rochester Cheetahs			.264	2446	5654	910	1493	327	12	271	2657	882	1429	571	85	73	12	85.9	126	~

U-TCBA20 - Roche	ster C	heetahs ·	- Player B	Batting													
35 Players	Tm	Lg	AVG	OBP	SLG	OPS	ISO	SECA	ТА	RCON	RC	RC/G	PA	IBB	HBP	SH	SF
LITTELL, Z.	RO	TCBA	1.000	1.000	2.000	3.000	1.000	1.000	-	.8	2.0	-	1	0	0	0	0
PEREZ, O.	RO	TCBA	1.000	1.000	1.000	2.000	.000	.000	-	.5	1.0		1	0	0	0	0
STARLING, B.	RO	TCBA	.400	.455	.767	1.221	.367	.533	1.400	6.1	9.7	12.5	34	0	0	1	0
LOPEZ, Y.	RO	TCBA	.375	.375	.375	.750	.000	.000	.600	.1	1.1	6.1	8	0	0	0	0
SANDOVAL, P.	RO	TCBA	.310	.360	.565	.924	.255	.333	.892	23.1	56.7	7.2	317	3	0	0	0
SOLANO, D.	RO	TCBA	.305	.332	.429	.760	.124	.167	.660	4.4	29.0	5.2	220	1	0	0	1
SANTANA, C.	RO	TCBA	.303	.411	.559	.970	.256	.444	1.037	65.5	140.9	8.8	705	3	2	0	1
ALTUVE, J.	RO	TCBA	.293	.337	.512	.849	.219	.293	.795	25.7	81.2	5.8	540	0	1	0	3
OHTANI, S.	RO	TCBA	.291	.339	.526	.865	.235	.357	.908	27.1	71.7	7.0	413	0	2	0	5
CABRERA, A.	RO	TCBA	.285	.351	.460	.811	.175	.281	.771	19.9	74.6	5.8	518	0	2	0	5
POLLOCK, A.	RO	TCBA	.279	.348	.466	.815	.188	.272	.806	14.7	49.8	6.0	333	0	14	0	2
GARVER, M.	RO	TCBA	.277	.360	.702	1.062	.426	.545	1.126	29.2	59.5	9.2	267	3	3	0	1
RUSSELL, A.	RO	TCBA	.270	.336	.535	.871	.265	.363	.854	13.4	40.0	6.2	251	1	2	1	1
JONES, A.	RO	TCBA	.266	.313	.463	.777	.197	.254	.708	11.0	58.3	4.9	453	2	8	0	2
NIMMO, B.	RO	TCBA	.259	.385	.458	.844	.199	.375	.896	14.1	42.0	6.9	262	0	7	0	1
CASALI, C.	RO	TCBA	.232	.316	.387	.703	.155	.286	.659	1.3	21.6	4.3	193	1	0	0	3
BECKHAM, T.	RO	TCBA	.231	.291	.493	.784	.262	.348	.721	7.4	38.7	4.5	317	3	0	1	1
HARPER, B.	RO	TCBA	.229	.334	.414	.748	.185	.375	.783	22.7	100.9	5.4	755	1	3	1	1
McCANN, B.	RO	TCBA	.223	.278	.339	.617	.116	.188	.511	-6.6	19.5	2.9	243	5	1	2	0
HAMELS, C.	RO	TCBA	.214	.283	.262	.545	.048	.048	.455	-2.1	3.7	2.7	51	0	4	5	0
CARRASCO, C.	RO	TCBA	.200	.250	.200	.450	.000	.067	.308	-1.3	.8	1.3	21	0	0	5	0
SMOAK, J.	RO	TCBA	.182	.294	.318	.612	.136	.284	.553	-2.2	8.1	2.8	103	0	1	1	0
ANDERSON, B.	RO	TCBA	.172	.185	.250	.435	.078	.094	.315	-6.2	2.8	1.4	67	0	0	2	0
RONDON, J.	RO	TCBA	.167	.231	.250	.481	.083	.167	.400	-3.7	3.2	2.0	55	0	0	3	0
GODLEY, Z.	RO	TCBA	.167	.286	.167	.452	.000	.167	.400	9	.7	1.9	14	0	0	0	0
KITTREDGE, A.	RO	TCBA	.167	.167	.167	.333	.000	.000	.200	8	.2	1.0	7	0	0	1	0
MORTON, C.	RO	TCBA	.143	.189	.214	.403	.071	.129	.317	-7.4	3.4	1.4	80	0	0	6	0
NOVA, I.	RO	TCBA	.113	.138	.129	.267	.016	.048	.175	-9.5	1.3	.5	74	0	0	9	1
GONZALEZ, G.	RO	TCBA	.091	.088	.091	.179	.000	.000	.100	-6.1	.3	.3	35	0	0	1	1
WORKMAN, B.	RO	TCBA	.000	.000	.000	.000	.000	.000	.000	5	.0	.0	2	0	0	0	0
ALVAREZ, J.	RO	TCBA	.000	.000	.000	.000	.000	.000	.000	3	.0	.0	1	0	0	0	0
CHAFIN, A.	RO	TCBA		1.000		-		-	-	.3	.3	-	1	0	1	0	0
STROP, P.	RO	TCBA	.000	.000	.000	.000	.000	.000	.000	3	.0	.0	1	0	0	0	0
WEBB, J.	RO	TCBA	.000	.000	.000	.000	.000	.000	.000	3	.0	.0	1	0	0	0	0
DUFFEY, T.	RO	TCBA	<u> </u>		-	-	<u> </u>	<u> –</u>	140	.0	-	1.0	0	0	0	0	0
Rochester Cheetahs	-		.264	.335	.470	.805	.206	.318	.780	239.1	899.4	5.6	6344	23	51	39	29

U-TCBA20 - Roche <u>19 Pitchers</u> SANDOVAL, P. RONDON, J. WEBB, J. LOPEZ, Y. WORKMAN, B. CHAFIN, A. DUFFEY, T. MORTON, C. GONZALEZ, G. LITTELL, Z. STROP, P. CARRASCO, C. PEREZ, O. NOVA, I. ANDERSON, B. HAMELS, C. ALVAREZ, J. GODLEY, Z. KITTREDGE, A.	Ster C Tm RO RO RO RO RO RO RO RO RO RO	Lg TCBA TCBA TCBA TCBA TCBA TCBA TCBA TCBA	Player 0 0 2 6 4 1 5 19 8 4 0 4 0 15 12 10 4 2 2	r Pitc 0 0 1 5 2 4 1 1 5 2 4 1 1 1 1 1 2 4 0 0 0 1 1 5 2 2 4 1 1 1 5 2 2 4 1 1 1 5 2 2 4 1 1 1 5 2 2 4 1 1 1 5 2 2 4 1 1 1 5 2 2 4 1 1 1 1 5 2 2 4 1 1 1 1 1 5 2 2 4 1 1 1 1 1 1 1 1 1 1 1 1 1	hing PCT .667 .857 .444 .333 .714 .826 .889 .500 .000 .571 .000 .577 .500 .455 .500 1.000 1.000	SV 0 8 1 24 1 3 0 0 0 0 0 0 0 0 0 0 0 0 0 0 0 0 0 0	ERA .00 .00 1.76 2.13 2.35 2.57 2.69 3.18 3.26 3.83 4.02 4.11 4.46 4.68 4.93 5.17 5.18 6.30 7.03	G 1 39 60 66 54 55 34 19 42 14 24 36 35 29 69 21 10	GS 0 0 0 0 0 0 0 0 0 33 19 0 0 7 0 33 33 29 0 1 4	CG 9 0 0 0 0 0 0 0 0 0 0 0 0 0 0 0 0 0 0 0	SHO 0 0 0 0 0 0 1 0 0 0 0 0 0 0 0 0 0 0 0	QS 0 0 0 0 0 0 20 9 0 0 3 0 10 14 10 0 0 1	IP 1.2 1.1 41.0 71.2 80.1 56.0 63.2 209.1 102.0 40.0 15.2 70.0 34.1 196.1 188.0 151.1 66.0 50.0 24.1	H 0 0 18 50 46 37 40 158 88 32 14 70 37 221 205 151 61 63 33	38 20 8	0 0 8 17 21 16 19 74 37 17 7 2 17 17 102 103 87 38 35	HR 0 5 11 11 6 12 19 18 7 2 11 8 31 39 30 9 10 7	SO 1 1 29 50 98 79 76 259 89 40 15 83 46 161 150 156 156 51 46 30	BB 1 0 11 20 29 19 20 91 34 14 8 13 9 55 55 54 22 13 6			
Rochester Cheetahs	RU	ICBA	98	64	.605		3.99	645	162	3	1	67	1463.0	1324			236	1460	478			Morton (above)
19 Pitchers	Tm	Lg	SUP	/9	R/9	ERA	BF/9	BR/9	H/9	BB/9	SO/9	HR	9 ERI	рт с	OBA	BF	BR	IBB	HB	WP	вк	Nova (below)
SANDOVAL, P.	RO	TCBA		.0	.00	.00	32.4	5.4	.0	5.4	5.4				.000	6	1	0	0	0	0	
RONDON, J.	RO	TCBA		.0	.00	.00	27.0	.0	.0	.0	6.8	.0	0	.7 .	.000	4	0	0	0	0	0	
WEBB, J.	RO	TCBA		.0	2.20	1.76	32.7	6.4	4.0	2.4	6.4	1.1	0 12	2.3 .	.134	149	29	0	0	0	0	A DESCRIPTION OF A DESC
LOPEZ, Y.	RO	TCBA		.0	2.51	2.13	35.0	8.5	6.3	2.3	6.3	1.3	8 18	3.5 .	.193	279	68	2	0	1	0	
WORKMAN, B.	RO	TCBA		.0	3.47	2.35	36.3	8.7	5.2	3.2	11.0	1.2	3 18	. 8.8	.158	324	78	0	3	1	0	
CHAFIN, A.	RO	TCBA		.0	3.38	2.57	36.0	9.0	5.9	2.9	12.7	.9	6 11	1.7 .	.182	224	56	1	1	0	0	and the second sec
DUFFEY, T.	RO	TCBA				2.69	35.6	8.6	5.7	2.7	10.7				.177	252	61	1	2	0	0	
MORTON, C.	RO	TCBA				3.18	38.1	10.9	6.8	3.8	11.1				.202	886	253	3	7	1	0	
GONZALEZ, G.	RO	TCBA				3.26	37.1	10.7	7.8	2.9	7.9				.229	421	121	1	0	3	0	CARLE - LANSEN / ST
LITTELL, Z.	RO	TCBA		A		3.83	38.3	9.0	7.2	1.8	9.0				.208	170	40	6	0	0	0	
STROP, P.	RO	TCBA			1000	4.02	40.2	13.2	8.0	4.0	8.6				.237	70	23	1	2	0	0	
CARRASCO, C.	RO	TCBA				4.11	38.1	11.2	9.0	1.7	10.7				.253	296	87	0	4	1	0	
PEREZ, O.	RO	TCBA				4.46	39.1 39.6	12.1	9.7	2.1	12.1				.268	149 864	46		1	0	0	
NOVA, I. ANDERSON, B.	RO RO	TCBA TCBA		- T (4.68 4.93	39.6	13.2 12.4	10.1 9.8	2.5 2.4	7.4				.282 .272	864 821	288 260	4	12	0	0	100 ANNIN
HAMELS, C.	RO	TCBA				4.95 5.17	39.5	12.4	9.0	3.2	9.3				.255	664	214	1	10	1	0	ALC 144401 04 10000 00
ALVAREZ, J.	RO	TCBA				5.18	37.5	11.3	8.3	2.9	7.0				.246	275	83		1	2	0	000 0000 00 000
GODLEY, Z.	RO	TCBA				6.30	41.4	14.4	11.3	2.3	8.3				.300	230	80	0		0	0	
KITTREDGE, A.	RO	TCBA				7.03	41.4	14.4	12.2	2.2	11.1				.314	112	39	0	0	1	0	
Rochester Cheetahs	no	TODA				3.99	38.1	11.2	8.1	2.8	9.0	-				6196	1827	26	51	19	0	DAL NOT
			J					N. ALTA		2.0	0.0											



August 12, 2019 Carlos Santana hits three doubles and a home run to power RC to a 6-2 win in Gunpowder **Brandon Nimmo hit two grand slams** this season for the Cheetahs. Carlos



Wrecking Crew

1-Ketel Marte, SS 2-Yasmani Grandal, C 3-Aristides Aquino, CF 4-Aledmys Diaz, 2B 5-Freddie Freeman, 1B 6-Tyler Naquin, LF 7-Todd Frazier, 3B 8-Oscar Mercado, RF 9-Zac Gallen, P





LJ Honeycutt (530) 519-2167 Ijhoneycutt@hotmail.com

😭 U-TCBA20 - West Coas	st Wreckir	ng Crew ·	- Player B	atting															۵ ۵	
36 Players	Tm		AVG	G	AB	R	Н	2B	3B	HR	TB	RBI	SO	BB	ASB	SB	CS	SBP	GDP	
WEBB, T.	WC	TCBA	1.000	58	1	0	1	0	0	0	1	1	0	0	0	0	0	-	0	
ALLARD, K.	WC	TCBA	.429	6	7	1	3	0	0	0	3	3	0	0	0	0	0	-	0	
MARTE, K.	WC	TCBA	.344	146	581	109	200	33	5	32	339	103	96	57	15	9	6	60.0	16	A Contract of the second se
IGLESIAS, J.	WC	TCBA	.338	149	497	69	168	29	3	21	266	94	66	16	11	9	2	81.8	8	The set of
GARCIA, Y.	WC	TCBA	.333	58	3	1	1	0	0	1	4	1	1	0	0	0	0		0	A DECEMBER OF
GSELLMAN, R.	WC	TCBA	.333	31	3	0	1	0	0	0	1	0	0	0	0	0	0	-	1	
SKAGGS, T.	WC	TCBA	.320	18	25	4	8	3	0	0	11	2	4	2	0	0	0	-	2	A STREET
PONCE de LEON, D.	WC	TCBA	.318	9	22	3	7	1	0	0	8	0	3	0	0	0	0	-	0	
REYNOLDS, B.	WC	TCBA	.298	139	516	89	154	31	4	17	244	63	135	44	7	5	2	71.4	8	
BROWN, S.	WC	TCBA	.289	46	83	6	24	9	4	0	41	15	32	7	1	1	0	100.0	2	
FREEMAN, F.	WC	TCBA	.273	158	578	81	158	39	1	26	277	84	115	83	0	0	0		13	
PUIG, Y.	WC	TCBA	.257	147	553	90	142	21	0	25	238	72	133	53	30	22	8	73.3	8	
MERCADO, O.	WC	TCBA	.256	115	367	56	94	19	0	18	167	62	63	25	15	14	1	93.3	5	
NAQUIN, T.	WC	TCBA	.254	118	284	37	72	16	0	5	103	27	79	15	3	3	0	100.0	6	
DIAZ, A.	WC	TCBA	.245	83	204	27	50	13	1	8	89	23	33	28	1	1	0	100.0	8	
FRAZIER, T.	WC	TCBA	.244	80	180	23	44	7	1	4	65	23	42	19	0	0	0		5	
AQUINO, A.	WC	TCBA	.242	86	223	33	54	11	0	18	119	39	64	18	7	5	2	71.4	8	
RAMIREZ, J.	WC	TCBA	.241	147	493	80	119	30	3	27	236	89	111	43	21	19	2	90.5	10	
GRANDAL, Y.	WC	TCBA	.217	155	520	81	113	27	2	20	204	63	157	114	4	2	2	50.0	15	MARTE
LYNN, L.	WC	TCBA	.200	37	75	11	15	2	0	1	20	3	26	4	0	0	0	-	1	KETEL
WADE, T.	WC	TCBA	.190	56	84	10	16	0	1	1	21	5	28	11	8	8	0	100.0	0	
HERRMANN, C.			.175	23	40	2	7	1	0	0	8	1	11	5	0	0	0		1	
RODRIGUEZ, J.	WC	TCBA	.150	11	20	3	3	0	0	0	3	1	7	1	0	0	0	-	0	
HAPP, J.	WC	TCBA	.128	24	39	4	5	1	0	0	6	2	8	6	0	0	0	-	0	
CERVELLI, F.	WC	TCBA	.119	36	42	0	5	1	0	0	6	1	8	9	0	0	0	1.0	4	
PLUTKO, A.	WC	TCBA	.095	23	21	1	2	0	0	0	2	0	11	1	0	0	0	-	2	
SANCHEZ, A.	WC	TCBA	.090	30	67	2	6	0	0	0	6	2	28	0	0	0	0	-	1	
VOTH, A.	WC	TCBA	.059	9	17	1	1	0	0	0	1	0	4	0	0	0	0	-	1	
GALLEN, Z.	WC	TCBA	.040	15	25	1	1	0	0	0	1	1	6	0	0	0	0	12	0	CLEMENT
BARLOW, S.	WC	TCBA	.000	58	8	1	0	0	0	0	0	0	3	1	0	0	0	2	0	MCGLAN)
BRICE, A.	WC	TCBA	.000	38	2	0	0	0	0	0	0	0	1	0	0	0	0	14	0	
CISHEK, S.	WC	TCBA	.000	58	2	1	0	0	0	0	0	0	0	0	0	0	0	-	0	
FAMILIA, J.	WC	TCBA	.000	21	2	0	0	0	0	0	0	0	1	0	0	0	0	-	0	
GOODY, N.	WC	TCBA	.000	36	2	0	0	0	0	0	0	0	1	0	0	0	0	2.7	0	
WENDELKEN, J.	WC	TCBA	.000	32	2	0	0	0	0	0	0	0	1	0	0	0	0	-	0	
CLIPPARD, T.	BT	TCBA		20	0	0	0	0	0	0	0	0	0	0	0	0	0		0	
West Coast Wrecking Cre	w		.264	2276	5588	827	1474	294	25	224	2490	780	1278	562	123	98	25	79.7	125	
(>	
•																				

😭 U-TCBA20 - West Coast V	Wreckir	ng Crew -	Player B	atting													<u> </u>
36 Players	Tm	Lg	AVG	OBP	SLG	OPS	ISO	SECA	TA	RCON	RC	RC/G	PA	IBB	HBP	SH	SF
WEBB, T.	WC	TCBA	1.000	1.000	1.000	2.000	.000	.000		.5	1.0	-	1	0	0	0	0
ALLARD, K.	WC	TCBA	.429	.429	.429	.857	.000	.000	.750	.4	1.3	7.1	8	0	0	1	0
MARTE, K.	WC	TCBA	.344	.403	.583	.987	.239	.343	1.012	59.8	132.7	8.8	646	7	3	0	4
IGLESIAS, J.	WC	TCBA	.338	.359	.535	.894	.197	.243	.864	33.8	93.7	7.4	520	4	2	2	3
GARCIA, Y.	WC	TCBA	.333	.333	1.333	1.667	1.000	1.000	2.000	.9	1.3	18.0	3	0	0	0	0
GSELLMAN, R.	WC	TCBA	.333	.333	.333	.667	.000	.000	.333	0	.0	.0	3	0	0	0	0
SKAGGS, T.	WC	TCBA	.320	.393	.440	.833	.120	.200	.737	1.4	3.9	4.8	31	0	1	3	0
PONCE de LEON, D.	WC	TCBA	.318	.318	.364	.682	.045	.045	.533	2	2.6	4.2	24	0	0	2	0
REYNOLDS, B.	WC	TCBA	.298	.352	.473	.825	.174	.266	.790	24.3	87.1	6.3	565	0	1	0	4
BROWN, S.	WC	TCBA	.289	.359	.494	.853	.205	.301	.836	4.9	14.8	6.4	93	0	2	1	0
FREEMAN, F.	WC	TCBA	.273	.369	.479	.849	.206	.349	.843	35.0	104.5	6.5	667	5	5	1	0
PUIG, Y.	WC	TCBA	.257	.323	.430	.753	.174	.295	.738	13.2	78.3	4.9	610	3	2	0	2
MERCADO, O.	WC	TCBA	.256	.305	.455	.760	.199	.302	.746	10.9	52.9	5.0	399	2	2	2	3
NAQUIN, T.	WC	TCBA	.254	.290	.363	.653	.109	.173	.555	-3.9	29.5	3.6	302	0	0	2	1
DIAZ, A.	WC	TCBA	.245	.353	.436	.789	.191	.333	.765	8.5	31.4	5.2	238	0	6	0	0
FRAZIER, T.	WC	TCBA	.244	.343	.361	.704	.117	.222	.660	2.2	23.4	4.4	211	0	9	1	2
AQUINO, A.	WC	TCBA	.242	.303	.534	.837	.291	.386	.804	10.2	33.3	5.0	244	1	2	0	1
RAMIREZ, J.	WC	TCBA	.241	.303	.479	.782	.237	.359	.775	17.5	72.2	5.0	539	3	1	1	1
GRANDAL, Y.	WC	TCBA	.217	.359	.392	.751	.175	.394	.759	17.0	78.5	5.0	638	0	2	0	2
LYNN, L.	WC	TCBA	.200	.237	.267	.504	.067	.120	.393	-5.2	5.4	2.0	90	0	0	10	1
WADE, T.	WC	TCBA	.190	.284	.250	.534	.060	.286	.588	-2.1	7.9	3.1	96	2	0	1	0
HERRMANN, C.			.175	.267	.200	.467	.025	.150	.382	-3.0	2.3	1.8	46	0	0	1	0
RODRIGUEZ, J.	WC	TCBA	.150	.190	.150	.340	.000	.050	.235	-2.5	.7	1.1	23	0	0	2	0
HAPP, J.	WC	TCBA	.128	.244	.154	.398	.026	.179	.353	-3.9	2.5	1.6	54	0	0	9	0
CERVELLI, F.	WC	TCBA	.119	.327	.143	.470	.024	.238	.463	-2.3	2.3	1.5	56	2	4	1	0
PLUTKO, A.	WC	TCBA	.095	.136	.095	.232	.000	.048	.143	-3.5	.1	.2	24	0	0	2	0
SANCHEZ, A.	WC	TCBA	.090	.090	.090	.179	.000	.000	.097	-12.5	.6	.2	72	0	0	5	0
VOTH, A.	WC	TCBA	.059	.059	.059	.118	.000	.000	.059	-3.5	.0	.0	22	0	0	5	0
GALLEN, Z.	WC	TCBA	.040	.040	.040	.080.	.000	.000	.042	-5.5	.1	.1	31	0	0	6	0
BARLOW, S.	WC	TCBA	.000	.111	.000	.111	.000	.125	.125	-1.7	.1	.2	10	0	0	1	0
BRICE, A.	WC	TCBA	.000	.000	.000	.000	.000	.000	.000	5	.0	.0	3	0	0	1	0
CISHEK, S.	WC	TCBA	.000	.000	.000	.000	.000	.000	.000	5	.0	.0	2	0	0	0	0
FAMILIA, J.	WC	TCBA	.000	.000	.000	.000	.000	.000	.000	5	.0	.0	2	0	0	0	0
GOODY, N.	WC	TCBA	.000	.000	.000	.000	.000	.000	.000	5	.0	.0	2	0	0	0	0
WENDELKEN, J.	WC	TCBA	.000	.000	.000	.000	.000	.000	.000	5	.0	.0	2	0	0	0	0
CLIPPARD, T.	BT	TCBA		14	100	20		21		.0	.0	.0	1	0	0	1	0
West Coast Wrecking Crew			.264	.334	.446	.780	.182	.295	.749	187.8	840.0	5.2	6278	29	42	61	24

22 Pitchers	Tm	Lg	w	L	PCT	sv	ERA	G	GS	CG	SHO	QS	IP	н	R	ER	HR	SO	BB
SANCHEZ, A.	WC	TCBA	15	8	.652	0	2.64	30	28	3	2	19	198.0	158	64	58	20	156	53
GSELLMAN, R.	WC	TCBA	1	0	1.000	0	2.87	31	1	0	0	0	37.2	40	13	12	2	31	7
VOTH, A.	WC	TCBA	4	3	.571	0	3.47	9	8	0	0	4	49.1	44	22	19	11	51	18
PONCE de LEON, D.	WC	TCBA	5	4	.556	0	3.52	9	8	1	0	6	53.2	39	21	21	6	55	31
WENDELKEN, J.	WC	TCBA	3	1	.750	2	3.57	32	0	0	0	0	35.1	31	17	14	2	32	14
LYNN, L.	WC	TCBA	14	11	.560	0	3.79	37	37	3	2	20	239.2	201	104	101	26	256	73
PLUTKO, A.	WC	TCBA	4	1	.800	0	3.86	23	9	1	1	5	70.0	63	34	30	8	66	23
CLIPPARD, T.	BT	TCBA	1	4	.200	10	4.09	20	0	0	0	0	22.0	16	10	10	3	23	7
GOODY, N.	WC	TCBA	4	1	.800	3	4.12	36	0	0	0	0	43.2	41	25	20	4	44	22
SKAGGS, T.	WC	TCBA	3	6	.333	0	4.41	18	17	0	0	8	85.2	95	44	42	9	96	33
WEBB, T.	WC	TCBA	4	1	.800	0	4.71	58	0	0	0	0	57.1	53	31	30	8	51	26
GALLEN, Z.	WC	TCBA	6	7	.462	0	4.78	15	15	1	1	8	86.2	71	53	46	13	93	48
BARLOW, S.	WC	TCBA	0	2	.000	0	4.78	58	1	0	0	0	81.0	78	44	43	13	105	40
RODRIGUEZ, J.	WC	TCBA	4	5	.444	0	4.89	11	11	0	0	3	57.0	57	39	31	13	61	28
GARCIA, Y.	WC	TCBA	5	3	.625	2	5.34	58	0	0	0	0	64.0	64	42	38	18	71	24
CISHEK, S.	WC	TCBA	2	3	.400	14	5.40	58	0	0	0	0	58.1	53	35	35	12	53	34
HAPP, J.	WC	TCBA	8	8	.500	0	5.46	24	23	1	0	7	123.2	129	77	75	25	121	53
FAMILIA, J.	WC	TCBA	0	0	-	0	6.00	21	0	0	0	0	27.0	30	20	18	- 7	24	14
ALLARD, K.	WC	TCBA	1	2	.333	0	6.45	6	4	0	0	0	22.1	33	20	16	7	15	12
BRICE, A.	WC	TCBA	5	3	.625	3	6.69	38	0	0	0	0	40.1	47	35	30	15	46	15
AQUINO, A.	WC	TCBA	0	0	-	0	27.00	1	0	0	0	0	.1	1	1	1	1	0	0
WADE, T.	WC	TCBA	0	0	-	0	43.20	1	0	0	0	0	1.2	8	8	8	0	2	2
West Coast Wrecking Crew			89	73	.549	34	4.32	594	162	10	6	80	1454.2	1352	759	698	223	1452	577

<

>

_

10:36 PM U-TCBA20 Tcba Today ML2019 Tcba Today ML2019 Atlantic Division West Coast Wrecking Crew

22 Pitchers	Tm	Lg	SUP/9	R/9	ERA	BF/9	BR/9	H/9	BB/9	SO/9	HR/9	ERPT	OBA	BF	BR	IBB	HB	WP	BK
SANCHEZ, A.	WC	TCBA	3.9	2.91	2.64	36.2	9.9	7.2	2.3	7.1	.91	40.0	.216	796	217	2	8	0	2
GSELLMAN, R.	WC	TCBA	.0	3.11	2.87	37.8	11.9	9.6	1.7	7.4	.48	6.6	.274	158	50	0	3	3	0
VOTH, A.	WC	TCBA	6.8	4.01	3.47	37.6	11.7	8.0	3.3	9.3	2.01	5.4	.237	206	64	0	2	0	0
PONCE de LEON, D.	WC	TCBA	5.4	3.52	3.52	39.9	12.4	6.5	5.0	9.2	1.01	5.6	.194	238	74	1	5	1	0
WENDELKEN, J.	WC	TCBA	.0	4.33	3.57	38.2	11.0	7.9	2.8	8.2	.51	3.5	.235	150	43	3	1	0	0
LYNN, L.	WC	TCBA	4.8	3.91	3.79	36.7	10.5	7.5	2.6	9.6	.98	17.6	.226	978	280	3	9	5	0
PLUTKO, A.	WC	TCBA	3.5	4.37	3.86	38.3	11.6	8.1	2.8	8.5	1.03	4.6	.238	298	90	1	5	0	0
CLIPPARD, T.	BT	TCBA	.0	4.09	4.09	36.4	9.0	6.5	2.5	9.4	1.23	.9	.203	89	22	1	0	2	0
GOODY, N.	WC	TCBA	.0	5.15	4.12	39.8	12.6	8.5	4.1	9.1	.82	1.6	.241	193	61	2	0	0	0
SKAGGS, T.	WC	TCBA	4.9	4.62	4.41	39.2	13.8	10.0	3.5	10.1	.95	.4	.285	373	131	0	3	0	0
WEBB, T.	WC	TCBA	.0	4.87	4.71	38.5	11.8	8.3	3.5	8.0	1.26	-1.6	.243	245	75	4	0	2	0
GALLEN, Z.	WC	TCBA	3.8	5.50	4.78	39.5	12.7	7.4	4.9	9.7	1.35	-3.1	.218	380	122	1	4	2	0
BARLOW, S.	WC	TCBA	.4	4.89	4.78	39.4	13.3	8.7	4.0	11.7	1.44	-2.9	.252	355	120	4	6	1	1
RODRIGUEZ, J.	WC	TCBA	7.1	6.16	4.89	39.8	13.3	9.0	4.3	9.6	2.05	-2.8	.257	252	84	1	0	0	0
GARCIA, Y.	WC	TCBA	.0	5.91	5.34	38.4	12.4	9.0	3.1	10.0	2.53	-6.3	.259	273	88	2	2	1	0
CISHEK, S.	WC	TCBA	.0	5.40	5.40	40.1	13.4	8.2	4.8	8.2	1.85	-6.1	.239	260	87	3	3	0	0
HAPP, J.	WC	TCBA	8.2	5.60	5.46	39.8	13.5	9.4	3.9	8.8	1.82	-13.8	.266	547	185	0	3	0	0
FAMILIA, J.	WC	TCBA	.0	6.67	6.00	42.7	15.3	10.0	4.3	8.0	2.33	-4.6	.270	128	46	1	3	3	0
ALLARD, K.	WC	TCBA	7.7	8.06	6.45	44.7	18.1	13.3	4.4	6.0	2.82	-4.9	.340	111	45	1	1	0	0
BRICE, A.	WC	TCBA	.0	7.81	6.69	41.1	13.8	10.5	3.1	10.3	3.35	-10.0	.283	184	62	1	1	0	0
AQUINO, A.	WC	TCBA	.0	27.00	27.00	54.0	27.0	27.0	.0	.0	27.00	8	.500	2	1	0	0	0	0
WADE, T.	WC	TCBA	.0	43.20	43.20	81.0	54.0	43.2	10.8	10.8	.00	-7.2	.615	15	10	0	0	1	0
West Coast Wrecking Crew			3.6	4.70	4.32	38.6	12.1	8.4	3.4	9.0	1.38	22.0	.244	6231	1957	31	59	21	3

<

П

>

10:36 PM U-TCBA20 Tcba Today ML2019 Tcba Today ML2019 Atlantic Division West Coast Wrecking Crew

August 3, 2019 Jose Iglesias hits three home runs and a double in a 12-0 win in Innisfree Bryan Reynolds led the team with two grand slam home runs. Fred Freeman, Oscar Mercado and Ketel Marte also hit a grand slam for WC

11







😭 U-TCBA20 - Hilto	n Head Hammerin'	' Hedgehogs - Player Batting	
--------------------	------------------	------------------------------	--

35 Players	Tm	Lg	AVG	G	AB	R	н	2B	3B	HR	тв	RBI	so	BB	ASB	SB	CS	SBP	GDP	
BUMMER, A.	HI	TCBA	.500	50	6	1	3	2	0	0	5	0	2	0	0	0	0	-	0	
NEWCOMB, S.	HI	TCBA	.308	43	13	2	4	0	0	0	4	2	2	2	0	0	0	1.00	1	
TROUT, M.	HI	TCBA	.291	132	471	109	137	27	5	34	276	76	120	98	18	16	2	88.9	6	2 Junio
McGUIRE, R.	HI	TCBA	.289	47	114	15	33	13	2	2	56	10	24	3	0	0	0		4	
MERCER, J.	HI	TCBA	.273	57	132	16	36	9	0	9	72	21	41	8	0	0	0	-	2	
MARTIN, R.	HI	TCBA	.271	71	188	28	51	8	0	7	80	25	48	23	0	0	0	194	2	
MILLER, B.	HI	TCBA	.271	63	177	30	48	5	1	16	103	39	43	20	1	0	1	.0	2	- Alter
MONTGOMERY, M.	HI	TCBA	.267	33	15	2	4	0	0	1	7	3	1	0	0	0	0	-	0	
GARDNER, B.	HI	TCBA	.266	111	308	48	82	17	6	11	144	43	51	30	13	10	3	76.9	3	
HIURA, K.	HI	TCBA	.266	109	312	40	83	22	2	17	160	57	110	23	7	5	2	71.4	3	10 miles
ACUNA, R.	HI	TCBA	.264	157	617	101	163	18	1	35	288	96	205	73	46	38	8	82.6	10	Sta
PUJOLS, A.	HI	TCBA	.257	74	230	30	59	17	0	11	109	30	29	21	0	0	0	120	9	0 0
ASTUDILLO, W.	HI	TCBA	.252	49	151	16	38	6	0	6	62	23	14	4	0	0	0	1.5	0	
De SHIELDS, D.	HI	TCBA	.250	43	132	26	33	3	1	4	50	10	31	10	14	12	2	85.7	1	SUNA JR.
ROMO, S.	HI	TCBA	.250	55	8	2	2	1	0	0	3	3	2	0	0	0	0	-	0	ाजा
LOVELADY, R.	HI	TCBA	.250	22	4	0	1	0	0	0	1	1	1	1	0	0	0	-	0	E I
DOZIER, H.	HI	TCBA	.246	124	464	57	114	30	4	19	209	62	132	33	2	1	1	50.0	2	
ADAMES, W.	HI	TCBA	.241	141	556	69	134	23	1	23	228	66	157	33	8	3	5	37.5	6	7
WINKER, J.	HI	TCBA	.240	111	296	36	71	16	0	16	135	41	49	23	0	0	0	-	7	
DAVIS, C.	HI	TCBA	.236	106	288	43	68	14	1	13	123	39	116	25	0	0	0	-	3	
WOODRUFF, B.	HI	TCBA	.234	22	47	5	11	6	0	0	17	3	19	0	0	0	0	-	0	
MATZ, S.	HI	TCBA	.226	29	62	8	14	0	0	2	20	7	16	0	0	0	0		0	RONALD A
DIAZ, E.	HI	TCBA	.218	70	179	15	39	7	0	0	46	7	42	14	0	0	0	1,20	6	Antilantauren a
FRAZIER, C.	HI	TCBA	.216	63	162	17	35	16	1	5	68	22	53	10	0	0	0		2	
McKAY, B.	HI	TCBA	.211	11	19	1	4	2	0	0	6	2	9	1	0	0	0		0	10
LAMB, J.	HI	TCBA	.203	43	123	16	25	5	2	5	49	13	29	22	0	0	0	-	3	
BEDROSIAN, C.	HI	TCBA	.200	49	5	0	1	0	0	0	1	2	3	1	0	0	0	1.19	0	
KIPNIS, J.	HI	TCBA	.199	98	291	34	58	20	0	6	96	28	63	29	5	3	2	60.0	8	
HOFFMAN, J.			.143	3	7	0	1	0	0	0	1	1	1	0	0	0	0	-	0	
ERLIN, R.	HI	TCBA	.114	18	35	0	4	1	0	0	5	2	16	3	0	0	0		1	
CASTILLO, L.	HI	TCBA	.065	32	77	4	5	1	0	0	6	3	40	0	0	0	0	-	1	
URENA, J.	HI	TCBA	.057	15	35	4	2	0	0	0	2	0	14	6	0	0	0	-	2	
FOLTYNEWICZ, M.	HI	TCBA	.021	22	47	1	1	0	0	0	1	1	31	0	0	0	0	1225	2	la la
FARMER, B.	HI	TCBA	.000	46	8	2	0	0	0	0	0	0	4	2	0	0	0	0.57	0	
MILLER, S.			.000	3	4	0	0	0	0	0	0	0	2	0	0	0	0	-	0	
Hilton Head Hammerin' Hedgehogs			.244	2122	5583	778	1364	289	27	242	2433	738	1520	518	114	88	26	77.2	86	~

ACUNA JR.

0

U-TCBA20 - Hilton Head Hammerin' Hedgehogs - Player Batting

35 Players	Tm	Lg	AVG	OBP	SLG	OPS	ISO	SECA	ТА	RCON	RC	RC/G	PA	IBB	HBP	SH	SF
BUMMER, A.	HI	TCBA	.500	.500	.833	1.333	.333	.333	1.667	1.3	2.4	16.0	7	0	0	1	0
NEWCOMB, S.	HI	TCBA	.308	.400	.308	.708	.000	.154	.600	.3	1.5	4.1	15	0	0	0	0
TROUT, M.	HI	TCBA	.291	.429	.586	1.015	.295	.533	1.190	65.0	130.5	10.2	588	3	17	0	2
McGUIRE, R.	HI	TCBA	.289	.308	.491	.799	.202	.228	.694	3.3	15.5	4.9	118	0	0	0	0
MERCER, J.	HI	TCBA	.273	.319	.545	.865	.273	.333	.827	7.0	22.7	6.2	141	0	1	0	0
MARTIN, R.	HI	TCBA	.271	.372	.426	.797	.154	.277	.791	8.4	31.8	6.2	218	0	7	0	0
MILLER, B.	HI	TCBA	.271	.348	.582	.930	.311	.418	.939	13.5	36.1	7.4	198	1	1	0	0
MONTGOMERY, M.	HI	TCBA	.267	.267	.467	.733	.200	.200	.636	.0	1.9	4.6	15	0	0	0	0
GARDNER, B.	HI	TCBA	.266	.341	.468	.809	.201	.321	.815	13.4	51.1	6.0	343	1	5	0	0
HIURA, K.	HI	TCBA	.266	.348	.513	.860	.247	.330	.872	18.7	57.6	6.6	351	0	16	0	0
ACUNA, R.	HI	TCBA	.264	.346	.467	.813	.203	.370	.858	33.7	105.5	6.0	699	2	6	0	3
PUJOLS, A.	HI	TCBA	.257	.320	.474	.794	.217	.309	.728	7.8	32.8	4.9	254	0	1	1	1
ASTUDILLO, W.	HI	TCBA	.252	.274	.411	.684	.159	.185	.593	-1.4	17.5	4.1	157	0	1	0	1
De SHIELDS, D.	HI	TCBA	.250	.308	.379	.686	.129	.280	.716	1.8	16.9	4.5	143	0	1	0	0
ROMO, S.	HI	TCBA	.250	.250	.375	.625	.125	.125	.500	2	.8	3.0	9	0	0	1	0
LOVELADY, R.	HI	TCBA	.250	.400	.250	.650	.000	.250	.667	.0	.5	4.5	5	0	0	0	0
DOZIER, H.	HI	TCBA	.246	.301	.450	.751	.205	.276	.700	7.2	64.8	4.9	502	0	4	0	1
ADAMES, W.	HI	TCBA	.241	.282	.410	.692	.169	.225	.610	-5.1	63.1	3.9	593	1	0	1	3
WINKER, J.	HI	TCBA	.240	.315	.456	.771	.216	.294	.724	7.8	42.3	4.9	330	1	10	0	1
DAVIS, C.	HI	TCBA	.236	.298	.427	.725	.191	.278	.668	2.4	37.7	4.5	316	0	1	1	1
WOODRUFF, B.	HI	TCBA	.234	.234	.362	.596	.128	.128	.472	-1.9	4.1	2.7	52	0	0	5	0
MATZ, S.	HI	TCBA	.226	.219	.323	.541	.097	.097	.417	-3.7	4.8	2.4	69	0	0	5	2
DIAZ, E.	HI	TCBA	.218	.282	.257	.539	.039	.117	.425	-9.4	12.6	2.3	195	0	2	0	0
FRAZIER, C.	HI	TCBA	.216	.261	.420	.681	.204	.265	.612	-1.3	18.1	3.7	176	0	1	0	3
McKAY, B.	HI	TCBA	.211	.250	.316	.566	.105	.158	.467	9	1.7	2.5	23	0	0	3	0
LAMB, J.	HI	TCBA	.203	.342	.398	.741	.195	.374	.743	3.1	18.0	4.8	149	0	4	0	0
BEDROSIAN, C.	HI	TCBA	.200	.333	.200	.533	.000	.200	.500	2	.5	2.7	7	0	0	1	0
KIPNIS, J.	HI	TCBA	.199	.271	.330	.601	.131	.234	.527	-9.9	25.2	2.8	321	2	0	0	1
HOFFMAN, J.			.143	.143	.143	.286	.000	.000	.167	-1.0	.1	.6	7	0	0	0	0
ERLIN, R.	HI	TCBA	.114	.179	.143	.322	.029	.114	.250	-4.6	1.2	.9	44	0	0	5	1
CASTILLO, L.	HI	TCBA	.065	.064	.078	.142	.013	.013	.082	-15.4	.4		82	0	0	4	1
URENA, J.	HI	TCBA	.057	.195	.057	.252	.000	.171	.229	-5.3	.5	.4	41	0	0	0	0
FOLTYNEWICZ, M.	HI	TCBA	.021	.021	.021	.043	.000	.000	.021	-11.0	1	0	52	0	0	5	0
FARMER, B.	HI	TCBA	.000	.200	.000	.200	.000	.250	.250	-1.3	.4	.8	14	0	0	4	0
MILLER, S.			.000	.000	.000	.000	.000	.000	.000	-1.0	.0	.0	4	0	0	0	0
Hilton Head Hammerin' Hedgehogs			.244	.316	.436	.752	.191	.295	.720	121.0	788.5	4.9	6238	11	78	37	21

U-TCBA20 - Hilton Head Hamm	erin' H	edgehog	s - Play	er Pitching)																	
18 Pitchers	Tm	Lg	w	L PCT	sv	ERA	G	GS	CG S	HO QS	IP	н	R	ER	HR	SO	BB				P	
MILLER, B.	HI	TCBA	0	0 .	0	.00	1	0	0	0 0	.1	0	0	0	0	0	0					
BUMMER, A.	HI	TCBA	4	4 .500	26	2.17	50	0	0	0 0	66.1	34	16	16	7	62	19		1		15 18	
ROMO, S.	HI	TCBA	5	6 .455	3	2.25	55	0	0	0 0	72.0	40	23	18	7	68	19			1		
McKAY, B.	HI	TCBA	5	2 .714	0	3.02	11	9	0	0 7	59.2	58	22	20	4	61	19					
NEWCOMB, S.	HI	TCBA	5	2 .714	1	3.07	43	4	0	0 3	82.0	61	32	28	12	75	26		- 66			
CASTILLO, L.	HI	TCBA	10	3 .435	0	3.14	32	32	6	4 18	217.2	154	85	76	26	230	69					
WOODRUFF, B.	HI	TCBA	11	7 .611	0	3.53	22	22	2	1 15	137.2	112	61	54	17	146	43					
BEDROSIAN, C.	HI	TCBA	3	2 .600	1	3.73	49	1	0	0 0	70.0	56	31	29	11	65	32				A AL	(a)
FARMER, B.	HI	TCBA	3	4 .429	2	3.74	46	2	0	0 1	74.2	72	33	31	9	72	36				PH ADD	
MATZ, S.	HI	TCBA	11	8 .579	0	3.95	29	29	2	0 16	186.2	185	95	82	28	185	45					8
URENA, J.	HI	TCBA	8	4 .667	0	4.25	15	15	3	1 9	108.0	112	53	51	13	82	25				3 00	
ERLIN, R.	HI	TCBA	8	8 .500	0	4.79	18	17	3	0 7	114.2	128	65	61	20	120	37		-	-	- 58///	SE I
LOVELADY, R.	HI	TCBA	2	2 .500	0	4.94	22	0	0	0 0	31.0	45	21	17	7	28	10		12		90	A.
MONTGOMERY, M.	HI	TCBA	2	1 .667	0	5.27	33	4	2	0 2	70.0	66	41	41	14	61	21		-			1
MILLER, S.			1	0 1.000	0	5.79	3	2	0	0 1	14.0	26	9	9	1	15	8					-
FOLTYNEWICZ, M.	HI	TCBA	9	.474	0	6.57	22	22	1	0 11	124.2	158	95	91	33	130	38					1
HOFFMAN, J.			0	2 .000	0	9.00	3	3	1	0 0	20.0	37	26	20	8	22	9					
DIAZ, E.	HI	TCBA	0	0.	0	37.80	1	0	0	0 0	1.2	5	7	7	3	1	1				and the second	
Hilton Head Hammerin' Hedgehogs			87	.537	33	4.04	455	162	20	6 90	1451.0	1349	715	651	220	1423	457				I a	
																				100		
18 Pitchers	Tm	Lg	SUP/	R/9	EDA	BF/9	BR/9	H/9	BB/9	SO/9	UD/0	ERPT	OBA	BF	DD		110	1A/D				44
MILLER, B.					ERA										BR	IBB	HB	WP	BK	100		
	HI	TCBA		.00	.00	27.0	.0	.0	.0	.0	.00	.2	.000	1	0	0	<u>– HB</u>	0	0 0			5
BUMMER, A.	н	TCBA TCBA		.00 2.17	.00 2.17	27.0 33.9	.0 6.9	.0 4.6	.0 2.2	.0 8.4	.00 .95	.2 16.8	.000 .149	1 250	0 51	0 3					1 Alert	0
BUMMER, A. ROMO, S.	HI HI	TCBA TCBA TCBA).).).	.00 2.17 2.88	.00 2.17 2.25	27.0 33.9 34.5	.0 6.9 6.9	.0 4.6 5.0	.0 2.2 1.8	.0 8.4 8.5	.00 .95 .88	.2 16.8 17.6	.000 .149 .157	1 250 276	0 51 55	0 3 5	0 1 1		0 0 1			
BUMMER, A. ROMO, S. McKAY, B.	HI HI HI	TCBA TCBA TCBA TCBA	3.	.00 2.17 2.88 3.32	.00 2.17 2.25 3.02	27.0 33.9 34.5 37.0	.0 6.9 6.9 11.6	.0 4.6 5.0 8.7	.0 2.2 1.8 2.9	.0 8.4 8.5 9.2	.00 .95 .88 .60	.2 16.8 17.6 9.5	.000 .149 .157 .261	1 250 276 245	0 51 55 77	0 3						
BUMMER, A. ROMO, S. McKAY, B. NEWCOMB, S.	HI HI HI HI	TCBA TCBA TCBA TCBA TCBA	 3.: 2.4	.00 2.17 2.88 3.32 3.51	.00 2.17 2.25 3.02 3.07	27.0 33.9 34.5 37.0 36.3	.0 6.9 6.9 11.6 9.4	.0 4.6 5.0 8.7 6.7	.0 2.2 1.8 2.9 2.6	.0 8.4 8.5 9.2 8.2	.00 .95 .88 .60 1.32	.2 16.8 17.6 9.5 12.6	.000 .149 .157 .261 .202	1 250 276 245 331	0 51 55 77 86	0 3 5 0 2	0 1 1 0 1		0 0 1 0 0			
BUMMER, A. ROMO, S. McKAY, B. NEWCOMB, S. CASTILLO, L.	HI HI HI HI	TCBA TCBA TCBA TCBA TCBA TCBA	.(.(3.; 2.4 3.(.00 2.17 2.88 3.32 3.51 3.51	.00 2.17 2.25 3.02 3.07 3.14	27.0 33.9 34.5 37.0 36.3 36.5	.0 6.9 6.9 11.6 9.4 9.6	.0 4.6 5.0 8.7 6.7 6.4	.0 2.2 1.8 2.9 2.6 2.8	.0 8.4 8.5 9.2 8.2 9.5	.00 .95 .88 .60 1.32 1.08	.2 16.8 17.6 9.5 12.6 31.7	.000 .149 .157 .261 .202 .194	1 250 276 245 331 883	0 51 55 77 86 232	0 3 5 0 2 1	0 1 1 0 1 10		0 0 1			
BUMMER, A. ROMO, S. McKAY, B. NEWCOMB, S. CASTILLO, L. WOODRUFF, B.	HI HI HI HI HI	TCBA TCBA TCBA TCBA TCBA TCBA TCBA	.(.(3.) 2.4 3.(5.4	.00 2.17 2.88 3.32 3.51 3.51 3.99	.00 2.17 2.25 3.02 3.07 3.14 3.53	27.0 33.9 34.5 37.0 36.3 36.5 37.1	.0 6.9 11.6 9.4 9.6 10.5	.0 4.6 5.0 8.7 6.7 6.4 7.3	.0 2.2 1.8 2.9 2.6 2.8 2.8 2.8	.0 8.4 8.5 9.2 8.2 9.5 9.5	.00 .95 .88 .60 1.32 1.08 1.11	.2 16.8 17.6 9.5 12.6 31.7 14.1	.000 .149 .157 .261 .202 .194 .217	1 250 276 245 331 883 568	0 51 55 77 86 232 160	0 3 5 0 2 1 0	0 1 1 0 1 10 5		0 0 1 0 0		MERCOT	
BUMMER, A. ROMO, S. McKAY, B. NEWCOMB, S. CASTILLO, L. WOODRUFF, B. BEDROSIAN, C.		TCBA TCBA TCBA TCBA TCBA TCBA TCBA	.(.(3.) 2.4 3.(5.4 1.)	0 .00 2.17 2.88 2 3.32 4 3.51 3.51 4 3.99 3.99 3.99	.00 2.17 2.25 3.02 3.07 3.14 3.53 3.73	27.0 33.9 34.5 37.0 36.3 36.5 37.1 38.4	.0 6.9 11.6 9.4 9.6 10.5 11.4	.0 4.6 5.0 8.7 6.7 6.4 7.3 7.2	.0 2.2 1.8 2.9 2.6 2.8 2.8 2.8 3.9	.0 8.4 8.5 9.2 8.2 9.5 9.5 8.4	.00 .95 .88 .60 1.32 1.08 1.11 1.41	.2 16.8 17.6 9.5 12.6 31.7 14.1 5.6	.000 .149 .157 .261 .202 .194 .217 .213	1 250 276 245 331 883 568 299	0 51 55 77 86 232 160 89	0 3 5 0 2 1	0 1 1 0 1 10		0 0 1 0 0 0 1 0			
BUMMER, A. ROMO, S. McKAY, B. NEWCOMB, S. CASTILLO, L. WOODRUFF, B. BEDROSIAN, C. FARMER, B.		TCBA TCBA TCBA TCBA TCBA TCBA TCBA TCBA	.(.(3.) 2.4 3.0 5.4 1.1 1.1	0 .00 2.17 2.88 3.32 3.51 3.51 3.99 3.99 3.99 3.98	.00 2.17 2.25 3.02 3.07 3.14 3.53 3.73 3.74	27.0 33.9 34.5 37.0 36.3 36.5 37.1 38.4 39.5	.0 6.9 11.6 9.4 9.6 10.5 11.4 13.4	.0 4.6 5.0 8.7 6.7 6.4 7.3 7.2 8.7	.0 2.2 1.8 2.9 2.6 2.8 2.8 3.9 4.2	.0 8.4 8.5 9.2 8.2 9.5 9.5 8.4 8.7	.00 .95 .88 .60 1.32 1.08 1.11 1.41 1.08	.2 16.8 17.6 9.5 12.6 31.7 14.1 5.6 6.0	.000 .149 .157 .261 .202 .194 .217 .213 .254	1 250 276 245 331 883 568 299 328	0 51 55 77 86 232 160 89 111	0 3 5 0 2 1 0 2 1	0 1 1 0 1 10 5 3 4		0 0 1 0 0 0 1 0 0			
BUMMER, A. ROMO, S. McKAY, B. NEWCOMB, S. CASTILLO, L. WOODRUFF, B. BEDROSIAN, C. FARMER, B. MATZ, S.		TCBA TCBA TCBA TCBA TCBA TCBA TCBA TCBA	.(.(3.) 2.4 3.0 5.4 1.) 1.) 5.1	.00 .00 2.17 2.88 3.32 3.51 3.51 3.51 3.99 3.99 3.98 4.58	.00 2.17 2.25 3.02 3.07 3.14 3.53 3.73 3.74 3.95	27.0 33.9 34.5 37.0 36.3 36.5 37.1 38.4 39.5 38.0	.0 6.9 6.9 11.6 9.4 9.6 10.5 11.4 13.4 11.4	.0 4.6 5.0 8.7 6.7 6.4 7.3 7.2 8.7 8.9	.0 2.2 1.8 2.9 2.6 2.8 2.8 3.9 4.2 2.1	.0 8.4 8.5 9.2 8.2 9.5 9.5 8.4 8.7 8.9	.00 .95 .88 .60 1.32 1.08 1.11 1.41 1.08 1.35	.2 16.8 17.6 9.5 12.6 31.7 14.1 5.6 6.0 10.4	.000 .149 .157 .261 .202 .194 .217 .213 .254 .254	1 250 276 245 331 883 568 299 328 788	0 51 55 77 86 232 160 89 111 236	0 3 5 0 2 1 0 2 1 2	0 1 1 0 1 10 5 3 4 8		0 0 1 0 0 0 1 0 0 0			
BUMMER, A. ROMO, S. McKAY, B. NEWCOMB, S. CASTILLO, L. WOODRUFF, B. BEDROSIAN, C. FARMER, B. MATZ, S. URENA, J.		TCBA TCBA TCBA TCBA TCBA TCBA TCBA TCBA		.00 2.17 2.88 3.32 3.51 3.51 3.99 3.98 4.58 4.42	.00 2.17 2.25 3.02 3.07 3.14 3.53 3.73 3.74 3.95 4.25	27.0 33.9 34.5 37.0 36.3 36.5 37.1 38.4 39.5 38.0 37.5	.0 6.9 6.9 11.6 9.4 9.6 10.5 11.4 13.4 11.4	.0 4.6 5.0 8.7 6.7 6.4 7.3 7.2 8.7 8.9 9.3	.0 2.2 1.8 2.9 2.6 2.8 2.8 3.9 4.2 2.1 2.1	.0 8.4 8.5 9.2 8.2 9.5 9.5 8.4 8.7 8.9 6.8	.00 .95 .88 .60 1.32 1.08 1.11 1.41 1.08 1.35 1.08	.2 16.8 17.6 9.5 12.6 31.7 14.1 5.6 6.0 10.4 2.5	.000 .149 .157 .261 .202 .194 .217 .213 .254 .254 .254 .269	1 250 276 245 331 883 568 299 328 788 450	0 51 55 77 86 232 160 89 111 236 139	0 3 5 0 2 1 0 2 1 2 1 2 0	0 1 1 0 1 10 5 3 4 8 2		0 0 1 0 0 0 1 0 0			
BUMMER, A. ROMO, S. McKAY, B. NEWCOMB, S. CASTILLO, L. WOODRUFF, B. BEDROSIAN, C. FARMER, B. MATZ, S. URENA, J. ERLIN, R.		TCBA TCBA TCBA TCBA TCBA TCBA TCBA TCBA	.(.) 3.1 2.4 3.0 5.4 5.4 1.1 5.1 5.1 5.1 5.1	.00 .00 2.17 2.88 3.32 3.51 3.51 3.51 3.99 3.99 3.98 4.58 4.58 4.42 5.10 5.10	.00 2.17 2.25 3.02 3.07 3.14 3.53 3.73 3.74 3.95 4.25 4.79	27.0 33.9 34.5 37.0 36.3 36.5 37.1 38.4 39.5 38.0 37.5 39.6	.0 6.9 6.9 11.6 9.4 9.6 10.5 11.4 13.4 11.4 11.6 13.4	.0 4.6 5.0 8.7 6.7 6.4 7.3 7.2 8.7 8.9 9.3 10.0	.0 2.2 1.8 2.9 2.6 2.8 3.9 4.2 2.1 2.1 2.1 2.7	.0 8.4 8.5 9.2 8.2 9.5 9.5 8.4 8.7 8.9 6.8 9.4	.00 .95 .88 .60 1.32 1.08 1.11 1.41 1.08 1.35 1.08 1.57	.2 16.8 17.6 9.5 12.6 31.7 14.1 5.6 6.0 10.4 2.5 -4.2	.000 .149 .157 .261 .202 .194 .217 .213 .254 .254 .269 .281	1 250 276 245 331 883 568 299 328 788 450 504	0 51 55 77 86 232 160 89 111 236 139 171	0 3 5 0 2 1 0 2 1 2 0 2	0 1 1 0 1 10 5 3 4 8 2 8		0 0 1 0 0 0 1 0 0 0			
BUMMER, A. ROMO, S. McKAY, B. NEWCOMB, S. CASTILLO, L. WOODRUFF, B. BEDROSIAN, C. FARMER, B. MATZ, S. URENA, J. ERLIN, R. LOVELADY, R.		TCBA TCBA TCBA TCBA TCBA TCBA TCBA TCBA	.(.) 3.) 2.4 3.0 5.4 1.1 1.1 5.1 5.1 5.1 5.1 .(.00 .00 2.17 2.88 3.32 3.51 3.51 3.51 3.99 3.99 3.98 4.58 4.58 4.42 5.10 6.10	.00 2.17 2.25 3.02 3.07 3.14 3.53 3.73 3.74 3.95 4.25 4.79 4.94	27.0 33.9 34.5 37.0 36.3 36.5 37.1 38.4 39.5 38.0 37.5 39.6 42.4	.0 6.9 6.9 11.6 9.4 9.6 10.5 11.4 13.4 11.4 11.6 13.4 16.0	.0 4.6 5.0 8.7 6.7 6.4 7.3 7.2 8.7 8.9 9.3 10.0 13.1	.0 2.2 1.8 2.9 2.6 2.8 3.9 4.2 2.1 2.1 2.1 2.7 2.9	.0 8.4 8.5 9.2 8.2 9.5 9.5 8.4 8.7 8.9 6.8 9.4 8.1	.00 .95 .88 .60 1.32 1.08 1.11 1.41 1.08 1.35 1.08 1.57 2.03	.2 16.8 17.6 9.5 12.6 31.7 14.1 5.6 6.0 10.4 2.5 -4.2 -1.7	.000 .149 .157 .261 .202 .194 .217 .213 .254 .254 .254 .269 .281 .344	1 250 276 245 331 883 568 299 328 788 450 504 146	0 51 55 77 86 232 160 89 111 236 139 171 55	0 3 5 0 2 1 0 2 1 2 0 2 0	0 1 1 0 1 10 5 3 4 8 2 8 0		0 0 1 0 0 0 1 0 0 0			
BUMMER, A. ROMO, S. McKAY, B. NEWCOMB, S. CASTILLO, L. WOODRUFF, B. BEDROSIAN, C. FARMER, B. MATZ, S. URENA, J. ERLIN, R. LOVELADY, R. MONTGOMERY, M.		TCBA TCBA TCBA TCBA TCBA TCBA TCBA TCBA	.(. .(. 3.) 2.4 3.0 5.4 5.4 5.4 5.1 5.1 5.1 1.4 1.4 1.4	0 .00 0 2.17 0 2.17 0 2.88 2 3.32 4 3.51 5 3.51 4 3.99 3 3.99 3 3.98 2 4.58 4 4.42 5 5.10 0 6.10 4 5.27	.00 2.17 2.25 3.02 3.07 3.14 3.53 3.73 3.74 3.95 4.25 4.25 4.79 4.94 5.27	27.0 33.9 34.5 37.0 36.3 36.5 37.1 38.4 39.5 38.0 37.5 39.6 42.4 37.5	.0 6.9 6.9 11.6 9.4 9.6 10.5 11.4 13.4 11.4 11.6 13.4 16.0 11.6	.0 4.6 5.0 8.7 6.7 6.4 7.3 7.2 8.7 8.9 9.3 10.0 13.1 8.5	.0 2.2 1.8 2.9 2.6 2.8 3.9 4.2 2.1 2.1 2.1 2.7 2.9 2.7	.0 8.4 8.5 9.2 8.2 9.5 9.5 8.4 8.7 8.9 6.8 9.4 8.1 7.8	.00 .95 .88 .60 1.32 1.08 1.11 1.41 1.08 1.35 1.08 1.57 2.03 1.80	.2 16.8 17.6 9.5 12.6 31.7 14.1 5.6 6.0 10.4 2.5 -4.2 -1.7 -6.4	.000 .149 .157 .261 .202 .194 .217 .213 .254 .254 .269 .281 .344 .248	1 250 276 245 331 883 568 299 328 788 450 504 146 292	0 51 55 77 86 232 160 89 111 236 139 171 55 90	0 3 5 0 2 1 0 2 1 2 0 2 0 0 0	0 1 1 0 1 10 5 3 4 8 2 8 0 3		0 0 1 0 0 0 1 0 0 0 0 0 0 0 1			
BUMMER, A. ROMO, S. McKAY, B. NEWCOMB, S. CASTILLO, L. WOODRUFF, B. BEDROSIAN, C. FARMER, B. MATZ, S. URENA, J. ERLIN, R. LOVELADY, R. MONTGOMERY, M. MILLER, S.		TCBA TCBA TCBA TCBA TCBA TCBA TCBA TCBA	.(. .(. 3.) 2.4 3.0 5.4 5.4 5.4 5.1 5.1 5.1 5.1 5.1 5.1 5.1 5.1 5.1 5.1	0 .00 0 2.17 0 2.17 0 2.88 2 3.32 4 3.51 5 3.51 4 3.99 3 3.99 3 3.98 2 4.58 4 4.42 5 5.10 0 6.10 4 5.27 5 7.9	.00 2.17 2.25 3.02 3.07 3.14 3.53 3.73 3.74 3.95 4.25 4.79 4.94 5.27 5.79	27.0 33.9 34.5 37.0 36.3 36.5 37.1 38.4 39.5 38.0 37.5 39.6 42.4 37.5 46.9	.0 6.9 6.9 11.6 9.4 9.6 10.5 11.4 13.4 11.4 13.4 11.6 13.4 16.0 11.6 21.9	.0 4.6 5.0 8.7 6.7 6.4 7.3 7.2 8.7 8.9 9.3 10.0 13.1 8.5 16.7	.0 2.2 1.8 2.9 2.6 2.8 3.9 4.2 2.1 2.1 2.1 2.7 2.9 2.7 5.1	.0 8.4 8.5 9.2 8.2 9.5 9.5 8.4 8.7 8.9 6.8 9.4 8.1 7.8 9.6	.00 .95 .88 .60 1.32 1.08 1.11 1.41 1.08 1.35 1.08 1.57 2.03 1.80 .64	.2 16.8 17.6 9.5 12.6 31.7 14.1 5.6 6.0 10.4 2.5 -4.2 -1.7 -6.4 -2.1	.000 .149 .157 .261 .202 .194 .217 .213 .254 .254 .254 .269 .281 .344 .248 .400	1 250 276 245 331 883 568 299 328 788 450 504 146 292 73	0 51 55 77 86 232 160 89 111 236 139 171 55 90 34	0 3 5 0 2 1 0 2 1 2 0 2 0 0 0 0 0	0 1 1 0 1 10 5 3 4 8 2 8 0 3 0		0 0 1 0 0 0 1 0 0 0			
BUMMER, A. ROMO, S. McKAY, B. NEWCOMB, S. CASTILLO, L. WOODRUFF, B. BEDROSIAN, C. FARMER, B. MATZ, S. URENA, J. ERLIN, R. LOVELADY, R. MONTGOMERY, M. MILLER, S. FOLTYNEWICZ, M.		TCBA TCBA TCBA TCBA TCBA TCBA TCBA TCBA	.(. .(. 3.) 2.4 3.0 5.4 5.4 5.4 5.4 5.4 5.4 5.4 5.4 5.4 5.4	0 .00 0 2.17 0 2.17 0 2.88 2 3.32 4 3.51 5 3.51 4 3.99 3 3.99 3 3.98 2 4.58 4 4.42 5 5.10 0 6.10 4 5.27 5 5.79 6 6.86	.00 2.17 2.25 3.02 3.07 3.14 3.53 3.73 3.74 3.95 4.25 4.79 4.94 5.27 5.79 6.57	27.0 33.9 34.5 37.0 36.3 36.5 37.1 38.4 39.5 38.0 37.5 39.6 42.4 37.5 46.9 40.6	.0 6.9 6.9 11.6 9.4 9.6 10.5 11.4 13.4 11.4 13.4 11.6 13.4 16.0 11.6 21.9 14.3	.0 4.6 5.0 8.7 6.7 6.4 7.3 7.2 8.7 8.9 9.3 10.0 13.1 8.5 16.7 11.4	.0 2.2 1.8 2.9 2.6 2.8 3.9 4.2 2.1 2.1 2.1 2.7 2.9 2.7 5.1 2.7	.0 8.4 8.5 9.2 8.2 9.5 9.5 8.4 8.7 8.9 6.8 9.4 8.1 7.8 9.6 9.4	.00 .95 .88 .60 1.32 1.08 1.11 1.41 1.08 1.35 1.08 1.57 2.03 1.80 .64 2.38	.2 16.8 17.6 9.5 12.6 31.7 14.1 5.6 6.0 10.4 2.5 .4.2 .1.7 .6.4 .2.1 .29.3	.000 .149 .157 .261 .202 .194 .217 .213 .254 .254 .254 .269 .281 .344 .248 .400 .307	1 250 276 245 331 883 568 299 328 788 450 504 146 292 73 562	0 51 55 77 86 232 160 89 111 236 139 171 55 90 34 198	0 3 5 0 2 1 0 2 1 2 0 2 0 0 0 0 0 0	0 1 1 0 1 10 5 3 4 8 2 8 0 3		0 0 1 0 0 0 1 0 0 0 0 0 0 0 1			
BUMMER, A. ROMO, S. McKAY, B. NEWCOMB, S. CASTILLO, L. WOODRUFF, B. BEDROSIAN, C. FARMER, B. MATZ, S. URENA, J. ERLIN, R. LOVELADY, R. MONTGOMERY, M. MILLER, S. FOLTYNEWICZ, M. HOFFMAN, J.		TCBA TCBA TCBA TCBA TCBA TCBA TCBA TCBA	.(. .(. 3.) 2.4 3.0 5.4 5.4 5.4 5.1 5.1 5.1 5.1 5.1 5.1 5.4 5.4 5.4 5.4 5.4 5.4	0 .00 0 2.17 0 2.17 0 2.88 2 3.32 4 3.51 5 3.51 4 3.99 3 3.99 3 3.98 2 4.58 4 4.42 5 5.10 0 6.10 4 5.27 5 5.79 6 6.86 0 11.70	.00 2.17 2.25 3.02 3.07 3.14 3.53 3.73 3.74 3.95 4.25 4.79 4.94 5.27 5.79 6.57 9.00	27.0 33.9 34.5 37.0 36.3 36.5 37.1 38.4 39.5 38.0 37.5 39.6 42.4 37.5 46.9 40.6 45.9	.0 6.9 6.9 11.6 9.4 9.6 10.5 11.4 13.4 11.4 13.4 11.6 13.4 16.0 11.6 21.9 14.3 21.1	.0 4.6 5.0 8.7 6.7 6.4 7.3 7.2 8.7 8.9 9.3 10.0 13.1 8.5 16.7 11.4 16.6	.0 2.2 1.8 2.9 2.6 2.8 3.9 4.2 2.1 2.1 2.1 2.7 2.9 2.7 5.1 2.7 4.0	.0 8.4 8.5 9.2 8.2 9.5 9.5 8.4 8.7 8.9 6.8 9.4 8.1 7.8 9.6 9.4 9.9	.00 .95 .88 .60 1.32 1.08 1.11 1.41 1.08 1.35 1.08 1.57 2.03 1.80 .64 2.38 3.60	.2 16.8 17.6 9.5 12.6 31.7 14.1 5.6 6.0 10.4 2.5 .4.2 .1.7 .6.4 .2.1 .29.3 .10.1	.000 .149 .157 .261 .202 .194 .217 .213 .254 .254 .254 .269 .281 .344 .248 .400 .307 .402	1 250 276 245 331 883 568 299 328 788 450 504 146 292 73 562 102	0 51 55 77 86 232 160 89 111 236 139 171 55 90 34	0 3 5 0 2 1 0 2 1 2 0 2 0 0 0 0 0	0 1 1 0 1 10 5 3 4 8 2 8 0 3 0		0 0 1 0 0 0 1 0 0 0 0 0 0 0 1			
BUMMER, A. ROMO, S. McKAY, B. NEWCOMB, S. CASTILLO, L. WOODRUFF, B. BEDROSIAN, C. FARMER, B. MATZ, S. URENA, J. ERLIN, R. LOVELADY, R. MONTGOMERY, M. MILLER, S. FOLTYNEWICZ, M.		TCBA TCBA TCBA TCBA TCBA TCBA TCBA TCBA	.(. .(. 3.) 2.4 3.0 5.4 5.4 5.4 5.4 5.4 5.4 5.4 5.4 5.4 5.4	.00 2.17 2.88 3.32 3.51 3.51 3.51 3.51 3.99 3.98 4.58 4.58 4.58 5.10 6.10 5.27 5.79 6.866 11.70 37.80	.00 2.17 2.25 3.02 3.07 3.14 3.53 3.73 3.74 3.95 4.25 4.79 4.94 5.27 5.79 6.57	27.0 33.9 34.5 37.0 36.3 36.5 37.1 38.4 39.5 38.0 37.5 39.6 42.4 37.5 46.9 40.6	.0 6.9 6.9 11.6 9.4 9.6 10.5 11.4 13.4 11.4 13.4 11.6 13.4 16.0 11.6 21.9 14.3	.0 4.6 5.0 8.7 6.7 6.4 7.3 7.2 8.7 8.9 9.3 10.0 13.1 8.5 16.7 11.4	.0 2.2 1.8 2.9 2.6 2.8 3.9 4.2 2.1 2.1 2.1 2.7 2.9 2.7 5.1 2.7 4.0 5.4	.0 8.4 8.5 9.2 8.2 9.5 9.5 8.4 8.7 8.9 6.8 9.4 8.1 7.8 9.6 9.4	.00 .95 .88 .60 1.32 1.08 1.11 1.41 1.08 1.35 1.08 1.57 2.03 1.80 .64 2.38	.2 16.8 17.6 9.5 12.6 31.7 14.1 5.6 6.0 10.4 2.5 .4.2 .1.7 .6.4 .2.1 .29.3	.000 .149 .157 .261 .202 .194 .217 .213 .254 .254 .254 .269 .281 .344 .248 .400 .307	1 250 276 245 331 883 568 299 328 788 450 504 146 292 73 562	0 51 55 77 86 232 160 89 111 236 139 171 55 90 34 198	0 3 5 0 2 1 0 2 1 2 0 2 0 0 0 0 0 0 0	0 1 1 0 1 10 5 3 4 8 2 8 0 3 0		0 0 1 0 0 0 1 0 0 0 0 0 0 0 1			

Four days later, the right hander ONE-HITS the Ironmen in Gunpowder, walking one and fanning 11. A single by Trey Mancini is the only hit.

April 24, 2019 Luis Castillo NO-HIT Hereford, 4-0, striking out 13 hitters and walking only one.

Four months later, he ONE-HITS Rochester (Aug 28) walking one and fanning six. A Tim Beckham double is the only hit.



ARLINGTON RAILSPLITTERS 2020 OPENING DAY STARTING LINEUP

-W-

1-Adam Eaton, CF
2-Kolten Wong, 2B
3-Tim Anderson, SS
4-Nicholas Castellanos, LF
5-Josh Donaldson, 3B
6-Rhys Hoskins, 1B
7-Randal Grichuk, RF
8-Jeff Mathis, C
9-Stephen Strasburg, P

Don Hirsch (and Marty Fiehl)

9730 SW 75th Loop Ocala, FL 34481 (732) 216-1368 donlohi53@centurylink.net

😭 U-TCBA20 - Arlingto	on Rai	Isplitters	- Playe	er Pit	ching													[
17 Pitchers	Tm	Lg	w	L	РСТ	SV	ERA	G	GS	CG	SHO	QS		P_ H		ER	HR	SO	BB	
SADLER, C.	AR	TCBA	9	2	.818	33	2.05	62	0	0	0	0	57.	.0 37	14	13	6	42	13	
OTTAVINO, A.	AR	TCBA	3	3	.500	5	2.19	71	0	0	0	0	70.	.0 38	3 17	17	7	94	50	
KINTZLER, B.	AR	TCBA	3	1	.750	4	2.64	62	0	0	0	0	61.	.1 44	22	18	10	44	10	
KELLEY, S.	AR	TCBA	2	1	.667	0	3.46	40	0	0	0	0	41.	.2 35	5 18	16	7	44	13	
STRASBURG, S.	AR	TCBA	17	11	.607	0	3.67	32	32	5	2	20	213	.1 186	5 93	87	27	277	59	
BOWMAN, M.	AR	TCBA	0	3	.000	1	3.78	28	0	0	0	0	33.	.1 24	17	14	5	22	14	
LIRIANO, F.	AR	TCBA	6	2	.750	3	3.88	63	0	0	0	0	67.	.1 61	31	29	7	75	48	
COLE, T.	AR	TCBA	2	1	.667	0	3.88	16	5	1	1	2	46.	.1 52	2 21	20	3	52	9	
HUDSON, D.	AR	TCBA	9	11	.450	0	3.95	30	30	2	1	18	182	.1 148	8 82	80	32	128	74	
TUIVAILALA, S.	AR	TCBA	1	0	1.000	1	3.97	20	0	0	0	0	22.	.2 19) 11	10	2	32	12	
JUNIS, J.	AR	TCBA	16	9	.640	0	4.18	30	30	3	1	14	189	2 189	99	88	16	190	65	
GANT, J.	AR	TCBA	3	1	.750	2	4.50	54	0	0	0	0	68.	.0 73	3 34	34	11	69	26	
MUSGROVE, J.	AR	TCBA	8	14	.364	0	4.95	31	31	2	0	13	176.	.1 204	113	97	30	164	42	
MATHIS, J.	AR	TCBA	0	0	-	0	5.40	3	0	0	0	0	5.	3 0.	3 3	3	1	2	1	
JURADO, A.	AR	TCBA	5	15	.250	0	6.14	31	31	0	0	7	170	.0 228	3 134	116	43	139	57	
BARD, L.	AR	TCBA	1	3	.250	0	6.19	9	3	1	0	1	32.	.0 44	1 28	22	11	27	6	
HOLADAY, B.	AR	TCBA	0	0	_	0	27.00	2	0	0	0	0	2.	.1 7	7	7	0	3	4	
Arlington Railsplitters			85	77	.525	49	4.20	584	162	14	5	75	1438	2 1397	744	671	218	1404	503	
17 Pitchers	Tm	Lg	SUP		R/9	ERA	BF/9	BR/9	H/9			0/9	HR/9	ERPT	OBA	BF	BR	IBB	HB	WP
SADLER, C.	AR	TCBA		.0	2.21	2.05	34.1	8.1	5.8			6.6	.95	15.2	.185	216	51	1	2	0
OTTAVINO, A.	AR	TCBA		.0	2.19	2.19	38.7	11.1	4.9			2.1	.90	17.6	.154	301	86	4	2	2
KINTZLER, B.	AR	TCBA		.0	3.23	2.64	34.3	8.4	6.5			6.5	1.47	12.4	.204	234	57	1	4	0
KELLEY, S.	AR	TCBA		.0	3.89	3.46	35.9	10.2	7.6			9.5	1.51	4.6	.230	166	47	2	1	2
STRASBURG, S.	AR	TCBA		.4	3.92	3.67	37.4	10.5	7.8			1.7	1.14	18.6	.228	887	250	1	6	4
BOWMAN, M.	AR	TCBA		.0	4.59	3.78	37.8	9.4	6.5			5.9	1.35	2.5	.192	140	35	3	0	0
LIRIANO, F.	AR	TCBA		.0	4.14	3.88	41.4	15.1	8.2			0.0	.94	4.3	.245	310	113	2	6	0
COLE, T.	AR	TCBA		.5	4.08	3.88	37.9	12.0	10.1			0.1	.58	2.9	.281	195	62	0	1	0
HUDSON, D.	AR	TCBA		.9	4.05	3.95	37.5	11.1	7.3			6.3	1.58	10.2	.220	760	225	2	5	2
TUIVAILALA, S.	AR	TCBA		.0	4.37	3.97	40.5	13.9	7.5			2.7	.79	1.2	.224	102	35	0	4	0
JUNIS, J.	AR	TCBA	4	.6	4.70	4.18	39.0	12.3	9.0		.0	9.0	.76	5.9	.256	821	260	2	8	2
GANT, J.	AR	TCBA		.0	4.50	4.50	39.2	13.1	9.7			9.1	1.46	3	.272	296	99	0	0	0
MUSGROVE, J.	AR	TCBA		.3	5.77	4.95	39.2	13.1	10.4			8.4	1.53	-9.7	.288	769	257	1	12	1
MATHIS, J.	AR	TCBA		.0	5.40	5.40	45.0	18.0	14.4			3.6	1.80	5	.348	25	10	0	1	0
JURADO, A.	AR	TCBA		.8	7.09	6.14	41.7	15.1	12.1			7.4	2.28	-31.9	.318	788	286	5	6	4
BARD, L.	AR	TCBA	4	.2	7.88	6.19	40.8	14.9	12.4		.7	7.6	3.09	-6.2	.324	145	53	0	3	0
HOLADAY, B.	AR	TCBA		.0	27.00	27.00	69.4	42.4	27.0			1.6	.00	-5.8	.500	18	11	0	0	0
Arlington Railsplitters				.2	4.65	4.20	38.6	12.1	8.7	3		8.8	1.36	41.1	.252	6173	1937	24	61	17

Nati onals

Strasburg

 Junis

😭 U-TCBA20 - Arlingt	on Rai	ilsplitters	- Player	Batting																
31 Players	Tm	Lg	AVG	G	AB	R	н	2B	3B	HR	тв	RBI	SO	BB	ASB	SB	CS	SBP	GDP	1000 A 6 7 1
OTTAVINO, A.	AR	TCBA	1.000	71	1	0	1	0	0	0	1	0	0	0	0	0	0	-	0	
GANT, J.	AR	TCBA	.667	54	3	0	2	1	0	0	3	0	0	0	0	0	0	4	0	
ANDERSON, T.	AR	TCBA	.338	134	491	72	166	28	0	20	254	83	105	18	20	16	4	80.0	13	The second second second second
SANTANA, D.	AR	TCBA	.293	123	352	66	103	12	4	20	183	61	115	26	6	6	0	100.0	5	
GOINS, R.	AR	TCBA	.279	61	43	12	12	1	0	0	13	2	9	8	0	0	0	- S	2	
GARCIA, G.	AR	TCBA	.267	86	146	28	39	6	2	7	70	20	25	19	0	0	0	-	0	
HOLADAY, B.	AR	TCBA	.263	82	76	7	20	3	0	2	29	11	10	7	0	0	0	-	4	
HOSKINS, R.	AR	TCBA	.260	162	534	78	139	41	5	25	265	90	161	118	1	1	0	100.0	7	
DONALDSON, J.	AR	TCBA	.246	159	561	95	138	31	1	33	270	85	165	101	1	1	0	100.0	8	
CASTELLANOS, N.	AR	TCBA	.246	158	622	81	153	47	3	29	293	111	132	31	0	0	0	-	9	Anderson
MUNOZ, Y.	AR	TCBA	.241	102	112	20	27	6	0	0	33	8	25	1	3	2	1	66.7	2	
GRICHUK, R.	AR	TCBA	.235	159	603	64	142	23	5	22	241	77	162	32	0	0	0		22	
FLOWERS, T.	AR	TCBA	.235	97	264	27	62	16	0	10	108	35	104	26	0	0	0	9	7	
WONG, K.	AR	TCBA	.231	127	503	66	116	19	3	8	165	34	84	42	26	25	1	96.2	2	
EATON, A.	AR	TCBA	.230	147	544	88	125	17	3	17	199	44	139	70	13	8	5	61.5	7	
ROGERS, J.	AR	TCBA	.222	23	54	5	12	1	0	4	25	7	18	0	0	0	0		2	
COLE, T.	AR	TCBA	.222	16	9	1	2	0	0	0	2	0	4	1	0	0	0	1	0	
MATHIS, J.	AR	TCBA	.209	104	187	11	39	7	0	5	61	18	69	6	0	0	0	÷.	1	Castellanos
LIRIANO, F.	AR	TCBA	.200	63	5	0	1	1	0	0	2	2	1	1	0	0	0	×	0	
JURADO, A.	AR	TCBA	.196	31	56	4	11	0	0	0	11	1	15	2	0	0	0	1	2	
JUNIS, J.	AR	TCBA	.158	30	57	5	9	1	1	0	12	4	14	4	0	0	0	-	0	
BOUR, J.	AR	TCBA	.150	63	60	7	9	1	0	4	22	5	16	6	0	0	0		2	and the second
STRASBURG, S.	AR	TCBA	.139	32	79	4	11	1	0	0	12	4	30	0	0	0	0	-	0	
MUSGROVE, J.	AR	TCBA	.109	31	55	1	6	0	2	0	10	4	17	0	0	0	0	1	0	
HUDSON, D.	AR	TCBA	.067	30	60	2	4	0	0	0	4	1	26	0	0	0	0		1	I TEN
BARD, L.	AR	TCBA	.000	9	7	0	0	0	0	0	0	0	3	1	0	0	0		0	1/2
BOWMAN, M.	AR	TCBA	.000	28	2	0	0	0	0	0	0	0	1	0	0	0	0	1	0	
SADLER, C.	AR	TCBA	.000	62	2	0	0	0	0	0	0	0	1	0	0	0	0		0	
KINTZLER, B.	AR	TCBA	.000	62	1	0	0	0	0	0	0	0	1	0	0	0	0	×	0	
TUIVAILALA, S.	AR	TCBA	.000	20	1	0	0	0	0	0	0	0	0	0	0	0	0	1	0	
KELLEY, S.	AR	TCBA	-	40	0	0	0	0	0	0	0	0	0	0	0	0	0	-	0	CLOY
Arlington Railsplitters			.246	2366	5490	744	1349	263	29	206	2288	707	1452	520	70	59	11	84.3	96	
<																			>	

A PARA

😰 U-TCBA20 - Arlingto	on Rai	Isplitters	- Player l	Batting													
31 Players	Tm	Lg	AVG	OBP	SLG	OPS	ISO	SECA	ТА	RCON	RC	RC/G	PA	IBB	HBP	SH	SF
OTTAVINO, A.	AR	TCBA	1.000	1.000	1.000	2.000	.000	.000		.5	1.0		1	0	0	0	0
GANT, J.	AR	TCBA	.667	.667	1.000	1.667	.333	.333	3.000	1.0	2.0	54.0	3	0	0	0	0
ANDERSON, T.	AR	TCBA	.338	.363	.517	.880	.179	.240	.851	32.8	88.3	6.9	515	7	3	0	3
SANTANA, D.	AR	TCBA	.293	.342	.520	.862	.227	.318	.854	21.3	64.1	6.7	384	1	2	0	3
GOINS, R.	AR	TCBA	.279	.392	.302	.694	.023	.209	.636	.8	5.3	4.4	51	0	0	0	0
GARCIA, G.	AR	TCBA	.267	.359	.479	.839	.212	.342	.850	7.9	27.1	6.8	168	0	2	1	0
HOLADAY, B.	AR	TCBA	.263	.321	.382	.703	.118	.211	.600	.4	8.5	3.8	84	1	0	0	1
HOSKINS, R.	AR	TCBA	.260	.397	.496	.894	.236	.459	.965	46.0	114.6	7.7	657	5	4	0	1
DONALDSON, J.	AR	TCBA	.246	.365	.481	.846	.235	.417	.877	35.5	105.5	6.5	673	5	6	0	4
CASTELLANOS, N.	AR	TCBA	.246	.285	.471	.756	.225	.275	.688	9.9	82.8	4.6	663	0	5	0	5
MUNOZ, Y.	AR	TCBA	.241	.246	.295	.540	.054	.071	.409	-6.5	7.7	2.3	115	0	0	1	1
GRICHUK, R.	AR	TCBA	.235	.277	.400	.676	.164	.217	.571	-7.1	60.6	3.4	640	3	3	0	2
FLOWERS, T.	AR	TCBA	.235	.315	.409	.724	.174	.273	.665	3.1	33.7	4.4	295	2	5	0	0
WONG, K.	AR	TCBA	.231	.305	.328	.633	.097	.229	.626	-3.0	57.6	4.0	558	0	12	0	1
EATON, A.	AR	TCBA	.230	.335	.366	.701	.136	.270	.682	4.3	71.6	4.5	634	1	17	0	2
ROGERS, J.	AR	TCBA	.222	.222	.463	.685	.241	.241	.568	9	4.6	2.8	55	0	0	1	0
COLE, T.	AR	TCBA	.222	.300	.222	.522	.000	.111	.429	5	.8	2.5	12	0	0	2	0
MATHIS, J.	AR	TCBA	.209	.231	.326	.557	.118	.150	.450	-10.0	14.5	2.5	199	1	0	4	2
LIRIANO, F.	AR	TCBA	.200	.333	.400	.733	.200	.400	.750	.1	.7	4.5	6	1	0	0	0
JURADO, A.	AR	TCBA	.196	.237	.196	.434	.000	.036	.298	-5.2	2.8	1.4	65	0	1	6	0
JUNIS, J.	AR	TCBA	.158	.213	.211	.424	.053	.123	.333	-5.6	3.2	1.6	69	0	0	8	0
BOUR, J.	AR	TCBA	.150	.227	.367	.594	.217	.317	.528	-2.5	4.6	2.4	66	0	0	0	0
STRASBURG, S.	AR	TCBA	.139	.139	.152	.291	.013	.013	.176	-11.6	2.0	.7	87	0	0	8	0
MUSGROVE, J.	AR	TCBA	.109	.125	.182	.307	.073	.073	.224	-8.0	1.5	.7	62	0	1	6	0
HUDSON, D.	AR	TCBA	.067	.097	.067	.163	.000	.000	.105	-11.5	.5	.2	66	0	2	4	0
BARD, L.	AR	TCBA	.000	.125	.000	.125	.000	.143	.143	-1.4	.1	.3	9	0	0	1	0
BOWMAN, M.	AR	TCBA	.000	.000	.000	.000	.000	.000	.000	5	.0	.0	2	0	0	0	0
SADLER, C.	AR	TCBA	.000	.000	.000	.000	.000	.000	.000	5	.0	.0	2	0	0	0	0
KINTZLER, B.	AR	TCBA	.000	.000	.000	.000	.000	.000	.000	3	.0	.0	1	0	0	0	0
TUIVAILALA, S.	AR	TCBA	.000	.000	.000	.000	.000	.000	.000	3	.0	.0	1	0	0	0	0
KELLEY, S.	AR	TCBA	-			-	(H)	-	-	.0	-	-	0	0	0	0	0
Arlington Railsplitters			.246	.317	.417	.734	.171	.274	.690	88.1	742.5	4.6	6143	27	63	42	25
<																	>

Stephen Strasburg twice struck out 13 batters in one game. His season high was 14, against Hereford on April 15th, 4-0.



Three different Railsplitters hit grand slams this year: Tyler Flowers, Rhys Hoskins and Danny Santana



2020 Opening Day Starting Lineup Fargo Fungoes 1-David Fletcher, SS 2-Alex Gordon, CF 3-Dexter Fowler, RF 4-Yoan Moncada, 3B 5-Josh Vanmeter, 1B 6-Gary Sanchez, C 7-DJ Stewart, LF 8-Ty France, 2B 9-Kyle Hendricks, P

Jeff Hobbs

167 Juniper Drive Boone, NC 28607 (828) 719-1165 Jeffrey.hobbs@gmail.com

	go Fu	ngoes - P	Player Ba	tting																H CAL
32 Players	Tm	Lg	AVG	G	AB	R	Н	2B	3B	HR	TB	RBI	SO	BB	ASB	SB	CS	SBP	GDP	
MAEDA, K.	FF	TCBA	.345	26	58	5	20	5	0	0	25	3	15	0	0	0	0		0	
MONCADA, Y.	FF	TCBA	.329	140	496	90	163	34	2	22	267	84	159	49	11	10	1	90.9	2	
FLETCHER, D.	FF	TCBA	.293	153	629	99	184	30	4	13	261	53	91	67	17	9	8	52.9	10	6
ALVAREZ, Y.	FF	TCBA	.281	110	317	55	89	25	3	16	168	53	88	43	0	0	0	-	7	A 10 3
GREGORIUS, D.	FF	TCBA	.274	120	332	43	91	19	5	22	186	71	71	13	2	2	0	100.0	3	
ZIMMERMAN, R.	FF	TCBA	.274	81	190	27	52	16	1	9	97	36	36	20	0	0	0	120	4	
FOWLER, D.	FF	TCBA	.271	136	491	102	133	20	1	25	230	75	144	75	7	6	1	85.7	6	
STEWART, D.	FF	TCBA	.263	16	57	8	15	2	0	3	26	10	11	3	0	0	0		0	- 100 M
STANTON, G.	FF	TCBA	.262	47	65	10	17	3	2	4	36	17	19	12	0	0	0	1.00	3	and the second second
VANMETER, J.	FF	TCBA	.257	71	183	29	47	8	0	7	76	29	41	34	9	9	0	100.0	8	and the second sec
GALLAGHER, C.	FF	TCBA	.248	63	109	9	27	8	0	1	38	8	31	10	0	0	0	-	3	
SANCHEZ, G.	FF	TCBA	.247	116	405	61	100	19	0	27	200	79	118	30	1	1	0	100.0	8	
NOLA, A.	FF	TCBA	.243	87	263	35	64	11	0	10	105	41	73	26	0	0	0	140	7	
GOODWIN, B.	FF	TCBA	.243	111	371	46	90	19	0	13	148	57	112	40	4	4	0	100.0	6	Moncada
PERAZA, J.	FF	TCBA	.235	105	302	41	71	11	4	8	114	35	49	16	4	3	1	75.0	5	
SISCO, C.	FF	TCBA	.232	45	112	10	26	1	0	4	39	9	37	7	0	0	0		4	Fowler
GORDON, A.	FF	TCBA	.219	141	503	65	110	28	0	8	162	35	79	56	7	2	5	28.6	4	
ZIMMERMANN, J.	FF	TCBA	.186	38	43	2	8	1	2	0	13	3	10	3	0	0	0	-	2	
KIERMAIER, K.	FF	TCBA	.173	82	185	16	32	6	2	2	48	10	52	12	13	12	1	92.3	3	
RODRIGUEZ, S.	FF	TCBA	.170	57	100	10	17	2	0	3	28	7	45	11	0	0	0	14	0	
HENDRICKS, K.	FF	TCBA	.154	31	65	1	10	1	0	0	11	8	25	1	0	0	0	-	1	
FRANCE, T.	FF	TCBA	.153	48	137	10	21	5	0	3	35	13	32	4	0	0	0	100	4	and the same
KIKUCHI, Y.	FF	TCBA	.143	59	28	1	4	0	0	0	4	0	11	2	0	0	0	(12)	0	
SWANSON, E.	FF	TCBA	.143	39	14	1	2	0	0	0	2	0	6	1	0	0	0		0	
CANNING, G.	FF	TCBA	.077	20	26	2	2	0	0	0	2	1	6	1	0	0	0	1.00	0	
DARVISH, Y.	FF	TCBA	.075	31	67	2	5	0	0	0	5	2	38	2	0	0	0	120	0	
GRAY, J.	FF	TCBA	.065	27	46	2	3	0	0	0	3	4	17	4	0	0	0	-	1	a sta
POMERANZ, D.	FF	TCBA	.000	26	14	1	0	0	0	0	0	1	8	1	0	0	0	-	0	Retty clarge 22.
HALE, D.	FF	TCBA	.000	51	5	0	0	0	0	0	0	0	2	0	0	0	0	1.44	0	
CRICHTON, S.	FF	TCBA	.000	35	1	0	0	0	0	0	0	0	1	0	0	0	0	142	0	
CRICK, K.	FF	TCBA	-	45	0	0	0	0	0	0	0	0	0	0	0	0	0		0	
VINCENT, N.	FF	TCBA	-	48	0	0	0	0	0	0	0	0	0	0	0	0	0		0	
Fargo Fungoes	-		.250	2205	5614	783	1403	274	26	200	2329	744	1427	543	75	58	17	77.3	91	

🚔 🖬 🗧 🖬 🖬

U-TCBA20 - Fargo Fungoes - Player Batting

C TOPALO TUR	gora	igoes i	ruyer bu	ung														
32 Players	Tm	Lg	AVG	OBP	SLG	OPS	ISO	SECA	TA	RCON	RC	RC/G	PA	IBB	HBP	SH	SF	
MAEDA, K.	FF	TCBA	.345	.356	.431	.787	.086	.086	.684	1.7	9.1	5.9	63	0	1	4	0	
MONCADA, Y.	FF	TCBA	.329	.392	.538	.930	.210	.327	.985	45.3	110.5	8.8	554	9	5	0	4	
FLETCHER, D.	FF	TCBA	.293	.358	.415	.773	.122	.231	.728	18.1	94.9	5.5	701	1	0	0	5	
ALVAREZ, Y.	FF	TCBA	.281	.369	.530	.899	.249	.385	.906	24.0	63.0	7.2	363	1	2	0	1	
GREGORIUS, D.	FF	TCBA	.274	.298	.560	.858	.286	.331	.824	16.4	55.7	6.0	351	0	0	2	4	
ZIMMERMAN, R.	FF	TCBA	.274	.343	.511	.853	.237	.342	.824	10.5	33.1	6.3	210	0	0	0	0	
FOWLER, D.	FF	TCBA	.271	.377	.468	.846	.198	.360	.877	31.5	93.1	6.9	575	0	9	0	0	
STEWART, D.	FF	TCBA	.263	.300	.456	.756	.193	.246	.690	.9	8.0	5.2	60	0	0	0	0	
STANTON, G.	FF	TCBA	.262	.377	.554	.930	.292	.477	.941	5.7	13.2	7.0	77	0	0	0	0	
VANMETER, J.	FF	TCBA	.257	.372	.415	.787	.158	.393	.826	10.8	30.1	5.6	218	1	0	0	1	
GALLAGHER, C.	FF	TCBA	.248	.333	.349	.682	.101	.193	.612	.2	12.9	4.1	123	0	4	0	0	
SANCHEZ, G.	FF	TCBA	.247	.317	.494	.811	.247	.323	.780	16.1	63.8	5.4	452	1	13	0	3	
NOLA, A.	FF	TCBA	.243	.318	.399	.717	.156	.255	.655	2.7	33.6	4.3	296	0	4	0	3	
GOODWIN, B.	FF	TCBA	.243	.326	.399	.725	.156	.275	.693	6.5	50.7	4.7	420	3	7	0	2	
PERAZA, J.	FF	TCBA	.235	.294	.377	.672	.142	.202	.608	-2.4	34.4	3.9	333	1	11	0	4	
SISCO, C.	FF	TCBA	.232	.363	.348	.711	.116	.179	.689	2.1	14.9	4.5	135	1	16	0	0	
GORDON, A.	FF	TCBA	.219	.310	.322	.632	.103	.209	.577	-10.6	53.7	3.6	574	0	12	0	3	
ZIMMERMANN, J.	FF	TCBA	.186	.239	.302	.541	.116	.186	.432	-2.6	2.9	1.9	50	0	0	4	0	
KIERMAIER, K.	FF	TCBA	.173	.235	.259	.494	.086	.211	.478	-10.5	12.4	2.1	200	1	3	0	0	
RODRIGUEZ, S.	FF	TCBA	.170	.282	.280	.562	.110	.220	.530	-4.2	9.2	3.0	117	0	5	0	1	
HENDRICKS, K.	FF	TCBA	.154	.164	.169	.333	.015	.031	.214	-8.5	2.0	.9	72	0	0	5	1	
FRANCE, T.	FF	TCBA	.153	.209	.255	.465	.102	.131	.375	-11.5	7.0	1.6	148	0	6	0	1	
KIKUCHI, Y.	FF	TCBA	.143	.200	.143	.343	.000	.071	.250	-3.5	1.1	1.1	33	0	0	3	0	
SWANSON, E.	FF	TCBA	.143	.200	.143	.343	.000	.071	.250	-1.8	.5	1.1	16	0	0	1	0	
CANNING, G.	FF	TCBA	.077	.111	.077	.188	.000	.038	.125	-4.8	.4	.4	30	0	0	3	0	
DARVISH, Y.	FF	TCBA	.075	.101	.075	.176	.000	.030	.113	-12.5	.6	.3	71	0	0	2	0	
GRAY, J.	FF	TCBA	.065	.135	.065	.200	.000	.087	.159	-8.1	1.0	.5	62	0	0	10	2	
POMERANZ, D.	FF	TCBA	.000	.063	.000	.063	.000	.071	.071	-3.2	.1	.2	19	0	0	3	1	
HALE, D.	FF	TCBA	.000	.000	.000	.000	.000	.000	.000	-1.3	.0	.0	5	0	0	0	0	
CRICHTON, S.	FF	TCBA	.000	.000	.000	.000	.000	.000	.000	3	.0	.0	1	0	0	0	0	
CRICK, K.	FF	TCBA	-	-	÷.	-	14	(H)	-	.0	-	-	0	0	0	0	0	
VINCENT, N.	FF	TCBA	-	-	-	-	-	-	-	.0	-	-	0	0	0	0	0	
Fargo Fungoes			.250	.325	.415	.740	.165	.269	.701	107.1	782.9	4.8	6329	19	98	37	36	

~

~

😭 U-TCBA20 - Farg	go Fu	ngoes - Pl	ayer Pit	ching															1	6	R	
13 Pitchers	Tm	Lg	w	L PO	T SV	ERA	G	GS	CG	SHO	QS	IP	н	R	ER	HR	SO	BB				
POMERANZ, D.	FF	TCBA	5	3 .6	25 0	3.00	26	7	1	0	4	72.0	69	32	24	13	104	22	. 7	-	-	P
HALE, D.	FF	TCBA	2	3 .4	00 16	3.59	51	0	0	0	0	42.2	34	18	17	3	27	19	0	-	Same.	123
KIKUCHI, Y.	FF	TCBA	9	4 .6	2 5	3.87	59	5	0	0	2	139.2	147	64	60	18	116	36	- 9	10	12	W.
VINCENT, N.	FF	TCBA	3	4 .4	29 2	3.91	48	0	0	0	0	48.1	57	25	21	5	42	17		100	20	
CRICHTON, S.	FF	TCBA	3	5 .3	75 5	3.98	35	0	0	0	0	31.2	44	15	14	4	32	6			also.	
CRICK, K.	FF	TCBA	0	2 .0	00 1	4.15	45	0	0	0	0	47.2	48	28	22	6	59	25				
HENDRICKS, K.	FF	TCBA	6 1	0.3	75 0	4.52	31	31	2	0	15	199.1	195	105	100	32	153	50	1			70
GRAY, J.	FF	TCBA	10 1	1 .4	76 0	4.99	27	27	2	2	11	171.1	160	106	95	33	153	74	11		100	
ZIMMERMANN, J.	FF	TCBA	7 1	1 .3	39 1	5.02	38	16	0	0	2	143.1	182	95	80	20	129	51			11	
DARVISH, Y.	FF	TCBA	9 1	5.3	75 0	5.06	31	31	3	0	13	195.2	188	117	110	45	262	65	ΙΛ	n G	'ra	X 7
MAEDA, K.	FF	TCBA	8 1	3.3	31 0	5.32	26	26	0	0	11	157.1	174	97	93	24	191	68	J U	пu	ri a	y
SWANSON, E.	FF	TCBA	3	4 .4	29 2	6.30	39	2	0	0	0	95.2	111	77	67	35	112	28				
CANNING, G.	FF	TCBA	3	9.2	50 0	6.75	20	17	0	0	5	94.2	124	83	71	21	100	33				
Fargo Fungoes			68 9	.4	20 32	4.84	476	162	8	2	63	1439.1	1533	862	774	259	1480	494				
13 Pitchers	Tm	Lg	SUP/9	R/9	ERA	BF/9	BR/9	H/9	BB/9	SC	0/9	HR/9 E	RPT (OBA	BF	BR	IBB	HB	WP	BK		
POMERANZ, D.	FF	TCBA	3.6	4.00	3.00	38.0	11.4	8.6	2.6	1	3.0	1.63	11.6	.249	304	91	1	1	0	0		
HALE, D.	FF	TCBA	.0	3.80	3.59	38.2	11.0	7.2	3.4		5.7	.63		.217	181	52	3	2	2	0		
KIKUCHI, Y.	FF	TCBA	2.7		3.87	38.0	12.1	9.5	2.3		7.5	1.16		.271	589	188	1	6	2	2		
VINCENT, N.	FF	TCBA	.0		3.91	41.3	14.2	10.6	2.8		7.8	.93		.288	222	76	2	4	0	2		
CRICHTON, S.	FF	TCBA	.0		3.98	40.1	13.6	12.5	1.1		9.1	1.14		.331	141	48	2	0	2	0		
CRICK, K.	FF	TCBA	.0		4.15	40.8	14.2	9.1	4.7		1.1	1.13		.254	216	75	0	2	1	0		
HENDRICKS, K.	FF	TCBA	4.2		4.52	37.5	11.3	8.8	2.2		5.9	1.44		.254	831	250	2	7	1	0		
GRAY, J.	FF	TCBA	4.4		4.99	39.1	12.4	8.4	3.9		B.0			.242	744	237	0	3	4	0		
ZIMMERMANN, J.	FF	TCBA	3.7		5.02	41.5	14.9	11.4	3.1		B.1	1.26		.307	661	237	1	5	6	0		
DARVISH, Y.	FF	TCBA	4.9		5.06	38.6	12.2	8.6	3.0		2.1			.249	839	266	0	13	5	0		
MAEDA, K.	FF	TCBA	5.1	- 1846-1847	5.32	40.7	14.3	10.0	3.9		0.9			.276	712	250	0	8	2	0		
SWANSON, E.	FF	TCBA	.3		6.30	39.4	13.1	10.4	2.6		0.5			.285	419	139	0	0	1	0		
CANNING, G.	FF	TCBA	3.8		6.75	42.4	15.1	11.8	3.1	_	9.5			.305	446	159	0	2	3	0		
Fargo Fungoes			3.4	5.39	4.84	39.4	12.9	9.6	3.0	:	9.3	1.62	61.6	.269	6305	2068	12	53	29	4	~	

May 20, 2019 Yu Darvish fans 17 batters in just 8 innings, defeating the Railsplitters, in Arlington, by a 4-1 score



September 11, 2019 David Fletcher hit three solo home runs in a 12-4 win over the Wrecking Crew in West Coast







Jose Peraza hit two grand slams this year. Didi Gregorius (UL), Josh Vanmeter (LL) and DJ Stewart (UR) hit one each



												Wild Cards
	w	L	PCT	GB	Mg #	STRK	Last 10	Home	Away	1 Run	X-Inn	which Calus
Tcba Today ML2019												1-Beacon
Metro Division		1.223								0000000		
Beacon Braves	109	53	.673	~	1	W 1	6-4	60-21	49-32	37-22	10- 8	2-Rochester
Bethesda Bambinos	109	53	.673	-	1	W 3	7-3	54-27	55-26	25-19	12-4	3-Newark
Newark Eagles	95	67	.586	14.0	7	W 1	5-5	52-29	43-38	30-23	9-6	
Eastport Athletics	89	73	.549	20.0		L 1	6-4	50-31	39-42	22-17	6-4	4-WestCoast
Scranton Spanish Flies	68	94	.420	41.0	-	L 1	4-6	34-47	34-47	15-34	6-10	
Long Island Islanders	62	100	.383	47.0	× .	L 3	2-8	34-47	28-53	18-26	8-5	
Central Division												
Morgantown Raiders	90	72	.556	-	х	L 2	5- 5	49-32	41-40	26-19	12-1	
Mimosa Mirthmakers	85	77	.525	5.0	÷	L 1	5- 5	42-39	43-38	16-18	7-6	
Evanston Bees	82	80	.506	8.0		W 2	5- 5	38-43	44-37	24-24	6-13	
Waukesha Freemen	76	86	.469	14.0	5	W 1	5- 5	39-42	37-44	16-23	4-6	
Bradenton Buckeyes	75	87	.463	15.0	÷	W 2	8-2	41-40	34-47	20-25	8-7	
Horseshoe Bay Polos	43	119	.265	47.0	Ξ.	L 2	2-8	26-55	17-64	15-28	2-7	
Capitol Division												
Edinburgh Scotsmen	107	55	.660	-	х	L 2	8-2	56-25	51-30	23-19	4-3	
Gunpowder Ironmen	76	86	.469	31.0		L 2	2-8	40-41	36-45	21-21	6-8	
Innisfree Dukes	74	88	.457	33.0	Ξ.	W 2	4-6	35-46	39-42	20-23	5-11	
Silver Spring Senators	69	93	.426	38.0	-	W 2	6-4	35-46	34-47	18-17	6-10	
Rapidan Rapids	53	109	.327	54.0		L 3	5- 5	27-54	26-55	13-22	3-8	
Hereford Highlanders	44	118	.272	63.0	3	W 3	5-5	24-57	20-61	18-31	5-11	
Atlantic Division												
Farmington Rats	111	51	.685	-	Х	W 4	8-2	49-32	62-19	31-14	16-8	
Rochester Cheetahs	98	64	.605	13.0	5	L 1	4-6	49-32	49-32	22-21	7-10	
West Coast Wrecking Crew	89	73	.549	22.0		L 3	3-7	43-38	46-35	22-17	8-6	
Hilton Head Hammerin' Hedgehogs	87	75	.537	24.0	ш. Ш	L 4	4-6	41-40	46-35	23-19	6-9	
Arlington Railsplitters	85	77	.525	26.0	÷	W 3	8-2	48-33	37-44	29-16	11-3	
Fargo Fungoes	68	94	.420	43.0		W 1	3-7	37-44	31-50	18-24	5-8	~

🗁 🖬 | 🖷 🗏 🖽

😭 U-TCBA20 - Tcba Today ML2019 - Team vs Team

	BB	BT	NE	EA	SS	LI	MR	MI	EB	WA	BR	HO	ES	GU	ID	SI	RI	HH	FR	RO	WC	HI	AR	FF
Tcba Today ML2019																								
Metro Division																								
Beacon Braves		4-6	8-2	7-3	4-6	8-2	4-5	6-3	6-2	8-1	5-3	9- 0	2-3	3-2	4-1	3-2	5-0	4-1	3-2	2-3	4-1	2-3	3-2	5-0
Bethesda Bambinos	6-4		8-2	6-4	7-3	7-3	3-6	6-3	3-5	6-3	5-4	7-1	2-3	5-0	2-3	5-0	3-2	5-0	4-1	3-2	2-3	5-0	5-0	4-1
Newark Eagles	2-8	2-8		6-4	6-4	7-3	4-4	7-1	6-3	7-2	7-2	7-2	4-1	3-2	4-1	3-2	4-1	2-3	3-2	1-4	3-2	3-2	4-1	0- 5
Eastport Athletics	3-7	4-6	4-6		6-4	8-2	2-6	3-6	4-5	5-3	6-3	7-2	1-4	4-1	3-2	4-1	4-1	5-0	2-3	1-4	2-3	4-1	3-2	4-1
Scranton Spanish Flies	6-4	3-7	4-6	4-6		7-3	3-6	3-6	4-5	5-3	1-7	4-5	2-3	1-4	2-3	2-3	4-1	3-2	1-4	2-3	1-4	2-3	2-3	2-3
Long Island Islanders	2-8	3-7	3-7	2-8	3-7		5-4	2-6	3-6	5-4	5-4	5-3	0-5	1-4	2-3	3-2	4-1	2-3	1-4	3-2	2-3	3-2	1-4	2-3
Central Division																								
Morgantown Raiders	5-4	6-3	4-4	6-2	6-3	4-5		5-5	6-4	8-2	2-8	9-1	1-4	4-1	3-2	3-2	5-0	5-0	1-4	1-4	1-4	1-4	2-3	2-3
Mimosa Mirthmakers	3-6	3-6	1-7	6-3	6-3	6-2	5- 5		6-4	2-8	6-4	9-1	2-3	4-1	3-2	2-3	4-1	4-1	1-4	2-3	2-3	1-4	5-0	2-3
Evanston Bees	2-6	5-3	3-6	5-4	5-4	6-3	4-6	4-6		4-6	6-4	7-3	1-4	2-3	4-1	2-3	3-2	4-1	3-2	3-2	3-2	2-3	2-3	2-3
Waukesha Freemen	1-8	3-6	2-7	3-5	3-5	4-5	2-8	8-2	6-4		5-5	9-1	2-3	2-3	4-1	3-2	4-1	3-2	1-4	3-2	2-3	2-3	2-3	2-3
Bradenton Buckeyes	3-5	4-5	2-7	3-6	7-1	4-5	8-2	4-6	4-6	5-5		7-3	0-5	3-2	2-3	3-2	3-2	4-1	1-4	0-5	0-5	2-3	2-3	4-1
Horseshoe Bay Polos	0- 9	1-7	2-7	2-7	5-4	3-5	1-9	1-9	3-7	1-9	3-7		1-4	2-3	1-4	1-4	2-3	5-0	1-4	2-3	2-3	2-3	0-5	2-3
Capitol Division																								
Edinburgh Scotsmen	3-2	3-2	1-4	4-1	3-2	5-0	4-1	3-2	4-1	3-2	5-0	4-1		9-1	7-3	6-4	6-4	7-3	4-4	4-5	4-5	3-5	7-2	8-1
Gunpowder Ironmen	2-3	0-5	2-3	1-4	4-1	4-1	1-4	1-4	3-2	3-2	2-3	3-2	1-9		4-6	6-4	7-3	8-2	4-5	3-6	4-4	7-2	4-5	2-6
Innisfree Dukes	1-4	3-2	1-4	2-3	3-2	3-2	2-3	2-3	1-4	1-4	3-2	4-1	3-7	6-4		7-3	3-7	8-2	2-6	3-6	3-5	2-7	3-6	8-1
Silver Spring Senators	2-3	0-5	2-3	1-4	3-2	2-3	2-3	3-2	3-2	2-3	2-3	4-1	4-6	4-6	3-7		4-6	6-4	1-8	2-6	6-3	3-6	5-3	5-4
Rapidan Rapids	0- 5	2-3	1-4	1-4	1-4	1-4	0-5	1-4	2-3	1-4	2-3	3-2	4-6	3-7	7-3	6-4		5-5	4-5	3-5	1-8	0-8	3-6	2-7
Hereford Highlanders	1-4	0-5	3-2	0- 5	2-3	3-2	0-5	1-4	1-4	2-3	1-4	0- 5	3-7	2-8	2-8	4-6	5-5		2-7	2-7	1-8	4-5	2-6	3-5
Atlantic Division																								
Farmington Rats	2-3	1-4	2-3	3-2	4-1	4-1	4-1	4-1	2-3	4-1	4-1	4-1	4-4	5-4	6-2	8- 1	5-4	7-2		9-1	7-3	7-3	6-4	9-1
Rochester Cheetahs	3-2	2-3	4-1	4-1	3-2	2-3	4-1	3-2	2-3	2-3	5-0	3-2	5-4	6-3	6-3	6-2	5-3	7-2	1-9		6-4	7-3	6-4	6-4
West Coast Wrecking Crew	1-4	3-2	2-3	3-2	4-1	3-2	4-1	3-2	2-3	3-2	5-0	3-2	5-4	4-4	5-3	3-6	8- 1	8-1	3-7	4-6		6-4	3-7	4-6
Hilton Head Hammerin' Hedgeho		0- 5	2-3	1-4	3-2	2-3	4-1	4-1	3-2	3-2	3-2	3-2	5-3	2-7	7-2	6-3	8-0	5-4	3-7	3-7	4-6		5-5	8-2
Arlington Railsplitters	2-3	0- 5	1-4	2-3	3-2	4-1	3-2	0- 5	3-2	3-2	3-2	5-0	2-7	5-4	6-3	3-5	6-3	6-2	4-6	4-6	7-3	5-5		8-2
Fargo Fungoes	0- 5	1-4	5-0	1-4	3-2	3-2	3-2	3-2	3-2	3-2	1-4	3-2	1- 8	6-2	1- 8	4-5	7-2	5-3	1-9	4-6	6-4	2-8	2-8	~
<																								>

8:31 PM U-TCBA20 Tcba Today ML2019

U-TCBA20 - Tcba Today ML2019 - Club Batting																						
24 Teams	AVG	OBP	SLG	G	AB	н	2B	3B	HR	R	R/G	SO	BB	LOB	SB	CS	SBP					
Farmington Rats	.278	.346	.479	162	5810	1616	301	24	273	927	5.7	1324	574	1199	58	14	80.6					
Innisfree Dukes	.273	.330	.460	162	5832	1595	320	35	232	856	5.3	1351	452	1149	65	20	76.5					
Bethesda Bambinos	.269	.341	.501	162	5769	1550	295	26	331	972	6.0	1497	550	1133	36	5	87.8					
Mimosa Mirthmakers	.268	.331	.467	162	5725	1536	293	30	262	858	5.3	1404	489	1121	46	17	73.0					
Rochester Cheetahs	.264	.335	.470	162	5654	1493	327	12	271	910	5.6	1429	571	1095	73	12	85.9					
Beacon Braves	.264	.319	.451	162	5709	1507	277	25	246	837	5.2	1212	426	1047	108	29	78.8					
West Coast Wrecking Crew	.264	.334	.446	162	5588	1474	294	25	224	827	5.1	1278	562	1114	98	25	79.7					
Edinburgh Scotsmen	.262	.328	.459	162	5560	1459	325	24	240	828	5.1	1395	509	1088	54	15	78.3					
Morgantown Raiders	.259	.332	.458	162	5520	1431	266	29	258	852	5.3	1471	530	1086	58	24	70.7					
Waukesha Freemen	.257	.324	.458	162	5598	1438	262	37	263	845	5.2	1458	535	1067	69	21	76.7					
Gunpowder Ironmen	.257	.313	.446	162	5664	1454	350	19	228	763	4.7	1362	452	1088	21	10	67.7					
Eastport Athletics	.253	.325	.452	162	5540	1403	292	17	259	849	5.2	1567	542	1066	84	20	80.8					
Silver Spring Senators	.252	.314	.417	162	5610	1411	273	21	204	754	4.7	1492	481	1064	65	17	79.3					
Rapidan Rapids	.251	.301	.408	162	5611	1408	283	34	176	679	4.2	1539	375	1032	98	32	75.4					
Fargo Fungoes	.250	.325	.415	162	5614	1403	274	26	200	783	4.8	1427	543	1188	58	17	77.3					
Newark Eagles	.246	.325	.460	162	5503	1356	307	8	285	827	5.1	1348	591	1072	40	10	80.0					
Evanston Bees	.246	.317	.422	162	5617	1384	256	45	213	771	4.8	1394	558	1126	88	34	72.1					
Bradenton Buckeyes	.246	.303	.419	162	5576	1371	266	20	219	746	4.6	1471	422	1006	153	51	75.0					
Arlington Railsplitters	.246	.317	.417	162	5490	1349	263	29	206	744	4.6	1452	520	1094	59	11	84.3					
Hilton Head Hammerin' Hedgehogs	.244	.316	.436	162	5583	1364	289	27	242	778	4.8	1520	518	1122	88	26	77.2					
Scranton Spanish Flies	.243	.320	.419	162	5633	1370	306	29	209	766	4.7	1498	598	1188	58	15	79.5					
Long Island Islanders	.236	.300	.431	162	5594	1318	264	13	267	777	4.8	1522	445	1009	29	10	74.4					
Horseshoe Bay Polos	.229	.295	.400	162	5458	1248	301	22	196	645	4.0	1537	495	1051	101	43	70.1					
Hereford Highlanders	.218	.286	.404	162	5492	1198	261	19	240	633	3.9	1543	468	1029	21	1	95.5					
Tcba Today ML2019	.253	.320	.442	1944	134750	34136	6945	596	5744	19227	9.9	34491	12206	26234	1628	479	77.3					

8:35 PM U-TCBA20 Tcba Today ML2019

🗁 🖬 | 🖷 🖻 🖽

😰 U-TCBA20 - Tcba Today ML2019 - Club Pitching

0.24 DM IL TCRA20 Taba Today MI 2010

<

- 0 8

🛎 🖬 🗧 🖬

U-TCBA20 - Tcba Today ML2019 - Club Fielding

24 Teams	FLD	G	PO	Α	E	DP	TP	PB	OSB	OCS	OSBP	OSBA	DER	UER	UERP
Edinburgh Scotsmen	.988	162	4339	1309	71	103	0	6	24	22	52.2	.149	.743	44	7.8
Farmington Rats	.986	162	4471	1330	80	115	0	7	69	27	71.9	.417	.721	52	8.3
Beacon Braves	.986	162	4464	1344	85	124	0	5	39	15	72.2	.236	.723	49	7.6
West Coast Wrecking Crew	.985	162	4364	1411	90	127	0	7	43	22	66.2	.266	.695	61	8.0
Scranton Spanish Flies	.984	162	4366	1507	96	150	0	4	97	16	85.8	.600	.660	73	8.6
Eastport Athletics	.984	162	4317	1522	96	119	0	9	53	22	70.7	.331	.695	67	8.6
Bethesda Bambinos	.984	162	4441	1392	96	103	0	2	55	17	76.4	.334	.724	48	7.6
Hilton Head Hammerin' Hedgehogs	.984	162	4353	1480	96	127	0	- 7	68	16	81.0	.422	.697	64	9.0
Arlington Railsplitters	.984	162	4316	1485	96	115	0	21	77	18	81.1	.482	.687	73	9.8
Evanston Bees	.983	162	4420	1402	101	109	0	10	45	19	70.3	.275	.703	81	11.0
Gunpowder Ironmen	.982	162	4341	1464	109	115	0	13	44	14	75.9	.274	.685	87	10.3
Bradenton Buckeyes	.981	162	4323	1484	113	128	1	15	96	21	82.1	.600	.667	76	9.3
Mimosa Mirthmakers	.980	162	4373	1430	116	112	0	11	79	16	83.2	.488	.697	89	11.5
Hereford Highlanders	.979	162	4307	1507	123	151	0	4	54	14	79.4	.339	.646	99	10.1
Innisfree Dukes	.979	162	4392	1526	126	103	0	17	87	20	81.3	.535	.681	82	8.9
Morgantown Raiders	.979	162	4300	1513	124	109	0	11	45	22	67.2	.283	.689	89	11.6
Fargo Fungoes	.978	162	4318	1406	126	120	0	11	70	22	76.1	.438	.660	88	10.2
Newark Eagles	.978	162	4385	1426	128	88	0	- 7	66	26	71.7	.406	.705	84	12.0
Rochester Cheetahs	.978	162	4389	1390	131	95	0	13	125	30	80.6	.769	.702	86	11.7
Horseshoe Bay Polos	.977	162	4246	1598	135	152	0	11	88	22	80.0	.560	.639	119	11.3
Long Island Islanders	.977	162	4332	1385	136	129	0	16	86	16	84.3	.536	.655	116	12.4
Rapidan Rapids	.976	162	4306	1523	145	142	0	16	78	14	84.8	.489	.639	135	13.4
Waukesha Freemen	.976	162	4305	1420	143	103	0	6	85	26	76.6	.533	.673	103	12.3
Silver Spring Senators	.975	162	4338	1378	148	128	0	17	55	22	71.4	.342	.656	120	12.6
Tcba Today ML2019	.981	1944	104506	34632	2710	2867	1	246	1628	479	77.3	.421	.684	1985	10.3

1

~

U-TCBA20 - Tcba To	oday ML20)19 - Summ	ary														×
Batting Tcba Today ML2019	AVG 0	0BP <u>SLG</u> .320 .442	G	AB 34750 3		<u>2B</u> <u>3E</u> 5945 596			R/G 9.9		BB 12206					RRpW 10.51	
Pitching Tcba Today ML2019	ERA 4.45 19	<u>G</u> <u>CG</u> 944 282	SHO Q		IP 34835.1								WP 460	BK 44	OBA .253		
Fielding Tcba Today ML2019	FLD .981 1	G P(1944 10450		<u>E</u> 2710 2	DP TF 2867	P PB 1 246	OSB 1628	OCS 0	OSBP 77.3	OSBA .421		UER U 1985	UERP 10.3				
Major Leag		-						0									
ER	.252/. A 4.	.323/.4 .49	35					9.	.66 F	₹/G							
Fle	dg .9	84						73	3.3 (DSBP	•						
<																	>
8:37 PM U-TCBA2	0 Tcba To	oday ML20	19														

	The 10 players highest Batting					The 10 players highest Sluggin	
Name	Tm	Lg	AVG	PA	Name	Tm	Lg
ARENADO, N.	BB	TCBA	.345	653	BELLINGER, C.	WA	TCBA
MARTE, K.	WC	TCBA	.344	646	SOLER, J.	BT	TCBA
SEAGER, C.	LI	TCBA	.340	514	ARENADO, N.	BB	TCBA
ANDERSON, T.	AR	TCBA	.338	515	BREGMAN, A.	FR	TCBA
IGLESIAS, J.	WC	TCBA	.338	520	YELICH, C.	SS	TCBA
GURRIEL, Y.	FR	TCBA	.337	599	ALONSO, P.	HH	TCBA
BLACKMON, C.	ID	TCBA	.333	664	CRUZ, N.	MI	TCBA
MONCADA, Y.	FF	TCBA	.329	554	BLACKMON, C.	ID	TCBA
BRANTLEY, M.	BB	TCBA	.323	522	SEAGER, C.	LI	TCBA
YELICH, C.	SS	TCBA	.321	579	TROUT, M.	HI	TCBA

hi	ghest On Base	s with the Percentage		
Name	Tm	Lg	OBP	PA
TROUT, M.	HI	TCBA	.429	588
BREGMAN, A.	FR	TCBA	.423	703
SPRINGER, G.	FR	TCBA	.414	529
RIZZO, A.	BT	TCBA	.413	617
SANTANA, C.	RO	TCBA	.411	705
BELLINGER, C.	WA	TCBA	.406	699
RENDON, A.	SI	TCBA	.404	623
MARTE, K.	WC	TCBA	.403	646
YELICH, C.	SS	TCBA	.401	579
HOSKINS, R.	AR	TCBA	.397	657



SLG .682

.666

.662 .661 .649

.636

.630

.614

.596

.586

PA 699

725 653 703

579

681

534

664

514

588

	The 10 players with the most Runs Scored					The 10 players most Runs B			
Name	Tm	Lg	R	PA	Name	Tm	Lg	RBI	PA
BELLINGER, C.	WA	TCBA	139	699	SOLER, J.	BT	TCBA	151	725
BREGMAN, A.	FR	TCBA	135	703	ARENADO, N.	BB	TCBA	134	653
HARPER, B.	RO	TCBA	134	755	BELLINGER, C.	WA	TCBA	126	699
SOLER, J.	BT	TCBA	131	725	LINDOR, F.	ES	TCBA	125	624
MERRIFIELD, W.	WA	TCBA	125	756	ALONSO, P.	HH	TCBA	124	681
ALBIES, O.	ES	TCBA	123	717	GURRIEL, Y.	FR	TCBA	123	599
SANTANA, C.	RO	TCBA	119	705	SUAREZ, E.	MR	TCBA	122	681
SEMIEN, M.	EB	TCBA	119	740	CHAPMAN, M.	SS	TCBA	121	666
ARENADO, N.	BB	TCBA	117	653	BREGMAN, A.	FR	TCBA	121	703
ROSARIO, A.	ID	TCBA	116	695	ABREU, J.	ID	TCBA	114	708
	The 10 players most H					The 13 players most Dou			
	most m	15				most bou	Dies		

Name	Tm	Lg	н	PA
MERRIFIELD, W.	WA	TCBA	214	756
BLACKMON, C.	ID	TCBA	208	664
ARENADO, N.	BB	TCBA	204	653
MARTE, K.	WC	TCBA	200	646
SOLER, J.	BT	TCBA	196	725
ALBIES, O.	ES	TCBA	193	717
SEMIEN, M.	EB	TCBA	191	740
BREGMAN, A.	FR	TCBA	188	703
GURRIEL, Y.	FR	TCBA	186	599
FLETCHER, D.	FF	TCBA	184	701

The 13 players with the most Doubles									
Name	Tm	Lg	2B	PA					
BOGAERTS, X.	GU	TCBA	50	633					
BLACKMON, C.	ID	TCBA	48	664					
ALBIES, O.	ES	TCBA	48	717					
DEVERS, R.	GU	TCBA	47	637					
CASTELLANOS, N.	AR	TCBA	47	663					
REALMUTO, J.	ES	TCBA	45	598					
SEMIEN, M.	EB	TCBA	45	740					
BREGMAN, A.	FR	TCBA	44	703					
SEAGER, C.	LI	TCBA	42	514					
4 players tied at 41									

l he	e 12 players most Trij					The 10 players most Home			
Name	Tm	Lg	3B	PA	Name	Tm	Lg	HR	PA
ESCOBAR, E.	MI	TCBA	11	708	SOLER, J.	BT	TCBA	63	725
SEMIEN, M.	EB	TCBA	10	740	BELLINGER, C.	WA	TCBA	62	699
MERRIFIELD, W.	WA	TCBA	10	756	ALONSO, P.	HH	TCBA	58	681
BLACKMON, C.	ID	TCBA	8	664	BREGMAN, A.	FR	TCBA	52	703
ROSARIO, A.	ID	TCBA	8	695	ARENADO, N.	BB	TCBA	49	653
7 players tied at 7					SUAREZ, E.	MR	TCBA	49	681
					TORRES, G.	EA	TCBA	42	593

YELICH, C.

CHAPMAN, M.

MANCINI, T.

TCBA

TCBA

TCBA

41

41

40

579

666

682

SS

SS

GU

	The 10 players most Wa					The 10 players most Strik			
Name	Tm	Lg	BB	PA	Name	Tm	Lg	so	PA
HOSKINS, R.	AR	TCBA	118	657	HARPER, B.	RO	TCBA	228	755
GRANDAL, Y.	WC	TCBA	114	638	ALONSO, P.	HH	TCBA	205	681
SANTANA, C.	RO	TCBA	108	705	SUAREZ, E.	MR	TCBA	205	681
SOTO, J.	ID	TCBA	107	689	ACUNA, R.	HI	TCBA	205	699
BREGMAN, A.	FR	TCBA	103	703	SOLER, J.	BT	TCBA	176	725
DONALDSON, J.	AR	TCBA	101	673	CALHOUN, K.	EA	TCBA	166	593
HARPER, B.	RO	TCBA	100	755	DONALDSON, J.	AR	TCBA	165	673
TROUT, M.	HI	TCBA	98	588	GRICHUK, R.	AR	TCBA	162	640
BELLINGER, C.	WA	TCBA	98	699	STORY, T.	MR	TCBA	161	619
CONFORTO, M.	ES	TCBA	91	647	HOSKINS, R.	AR	TCBA	161	657

PU-TCBA20 - Tcba Toda	y ML2019 ·	Pitching Le	ad 🗖		3
					^
	e 13 player: best Wins -				
Name	Tm	Lg	W - L	PCT	
GREINKE, Z.	ES	TCBA	24-5	.828	
CORBIN, P.	ES	TCBA	21-7	.750	-
GRAY, S.	FR	TCBA	19- 2	.905	
MORTON, C.	RO	TCBA	19-4	.826	
FIERS, M.	EA	TCBA	18- 8	.692	
FRIED, M.	FR	TCBA	18- 8	.692	
MINOR, M.	BT	TCBA	18- 8	.692	
COLE, G.	BB	TCBA	17-7	.708	
STRASBURG, S.	AR	TCBA	17-11	.607	
4 players tied at 16					

The 10 players with the lowest Earned Run Average									
Name	Tm	Lg	ERA	IP					
GRAY, S.	FR	TCBA	2.45	198.0					
SANCHEZ, A.	WC	TCBA	2.64	198.0					
GREINKE, Z.	ES	TCBA	2.76	250.2					
BIEBER, S.	BT	TCBA	2.86	208.0					
deGROM, J.	MI	TCBA	2.91	232.0					
SCHERZER, M.	EB	TCBA	2.96	201.0					
CORBIN, P.	ES	TCBA	3.00	228.0					
COLE, G.	BB	TCBA	3.04	224.2					
CASTILLO, L.	HI	TCBA	3.14	217.2					
MORTON, C.	RO	TCBA	3.18	209.1					

PU-TCBA20 - Tcba Today M

1L2019 - Pitching	Lead		\mathbf{X}	

The 10 players with the most Strikeouts									
Name	Tm	Lg	SO	IP					
VERLANDER, J.	NE	TCBA	288	227.1					
COLE, G.	BB	TCBA	281	224.2					
STRASBURG, S.	AR	TCBA	277	213.1					
deGROM, J.	MI	TCBA	269	232.0					
DARVISH, Y.	FF	TCBA	262	195.2					
FLAHERTY, J.	SI	TCBA	262	216.0					
MORTON, C.	RO	TCBA	259	209.1					
LYNN, L.	WC	TCBA	256	239.2					
NOLA, A.	LI	TCBA	255	215.0					
SCHERZER, M.	EB	TCBA	253	201.0					



8-48 PM No Selections Made

V

≥ 🔲 🖥 🖻 🔟					
P U-TCBA20 - Tcba Toc	ay ML2019 -	Batting Le	ad 🗖		3
Т	he 10 players				^
	most MultiHit	Games			
Name	Tm	Lg	MHG	PA	
BLACKMON, C.	ID	TCBA	64	664	
MERRIFIELD, W.	WA	TCBA	64	756	
GURRIEL, Y.	FR	TCBA	61	599	
SOLER, J.	BT	TCBA	60	725	
ALBIES, O.	ES	TCBA	59	717	
MARTE, K.	WC	TCBA	58	646	
ARENADO, N.	BB	TCBA	55	653	
BREGMAN, A.	FR	TCBA	55	703	
SEMIEN, M.	EB	TCBA	55	740	
IGLESIAS, J.	WC	TCBA	53	520	
T	he 13 players	with the			
	most Stolen	Bases			
Name	Tm	Lg	SB	ASB	
VILLAR, J.	BR	TCBA	39	44	
ACUNA, R.	HI	TCBA	38	46	
MARTE, S.	BB	TCBA	32	36	
TATIS, F.	HO	TCBA	32	37	
SMITH, M.	RI	TCBA	32	45	
MONDESI, A.	FR	TCBA	31	36	
STORY, T.	MR	TCBA	30	36	
PHAM, T.	EA	TCBA	28	31	
5 players tied at 25					\sim

	The 10 players most Innings			
Name	Tm	Lg	IP	G
GREINKE, Z.	ES	TCBA	250.2	35
LYNN, L.	WC	TCBA	239.2	37
RODRIGUEZ, E.	GU	TCBA	234.1	35
deGROM, J.	MI	TCBA	232.0	33
CORBIN, P.	ES	TCBA	228.0	34
VERLANDER, J.	NE	TCBA	227.1	35
COLE, G.	BB	TCBA	224.2	32
GONZALES, M.	NE	TCBA	223.2	35
MINOR, M.	BT	TCBA	222.2	33
BERRIOS, J.	NE	TCBA	221.2	34

most Games Statted										
Name	Tm	Lg	GS	IP-s						
LYNN, L.	WC	TCBA	37	239.2						
NOVA, I.	RO	TCBA	36	196.1						
RODRIGUEZ, E.	GU	TCBA	35	234.1						
VERLANDER, J.	NE	TCBA	35	227.1						
GONZALES, M.	NE	TCBA	35	223.2						
GREINKE, Z.	ES	TCBA	34	249.2						
CORBIN, P.	ES	TCBA	34	228.0						
NOLA, A.	LI	TCBA	34	215.0						
9 players tied at 33										

most Complete Games											
Name	Tm	Lg	CG	GS							
COLE, G.	BB	TCBA	8	31							
BUCHHOLZ, C.	HO	TCBA	7	31							
BERRIOS, J.	NE	TCBA	7	33							
CASTILLO, L.	HI	TCBA	6	32							
deGROM, J.	MI	TCBA	6	33							
GREINKE, Z.	ES	TCBA	6	34							
GONZALES, M.	NE	TCBA	6	35							
RODRIGUEZ, E.	GU	TCBA	6	35							
4 players tied at 5											



The 10 players with the highest Range at Second Base										
Name	Tm	Lg	RNG	INN						
DIAZ, I.	НН	TCBA	5.03	755.0						
GORDON, D.	ID	TCBA	4.81	717.0						
ODOR, R.	HO	TCBA	4.68	881.0						
SCHOOP, J.	SS	TCBA	4.50	675.1						
FLETCHER, D.	FF	TCBA	4.45	1213.1						
CANO, R.	LI	TCBA	4.43	680.2						
TORRES, G.	EA	TCBA	4.41	1175.0						
HERNANDEZ, C.	BR	TCBA	4.39	1056.0						
KIPNIS, J.	HI	TCBA	4.32	667.1						
WONG, K.	AR	TCBA	4.23	1077.2						

The 10 players with the highest Range at Third Base										
Name	Tm	Lg	RNG	INN						
GUERRERO, V.	HO	TCBA	2.34	1044.2						
SUAREZ, E.	MR	TCBA	2.16	1338.2						
MORAN, C.	RI	TCBA	2.15	1060.1						
URSHELA, G.	ID	TCBA	2.10	1005.1						
TURNER, J.	NE	TCBA	2.10	929.1						
DONALDSON, J.	AR	TCBA	2.03	1405.2						
CHAPMAN, M.	SS	TCBA	1.99	1349.1						
RAMIREZ, J.	WC	TCBA	1.98	1105.0						
DEVERS, R.	GU	TCBA	1.97	1267.0						
SEAGER, K.	BR	TCBA	1.95	946.1						

The 10 players with the highest Fielding Average at Second Base									
Name	Tm	Lg	FLD	INN					
WONG, K.	AR	TCBA	.994	1077.2					
SCHOOP, J.	SS	TCBA	.994	675.1					
KIPNIS, J.	HI	TCBA	.994	667.1					
ALTUVE, J.	RO	TCBA	.991	1001.0					
LOPEZ, N.	SS	TCBA	.990	651.1					
SANCHEZ, Y.	EB	TCBA	.990	729.2					
LeMAHIEU, D.	GU	TCBA	.988	1050.2					
GORDON, D.	ID	TCBA	.987	717.0					
FRAZIER, A.	MI	TCBA	.985	1194.1					
McMAHON, R.	BT	TCBA	.985	871.0					

Name	Tm	Lg	FLD	IN
DONALDSON, J.	AR	TCBA	.991	1405.
ARENADO, N.	BB	TCBA	.988	1311.
CHAPMAN, M.	SS	TCBA	.980	1349.
RAMIREZ, J.	WC	TCBA	.980	1105.
MACHADO, M.	HH	TCBA	.975	1261
MORAN, C.	RI	TCBA	.973	1060
BREGMAN, A.	FR	TCBA	.971	1355
DEVERS, R.	GU	TCBA	.965	1267
LONGORIA, E.	LI	TCBA	.964	1051.
SEAGER, K.	BR	TCBA	.962	946

	The 10 player highest Range a				highes	The 10 players t Fielding Avera		tstop	
Name	Tm	Lg	RNG	INN	Name	Tm	Lg	FLD	INN
CRAWFORD, J.	НО	TCBA	5.33	629.1	ADAMES, W.	HI	TCBA	.994	1196.0
GALVIS, F.	FR	TCBA	4.82	791.1	GALVIS, F.	FR	TCBA	.991	791.1
BAEZ, J.	HH	TCBA	4.82	1078.0	STORY, T.	MR	TCBA	.986	1264.2
IGLESIAS, J.	WC	TCBA	4.81	1175.1	LINDOR, F.	ES	TCBA	.985	1259.2
GOODRUM, N.	EA	TCBA	4.72	766.2	MONDESI, A.	FR	TCBA	.983	692.0
ANDERSON, T.	AR	TCBA	4.69	1013.1	DeJONG, P.	BR	TCBA	.983	1197.0
ROSARIO, A.	ID	TCBA	4.67	1310.2	SEMIEN, M.	EB	TCBA	.980	1448.1
DeJONG, P.	BR	TCBA	4.65	1197.0	SIMMONS, A.	NE	TCBA	.978	950.0
MONDESI, A.	FR	TCBA	4.63	692.0	BAEZ, J.	HH	TCBA	.976	1078.0
ADAMES, W.	HI	TCBA	4.62	1196.0	ROJAS, M.	BT	TCBA	.976	642.0

	The 10 player highest Range					ie 10 players ielding Aver	s with the age in Left F	ield		
Name	Tm	Lg	RNG	INN	Name	Tm	Lg	FLD	INN	
BRANTLEY, M.	BB	TCBA	1.92	1001.0	BRANTLEY, M.	BB	TCBA	.991	1001.0	
MARKAKIS, N.	ES	TCBA	1.90	685.2	SOLER, J.	BT	TCBA	.988	1347.2	
SCHWARBER, K.	WA	TCBA	1.84	762.1	CALHOUN, K.	EA	TCBA	.987	1197.1	
SMITH, M.	RI	TCBA	1.83	793.0	MYERS, W.	SS	TCBA	.975	632.0	
CASTELLANOS, N.	AR	TCBA	1.73	1283.0	ALVAREZ, Y.	FF	TCBA	.964	650.0	
MYERS, W.	SS	TCBA	1.68	632.0	SMITH, M.	RI	TCBA	.964	793.0	
REYNOLDS, B.	WC	TCBA	1.68	910.2	BLACKMON, C.	ID	TCBA	.961	1232.2	
CALHOUN, K.	EA	TCBA	1.66	1197.1	REYNOLDS, B.	WC	TCBA	.960	910.2	
JIMENEZ, E.	SI	TCBA	1.64	842.2	MARTINEZ, J.	EB	TCBA	.958	625.1	
MARTINEZ, J.	EB	TCBA	1.64	625.1	CASTELLANOS, N.	AR	TCBA	.957	1283.0	~
									>	

^

📂 🖬 | 🔁 🖻 🛄

The 10 players with the highest Range in Center Field										
Name	Tm	Lg	RNG	INN						
GARCIA, A.	ES	TCBA	3.22	849.0						
CANHA, M.	FR	TCBA	3.19	675.1						
PUIG, Y.	WC	TCBA	2.96	1257.1						
ACUNA, R.	HI	TCBA	2.93	1369.0						
MANCINI, T.	GU	TCBA	2.92	772.1						
CAIN, L.	LI	TCBA	2.84	1194.1						
PHAM, T.	EA	TCBA	2.83	1230.0						
EATON, A.	AR	TCBA	2.82	1203.2						
YELICH, C.	SS	TCBA	2.81	898.1						
MARTE, S.	BB	TCBA	2.78	780.0						

The 10 players with the highest Range in Right Field									
Name	Tm	Lg	RNG	INN					
MARTINEZ, J.	NE	TCBA	2.06	939.0					
CONFORTO, M.	ES	TCBA	1.95	1246.1					
LAUREANO, R.	BB	TCBA	1.93	691.1					
JUDGE, A.	EA	TCBA	1.91	824.0					
HARPER, B.	RO	TCBA	1.78	1327.0					
BRYANT, K.	BT	TCBA	1.77	962.2					
VERDUGO, A.	SI	TCBA	1.70	665.2					
GRICHUK, R.	AR	TCBA	1.70	1217.2					
MERCADO, O.	WC	TCBA	1.70	651.2					
TROUT, M.	HI	TCBA	1.69	1118.0					

The 10 players with the highest Fielding Average in Center Field									
Name Tm Lg FLD									
YELICH, C.	SS	TCBA	1.000	898.1					
POLLOCK, A.	RO	TCBA	1.000	665.2					
CAIN, L.	LI	TCBA	.997	1194.1					
ACUNA, R.	HI	TCBA	.996	1369.0					
PUIG, Y.	WC	TCBA	.995	1257.1					
PHAM, T.	EA	TCBA	.992	1230.0					
MARGOT, M.	HH	TCBA	.992	799.1					
EATON, A.	AR	TCBA	.990	1203.2					
PILLAR, K.	HO	TCBA	.988	814.0					
SOTO, J.	ID	TCBA	.984	830.2					

The 10 players with the highest Fielding Average in Right Field									
Name	Tm	Lg	FLD	INN					
KEPLER, M.	EB	TCBA	1.000	835.2					
HARPER, B.	RO	TCBA	.996	1327.0					
BETTS, M.	MR	TCBA	.994	936.0					
LAUREANO, R.	BB	TCBA	.993	691.1					
CONFORTO, M.	ES	TCBA	.993	1246.1					
ROSARIO, E.	FR	TCBA	.985	797.2					
TROUT, M.	HI	TCBA	.981	1118.0					
MERCADO, O.	WC	TCBA	.976	651.2					
PEDERSON, J.	LI	TCBA	.971	782.0					
GRICHUK, R.	AR	TCBA	.970	1217.2					

The 10 players with the highest Fielding Average at First Base										
Name Tm Lg FLD INN										
BELLINGER, C.	WA	TCBA	.999	1366.2						
AGUILAR, J.	BR	TCBA	.999	794.2						
DAVIS, C.	HI	TCBA	.998	733.2						
MORELAND, M.	GU	TCBA	.998	657.1						
FREEMAN, F.	WC	TCBA	.998	1349.0						
GURRIEL, Y.	FR	TCBA	.998	1143.2						
OLSON, M.	EA	TCBA	.998	885.2						
RIZZO, A.	BT	TCBA	.997	1146.2						
HOSMER, E.	ES	TCBA	.996	925.2						
VOTTO, J.	EB	TCBA	.996	1152.2						

<

The 10 players with the highest Fielding Average at Pitcher										
Name	Tm	Lg	FLD	INN						
GREINKE, Z.	ES	TCBA	1.000	250.2						
RODRIGUEZ, E.	GU	TCBA	1.000	234.1						
HENDRICKS, K.	FF	TCBA	1.000	199.1						
BUCHHOLZ, C.	HO	TCBA	1.000	196.1						
QUINTANA, J.	NE	TCBA	1.000	190.2						
FIERS, M.	EA	TCBA	1.000	189.2						
SOROKA, M.	EA	TCBA	1.000	185.2						
LEAKE, M.	HH	TCBA	1.000	178.1						
PINEDA, M.	ES	TCBA	1.000	170.2						
YARBROUGH, R.	BR	TCBA	1.000	156.2						

	e 10 players ielding Ave	with the rage at Cate	cher		The 10 players with the lowest Opposition Stolen Base Average at Catcher					
Name	Tm	Lg	FLD	INN	Name	Tm	Lg	OSBA	INN	
MALDONADO, M.	HO	TCBA	.999	902.0	REALMUTO, J.	ES	TCBA	.091	1187.2	
REALMUTO, J.	ES	TCBA	.998	1187.2	VILORIA, M.	SI	TCBA	.155	869.0	
JANSEN, D.	EB	TCBA	.998	695.0	PEREZ, R.	BB	TCBA	.186	1014.1	
PEREZ, R.	BB	TCBA	.998	1014.1	JANSEN, D.	EB	TCBA	.207	695.0	
POSEY, B.	HH	TCBA	.998	744.1	GRANDAL, Y.	WC	TCBA	.240	1273.0	
PHEGLEY, J.	EB	TCBA	.997	649.1	VAZQUEZ, C.	GU	TCBA	.256	880.1	
FLOWERS, T.	AR	TCBA	.997	660.1	ALFARO, J.	MR	TCBA	.270	900.1	
GRANDAL, Y.	WC	TCBA	.996	1273.0	WOLTERS, T.	BT	TCBA	.298	665.0	
McCANN, J.	EA	TCBA	.995	905.2	PHEGLEY, J.	EB	TCBA	.319	649.1	
WOLTERS, T.	BT	TCBA	.994	665.0	POSEY, B.	HH	TCBA	.326	744.1	
C C C C C C C C C C C C C C C C C C C									>	




Pitcher – Eduardo Rodriguez of Gunpowder had 43 chances without an error, just edging Clay Buchholtz (HO) and Kyle Hendricks (FF) with 42 chances apiece
Catcher – J.T. Realmuto of Edinburgh earned 19 of 20 possible points
First Base – Cody Bellinger of Waukesha fielded .9991 to edge Jesus Aguilar (BR, .9985)
Second Base – Jonathan Schoop of Scranton earned 16 points
Third Base – Josh Donaldson of Arlington earned 15 points
Shortstop – Freddy Galvis of Farmington earned 18 points
Left Field – Michael Brantley of Beacon had a perfect score of 20 points (!!)
Center Field – Ronald Acuna, Jr. of Hilton Head and Yasiel Puig of West Coast each earned 14 points to each win a glove

Right Field – Michael Conforto of Edinburgh and Ramon Laureano of Beacon each earned 15 points to each win a glove.













#8 West Coast at #1 Farmington

#7 Newark at **#2 Bethesda**



#6 Rochester at **#3 Edinburgh**

#5 Beacon at **#4 Morgantown**

#5 Seed Beacon defeats Central Division champion #4 Seed Morgantown in six games

U-TCB/	420 -	Beacon Braves - Game S	Summ	aries	5					
6 Games I	Played									
Date	No.	Team	R	н	Е		G Sc	Starters	Decisions	Save
09/28/19	6	Beacon Braves	7	8	0		60	J. PAXTON	W, J. PAXTON	K. GILES
26:11m	6	Morgantown Raiders	5	9	0		21	D. DUFFY	L, D. DUFFY	
Date	No.	Team	R	н	Е	Inn	G Sc	Starters	Decisions	Save
09/27/19	5	Morgantown Raiders	4	5	1	11	72	J. MEANS	W, T. ROGERS	None
23:58m	5	Beacon Braves	3	7	0		65	G. COLE	L, L. HENDRIKS	
Date	No.	Team	R	н	Е		G Sc	Starters	Decisions	Save
09/26/19	4	Morgantown Raiders	2	6	0		32	C. ANDERSON	L, C. ANDERSON	
25:17m	4	Beacon Braves	13	16	1		59	F. MONTAS	W, F. MONTAS	None
Date	No.	Team	R	н	Е		G Sc	Starters	Decisions	Save
09/25/19	3	Morgantown Raiders	1	5	0		62	T. ROARK	L, T. ROARK	
15:20m	3	Beacon Braves	2	7	0		62	M. STROMAN	W, M. STROMAN	L. HENDRIKS
Date	No.	Team	R	н	Е		G Sc	Starters	Decisions	Save
09/24/19	2	Beacon Braves	3	6	0		30	J. PAXTON	L, J. PAXTON	
27:04m	2	Morgantown Raiders	5	6	2		58	D. DUFFY	W, D. DUFFY	None
Date	No.	Team	R	н	Е		G Sc	Starters	Decisions	Save
09/23/19	1	Beacon Braves	10	14	3		47	G. COLE	W, G. COLE	None
26:14m	1	Morgantown Raiders	4	6	0		31	J. MEANS	L, J. MEANS	

#6 Seed Rochester upsets Capitol Division #3 Seed Edinburgh in five games

U-TCBA20 - Rochester Cheetahs - Game Summaries

Mindau Ilal

5	Ga	m	es	PI	ay	ed
					-	

Date	No.	Team	R	н	Е
09/27/19	5	Edinburgh Scotsmen	2	7	0
17:47m	5	Rochester Cheetahs	3	10	1
Date	No.	Team	R	Н	Е
09/26/19	4	Edinburgh Scotsmen	1	5	0
15:50m	4	Rochester Cheetahs	4	9	0
Date	No.	Team	R	н	Е
09/25/19	3	Edinburgh Scotsmen	1	9	1
16:34m	3	Rochester Cheetahs	4	4	0
Date	No.	Team	R	н	Е
09/24/19	2	Rochester Cheetahs	4	7	0
16:05m	2	Edinburgh Scotsmen	0	2	1
Date	No.	Team	R	н	Е
09/23/19	1	Rochester Cheetahs	2	6	1
23:13m	1	Edinburgh Scotsmen	6	10	0

G Sc	Starters	Decisions	Save
52	M. PINEDA	L, M. PINEDA	
70	C. HAMELS	W, C. HAMELS	J. WEBB
G Sc	Starters	Decisions	Save
39	P. CORBIN	L, P. CORBIN	
65	C. MORTON	W, C. MORTON	B. WORKMAN
	-		127
G Sc	Starters	Decisions	Save
58	T. GLASNOW	L, T. GLASNOW	
53	G. GONZALEZ	W, G. GONZALEZ	J. ALVAREZ
G Sc	Starters	Decisions	Save
84	B. ANDERSON	W, B. ANDERSON	None
45	Z. GREINKE	L, Z. GREINKE	
G Sc	Starters	Decisions	Save
23	C. MORTON	L, C. MORTON	
62	M. CLEVINGER	W, M. CLEVINGER	A. BASS

Select Peperts Multi Options Window Holp #7 Seed Newark upsets Metro Division Champion #2 Seed Bethesda in six games

6 Games	Played									
Date	No.	Team	R	н	Е		G Sc	Starters	Decisions	Save
09/28/19	6	Newark Eagles	3	11	0	_	89	J. BERRIOS	W, J. BERRIOS	None
15:29m	6	Bethesda Bambinos	0	2	1		41	M. MINOR	L, M. MINOR	
Date	No.	Team	R	н	Е		G Sc	Starters	Decisions	Save
09/27/19	5	Bethesda Bambinos	3	6	2	-	53	S. BIEBER	L, S. BIEBER	
11:13m	5	Newark Eagles	5	5	1		74	J. VERLANDER	W, J. VERLANDER	None
Date	No.	Team	R	н	Е	_	G Sc	Starters	Decisions	Save
09/26/19	4	Bethesda Bambinos	4	12	0		58	A. CIVALE	W, J. SMITH	F. VAZQUEZ
21:06m	4	Newark Eagles	2	3	1		44	J. QUINTANA	L, H. ROBLES	
Date	No.	Team	R	н	Е	Inn	G Sc	Starters	Decisions	Save
09/25/19	3	Bethesda Bambinos	3	7	1	10	47	C. PADDACK	L, F. VAZQUEZ	
19:39m	3	Newark Eagles	4	10	2		51	M. GONZALES	W, W. HARRIS	None
Date	No.	Team	R	н	Е		G Sc	Starters	Decisions	Save
09/24/19	2	Newark Eagles	10	11	0		58	J. BERRIOS	W, J. BERRIOS	None
17:46m	2	Bethesda Bambinos	2	6	0		32	M. MINOR	L, M. MINOR	
Date	No.	Team	R	н	Е		G Sc	Starters	Decisions	Save
09/23/19	1	Newark Eagles	4	7	0		58	J. VERLANDER	L, W. HARRIS	
19:59m	1	Bethesda Bambinos	7	9	1		54	S. BIEBER	W, F. VAZQUEZ	None

Felest Pereste Multi-Octions Window Hele # #1 Seed Atlantic Champion Farmington needs 7 games to defeat #8 seed West Coast										
😂 🖬 #1 🕈	Seed	Atlantic Champion F	arm	ing	ton	nee	ds 7 g	games to de	ieat #8 seed w	est Coast
7 Games Played										
Date	No.	Team	R	н	Е		G Sc	Starters	Decisions	Save
09/29/19	7	West Coast Wrecking Crew	6	8	1		38	A. SANCHEZ	L, S. CISHEK	
33:09m	7	Farmington Rats	7	15	1		54	C. KERSHAW	W, S. OBERG	None
Date	No.	Team	R	н	Е		G Sc	Starters	Decisions	Save
09/28/19	6	West Coast Wrecking Crew	6	6	0		73	J. HAPP	W, J. HAPP	None
16:59m	6	Farmington Rats	2	5	0		60	S. GRAY	L, S. GRAY	
Dete	No.	Team	R		E.		G Sc	Starters	Decisions	Cove
Date 09/27/19	- <u>NO.</u> 5			H 12						Save
	1.23	Farmington Rats			- Z.,		42	M. FRIED	L, J. GARCIA	
33:02m	5	West Coast Wrecking Crew	9	12	0		44	L. LYNN	W, L. LYNN	S. CISHEK
Date	No.	Team	R	н	Е	Inn	G Sc	Starters	Decisions	Save
09/26/19	4	Farmington Rats	3	7	1	10	64	R. HILL	L, O. DRAKE	
31:34m	4	West Coast Wrecking Crew	4	5	0		54	T. SKAGGS	W, T. WEBB	None
Date	No.	Team	R	н	Е	Inn	G Sc	Starters	Decisions	Save
09/25/19	3	Farmington Rats	8	13	0	11	65	J. ODORIZZI	W, G. GALLEGOS	C. MARTINEZ
34:52m	3	West Coast Wrecking Crew	6	9	1	0.00	45	A. SANCHEZ	L, Y. GARCIA	
54.52m	С.	West Coust Wreeking Crew			1		45	A. OANOILE	L, I. OAROIA	
Date	No.	Team	R	H	Ε		G Sc	Starters	Decisions	Save
09/24/19	2	West Coast Wrecking Crew	4	6	2		34	Z. GALLEN	L, Z. GALLEN	
24:33m	2	Farmington Rats	10	8	0		52	C. KERSHAW	W, C. KERSHAW	None
Date	No.	Team	R	н	Е		G Sc	Starters	Decisions	Save
09/23/19	1	West Coast Wrecking Crew	2	4	0		52	L. LYNN	L, L. LYNN	
26:05m	1	Farmington Rats	5	7	õ		65	S. GRAY	W, S. GRAY	G. GALLEGOS
20.0511		Farmington Kats	5		0		05	S. GRAT	W, S. GRAT	G. GALLEGUS

Select Reports Multi Options Milidow Help

🖻 🖬 🗧 🖬

	w	L	PCT	GB	STRK	Last 10	Home	Away	1 Run	X-In
cba Today ML2019										
Metro Division										
Beacon Braves	4	2	.667		W 1	4-2	2-1	2-1	1-1	0-
Newark Eagles	4	2	.667	-	W 2	4-2	2-1	2-1	1- 0	1-
Bethesda Bambinos	2	4	.333	2.0	L 2	2-4	1-2	1-2	0- 1	0-
Central Division										
Morgantown Raiders	2	4	.333	-	L1	2-4	1-2	1-2	1-1	1-
Capitol Division										
Edinburgh Scotsmen	1	4	.200	-	L 4	1-4	1-1	0-3	0- 1	0-
Atlantic Division										
Rochester Cheetahs	4	1	.800	-	W 4	4- 1	3- 0	1-1	1- 0	0-
Farmington Rats	4	3	.571	1.0	W 1	4-3	3-1	1-2	1-2	1.
West Coast Wrecking Crew	3	4	.429	2.0	L 1	3-4	2-1	1-3	2-1	1-

U-TCBA20 - TCBA 2020) Playoff	Round	1 - Clu	ub Batti	ing								0	- (X		🚰 U-ТСВА20 - ТСВА	2020 Playo	ff Roui	nd 1 - Bi	atting L	.eaders	s										X
8 Teams Beacon Braves	.2		38 .5	LG 0	5 21	1 5		0	HR 15	38	6.3	45	19	36	11	<u>cs</u>			The 10 pl highest Ba										he 10 pl Jhest Slu		ith the Average			Î
Farmington Rats Newark Eagles Rochester Cheetahs West Coast Wrecking Crew Bethesda Bambinos Edinburgh Scotsmen Morgantown Raiders TCBA 2020 Playoff Round	.2 .2 v .2 .2 .2 .2	37 .3 25 .3 14 .2 12 .2 05 .2 89 .2	06 .4 28 .4 88 .4 74 .3 51 .4 49 .3	156 8 132 7 394 6	5 19 5 16 7 23 5 19 5 16 5 16 5 19	18 4 10 3 14 5 18 4 11 3 16 3	7 12 6 13 0 8 2 12 3 9 7 12	0 2 0 0 1	16 10 8 13 8 8 9 87	43 28 17 37 19 10 21 213	6.1 4.7 3.4 5.3 3.2 2.0 3.5 8.9	51 41 62 60 38 60	25 18 22 24 17 8 13 146	51 35 43 38 35 29 29 29 296	0 1 3 1 2 0 2 20	0 2 0 7		Name PEREZ, R. SANTANA, C. KENDRICK, H. BREGMAN, A. REALMUTO, J. GOLDSCHMIDT, P. LAUREANO, R.	TI B R N FI E B B B	B D E R S B	Lg TCBA TCBA TCBA TCBA TCBA TCBA TCBA		AVG 400 381 379 353 348 348	P/ 2: 2: 2: 3: 1: 2: 2: 2: 2: 2: 2: 2: 2: 2: 2: 2: 2: 2:	3 1 4 4 7 7	Name PEREZ, SANTAN BREGM SPRING KENDRI MARTIN MARTE,	IA, C. AN, A. ER, G. CK, H. EZ, J.		Ti B R Fi Fi N N B	B O R R E	Lg TCBA TCBA TCBA TCBA TCBA TCBA TCBA	SLC 1.25 1.13 .93 .78 .76 .76 .76	0 3 1 3 2 0	PA 23 21 34 27 24 26 27
Select Reports Multi Optio				Leaders														SEGURA, J. SPRINGER, G. IGLESIAS, J.	B FI W	B २	TCBA TCBA TCBA		348 348 333	21	7 7	GOLDS SEGUR/ HARPER	CHMIDT, A, J.	, P.	B B R	B	TCBA TCBA TCBA	.69 .69 .65	6 6	27 27 23
The 1 mo Name BREGMAN, A.	4 players st Runs S Tm FR	with the cored Lg TCBA		R	PA 34		ame EREZ, R				players v Runs Ba Tm BB	vith the ted In Lg TCBA		RBI 12		PA 23) U-TCBA20 - TCBA 2	020 Playo	f Roun	id 1 - Pit	tching l	.eader:	S										X
CANHA, M. COLDSCHMIDT, P. BETTS, M. MARTE, K. 9 players tied at 5	FR BB MR WC	TCBA TCBA TCBA TCBA		10 8 7 6 6	34 33 27 26 30	G R B S T M R IG	URRIEL, AMIREZ, REGMAI PRINGEI URNER, ARTINE IZZO, A. ILESIAS	, Y. , J. R, A. R, G. J. Z, J.			FR FR FR FR FR NE FR NE FR NE FR NE FR NE FR NE FR NE FR NE FR NE FR NE FR NE FR NE FR FR FR FR FR FR FR FR FR FR FR FR FR	TCBA TCBA TCBA TCBA TCBA TCBA TCBA		12 10 9 8 7 7 6 6 6		23 32 28 34 27 27 26 26 28	Ē	Name BERRIOS, J. 22 players tied at 1	The 23 pla best Wir Tn NE	is - Los			- L 2- 0	PCT 1.000		Name 16 playe	rs tied a	hig	ne 16 pla ghest Wi <mark>Tn</mark>	in Perce		РСТ	DE	ic
The 1	1 players most Hit	with the s				2	players	tied at		The 25 mo	players v ost Doub	vith the les	1					and a second	The 10 pla west Earne	d Run /	Average		2014						10000	Runs P	revented			
Name BREGMAN, A. GURRIEL, Y. IGLESIAS, J. 8 players tied at 8	Tm FR FR WC	Lg TCBA TCBA TCBA		Н 11 10 9	PA 34 32 28	S M L R S	ANDOVA CCUTCH UPLOW, AMIREZ, PRINGEI URNER, Players	IEN, A. , J. , H. R, G. J.	12		Tm RO NE MR FR FR NE	Lg TCBA TCBA TCBA TCBA TCBA		2B 3 3 3 3 3 3 3		PA 9 14 17 18 27 27		Name ANDERSON, B. HAMELS, C. BERRIOS, J. GONZALEZ, G. STROMAN, M.	Tn RC RC NE RC BE		Lg TCBA TCBA TCBA TCBA TCBA	1 1 1 1 1	RA .00 .23 .29 .42 .42	IP 8.1 7.1 14.0 6.1 6.1		Name BERRIOS ANDERS HAMELS GONZAL STROMA	ON, B. , C. EZ, G.		Th NE RC RC BE		Lg TCBA TCBA TCBA TCBA TCBA	ERPT 4.5 3.9 2.4 2.0 2.0	14. 8. 7. 6. 6.	1 1 1 1
	51 players most Trip WC FR 			3B 2 2	PA 7 10 27	P	ame EREZ, R REGMAI ARTINEZ	N, A.			players (t Home F Tm BB FR	Lg TCBA TCBA TCBA		HR 5		PA 23 34	F	CLEVINGER, M. ROARK, T. HAPP, J. VERLANDER, J. PINEDA, M.	ES MF We NE		TCBA TCBA TCBA TCBA TCBA	2 2 3	.45 .57 .70 .60 .60	7.1 7.0 10.0 15.0 5.0	F	HAPP, J. CLEVING ROARK, VERLAN GRAY, S	T. DER, J.		W ES MF NE FR	8 1 R 1	TCBA TCBA TCBA TCBA TCBA	1.7 1.4 1.3 1.0 .5	7 7 15	.1 .0 .0
SPRINGER, G. ROSARIO, E. ALFARO, J. 146 players tied at 0	FR FR MR	TCBA TCBA TCBA		1	27 12 22	S R M R M	ARTINE ANTANA IZZO, A. ARTE, S AMIREZ, ARTE, K 5 players	N, C. 8. , J. K.	12		NE RO BT BB WC WC	TCBA TCBA TCBA TCBA TCBA		4 3 3 3 3		26 21 26 27 28 30		🖓 U-ТСВА20 - ТСВА 2	2020 Playo	ff Rour	nd 1 - Cl	ub Field	ding										•	23
8 Teams Rochester Cheetahs	ERA 2.05	5	0	100	3 3	44	IP I .0 3:	H I 3 1	R EF 0 1() 8	38	<u>BB</u> 8	2	<u>WP</u>	0	> OBA .205		8 Teams Rochester Cheetahs Farmington Rats Edinburgh Scotsmen Morgantown Raiders		989 988 988 988	G PC 5 13 7 19 5 12 6 16	2 50 2 59 6 33 2 55	3 2 3	3 1 1 2	0 0 0 0	1 1	0 · 1 · 0 3 · 0 1 · 4	1 .0 0 100.0 0 100.0 4 73.3	.00 .14 .64 1.83	0 .77 1 .76 3 .73 3 .70	1 0 6 4 9 0 8 3	UERP .0 10.8 .0 7.9		
Newark Eagles Beacon Braves Edinburgh Scotsmen Bethesda Bambinos Farmington Rats	3.00 3.11 3.64 4.58 4.64	6 6 5 6 7	2 0 0 0 0	0 0 0	3 0 2 2 1 1 1 1 3 2	55 42 53	.0 3 .0 3 .0 4	7 2 6 1 7 2	1 19 7 17 8 27	9 9 7 8 7 10		17 13 22 18 24	0 3 3 2 1	0 2 0 0	0 0 1 0	.212 .189 .225 .237 .214		West Coast Wrecking Newark Eagles Beacon Braves Bethesda Bambinos TCBA 2020 Playoff Roo		976	7 19 6 16 6 16 6 15 24 128	2 42 5 34 9 48	4 4 5	5 4 3 4 23	0	0	0 0 2 0 2 0 1 2 0 7	0 100.0 0 100.0	.32	3 .72 7 .76 0 .71	1 1 2 2 2 1	4.7 5.3 9.5 <u>3.6</u> 6.1		
West Coast Wrecking Crew Morgantown Raiders TCBA 2020 Playoff Round 1	5.83 5.83 4.19	7 6 24	1 0 3	0	1 1 2 0 6 10			8 3	3 4 ⁴ 8 35	1 16 5 15	45	25 19 146	4 2 17	0 2 6	0 0 1	.264 .275 .230																		

^



#5 Seeded Hyde Park makes short work of top seeded #1 Farmington, winning in 5 games

5 Games I	Played				
Date	No.	Team	R	Н	Е
10/04/19	5	Farmington Rats	2	4	0
18:01m	5	Beacon Braves	3	4	2
Date	No.	Team	R	н	Е
10/03/19	4	Farmington Rats	1	4	1
12:53m	4	Beacon Braves	3	8	0
Date	No.	Team	R	н	Е
10/02/19	3	Farmington Rats	6	7	1
21:46m	3	Beacon Braves	4	6	0
Date	No.	Team	R	Н	Е
10/01/19	2	Beacon Braves	5	7	0
17:28m	2	Farmington Rats	0	4	0
Date	No.	Team	R	н	Е
09/30/19	1	Beacon Braves	6	9	1
27:14m	1	Farmington Rats	5	9	0

G Sc	Starters	Decisions	Save
55	C. KERSHAW	L, G. GALLEGOS	
56	M. STROMAN	W, H. NERIS	L. HENDRIKS
G Sc	Starters	Decisions	Save
56	R. HILL	L, R. HILL	
76	F. MONTAS	W, L. HENDRIKS	None
G Sc	Starters	Decisions	Save
47	S. GRAY	W, S. GRAY	G. GALLEGOS
35	J. PAXTON	L, J. PAXTON	
G Sc	Starters	Decisions	Save
75	G. COLE	W, G. COLE	None
36	M. FRIED	L, M. FRIED	
G Sc	Starters	Decisions	Save
63	M. STROMAN	W, T. KAHNLE	L. HENDRIKS
56	J. ODORIZZI	L, J. GARCIA	

Led by Jon Lester, #7 seeded Newark upsets #6 seeded Rochester in six games.

6 Games	Played									
Date	No.	Team	R	Н	Е	GS	Sc	Starters	Decisions	Save
10/05/19	6	Newark Eagles	4	8	0		64	J. LESTER	W, J. LESTER	None
16:27m	6	Rochester Cheetahs	0	11	1		42	B. ANDERSON	L, B. ANDERSON	
Date	No.	Team	R	н	Е	G	Sc	Starters	Decisions	Save
10/04/19	5	Rochester Cheetahs	9	17	0		52	C. HAMELS	W, C. HAMELS	None
20:16m	5	Newark Eagles	4	6	0	;	35	M. GONZALES	L, M. GONZALES	
Date	No.	Team	R	Н	Е	G	Sc	Starters	Decisions	Save
10/03/19	4	Rochester Cheetahs	4	4	1		64	C. MORTON	W, C. MORTON	J. WEBB
16:36m	4	Newark Eagles	2	4	2	4	51	J. BERRIOS	L, J. BERRIOS	
Date	No.	Team	R	н	Е	G	Sc	Starters	Decisions	Save
10/02/19	3	Rochester Cheetahs	2	4	1		50	G. GONZALEZ	L, G. GONZALEZ	
17:16m	3	Newark Eagles	3	7	0	1	BO	J. VERLANDER	W, J. VERLANDER	W. HARRIS
Date	No.	Team	R	н	Е	G	Sc	Starters	Decisions	Save
10/01/19	2	Newark Eagles	9	13	0	4	55	J. LESTER	W, J. LESTER	None
23:15m	2	Rochester Cheetahs	2	8	1	4	43	B. ANDERSON	L, B. ANDERSON	
Date	No.	Team	R	н	Е	G	Sc	Starters	Decisions	Save
09/30/19	1	Newark Eagles	2	7	2		54	M. GONZALES	W, W. HARRIS	None
23:25m	1	Rochester Cheetahs	1	3	1	1	52	C. MORTON	L, B. WORKMAN	

D-TCBA20 - TCBA 2020 Play	yoff Roi	und 2	2 - Club	Battir	ng												×
4 Teams	AVG	OBF	SLG	G	AB	<u> </u>	2B	3B	HR	R	R/G	SO	BB	LOB	SB	CS	SBP
Rochester Cheetahs	.241	.30	5.385	6	195	47	13	0	5	18	3.0	44	17	34	6	3	66.7
Newark Eagles	.227	.282	2.414	6	198	45	17	1	6	24	4.0	54	14	33	3	1	75.0
Beacon Braves	.218	.309	9.333	5	156	34	6	0	4	21	4.2	36	19	31	7	1	87.5
Farmington Rats	.172	.237	7.362	5	163	28	10	0	7	14	2.8	49	13	28	0	0	
TCBA 2020 Playoff Round 2	.216	.284	4 .376	11	712	154	46	1	22	77	7.0	183	63	126	16	5	76.2
	((D			Dir Li										ſ			
U-TCBA20 - TCBA 2020 Play	yoff Rou	und 2	2 - Club	Pitchi	ng												X
																	1
4 Teams	ERA	G	CG S	но	QS S	v	IP	н	R	ER	HR	so	BB	HB \	WP I	вк о	DBA
Newark Eagles	2.67	6	0	0			4.0	47	18	16	5	44	17	1	2		241
Beacon Braves	2.80	5	0	0		R	5.0		14	14				<u>.</u>	100 C		
Rochester Cheetahs						2 4	D.U	28	14	14		49	13	1	0	0	172
Rochester Cheetans	3.40	6						28 45			7 6	49 54	13 14	1	0		172 227
	3.40 4.19	6 5	0	0	1	1 5	3.0	45	24	20	6	54	14	1	0 0 1	0	227
Farmington Rats	4.19	5			1 2	1 5 1 4	3.0 3.0	45 34	24 21		6 4					0 0	227 218
			0	0	1 2	1 5 1 4	3.0 3.0	45	24	20 20	6	54 36	14 19	1	0	0 0	227
Farmington Rats	4.19 3.23	5 11	0 0 0	0 0 0	1 2 8	1 5 1 4	3.0 3.0	45 34	24 21	20 20	6 4	54 36	14 19	1	0	0 0	227 218
Farmington Rats TCBA 2020 Playoff Round 2	4.19 3.23	5 11	0 0 0	0 0 0	1 2 8	1 5 1 4	3.0 3.0	45 34	24 21	20 20	6 4	54 36	14 19	1	0 1 3	0	227 218 216
Farmington Rats TCBA 2020 Playoff Round 2	4.19 3.23 yoff Rou	5 11 und 2	0 0 0 2 - Club	0 0 Fieldi	1 2 8 ng	1 5 <u>1 4</u> 5 19	3.0 3.0 5.0	45 <u>34</u> 154	24 21 77	20 20 70	6 4 22	54 36 183	14 19 63	1 2 5	0 1 3	0 0 0	227 218 216
Farmington Rats TCBA 2020 Playoff Round 2	4.19 3.23 yoff Rou	5 11 und 2 G	0 0 2 - Club PO	0 0 Fieldi	1 2 8 ng <u>E</u> DF	1 5: 1 4: 5 19: P TP	3.0 3.0 5.0	45 34 154	24 21 77	20 20 70	6 4 22 OSBI	54 36 183	14 19 63	1 2 5 DER	0 1 3 UER	0 0 0	227 218 216
Farmington Rats TCBA 2020 Playoff Round 2	4.19 3.23 yoff Rou FLD .989	5 11 und 2 <u>G</u> -	0 0 2 - Club PO 129	0 0 Fieldi	1 2 8 ng <u>E DF</u> 2	$\frac{1}{5} \frac{5}{19} \frac{1}{19} $	3.0 3.0 5.0 PB 0	45 34 154	24 21 77 58 (7	20 20 70 0 0 0 0 1	6 4 22	54 36 183 P OS 5 1.4	14 19 63 88A 465	1 2 5 DER .738	0 1 3 UER 1	0 0 0 UER 4.	227 218 216 X
Farmington Rats TCBA 2020 Playoff Round 2	4.19 3.23 yoff Rou	5 11 und 2 G	0 0 2 - Club PO	0 0 Fieldi	1 2 8 ng E DF 2 3 3	1 5: 1 4: 5 19: P TP	3.0 3.0 5.0	45 34 154	24 21 77	20 20 70	6 4 22 OSBI	54 36 183 - OS 5 1.	14 19 63	1 2 5 DER	0 1 3 UER	0 0 0 UER 4.	227 218 216 X

2 16 0

<mark>0</mark> 1 3 16 1 5

75.0

76.2

.509

.738

.698

.724

<mark>4</mark> 7 16.7

9.1

 159
 52
 5

 585
 194
 14

.977

.982 11

6

Rochester Cheetahs

TCBA 2020 Playoff Round 2

	The 10 player best Wins -			
Name	Tm	Lg	W - L	PCT
LESTER, J.	NE	TCBA	2-0	1.000
COLE, G.	BB	TCBA	1-0	1.000
GRAY, S.	FR	TCBA	1-0	1.000
HAMELS, C.	RO	TCBA	1-0	1.000
HARRIS, W.	NE	TCBA	1-0	1.000
HENDRIKS, L.	BB	TCBA	1-0	1.000
KAHNLE, T.	BB	TCBA	1-0	1.000
MORTON, C.	RO	TCBA	1-0	1.000
NERIS, H.	BB	TCBA	1-0	1.000
VERLANDER, J.	NE	TCBA	1-0	1.000

lo	The 10 player west Earned R			
Name	Tm	Lg	ERA	IP
COLE, G.	BB	TCBA	.00	7.2
LESTER, J.	NE	TCBA	.63	14.1
VERLANDER, J.	NE	TCBA	1.13	8.0
MONTAS, F.	BB	TCBA	1.17	7.2
WORKMAN, B.	RO	TCBA	1.50	6.0
STROMAN, M.	BB	TCBA	2.38	11.1
MORTON, C.	RO	TCBA	3.00	9.0
ODORIZZI, J.	FR	TCBA	3.00	6.0
HILL, R.	FR	TCBA	3.86	7.0
GRAY, S.	FR	TCBA	4.76	5.2

	he 11 player: nost Innings			
Name	Tm	Lg	IP	G
LESTER, J.	NE	TCBA	14.1	2
STROMAN, M.	BB	TCBA	11.1	2
ANDERSON, B.	RO	TCBA	9.1	2
GONZALES, M.	NE	TCBA	9.0	2
MORTON, C.	RO	TCBA	9.0	2
VERLANDER, J.	NE	TCBA	8.0	1
COLE, G.	BB	TCBA	7.2	1
MONTAS, F.	BB	TCBA	7.2	1
HILL, R.	FR	TCBA	7.0	1
2 players tied at 6.0				

INDIVIDUAL LEADERS

	The 10 player highest Win P			
Name	Tm	Lg	PCT	DEC
LESTER, J.	NE	TCBA	1.000	1
COLE, G.	BB	TCBA	1.000	
GRAY, S.	FR	TCBA	1.000	
HAMELS, C.	RO	TCBA	1.000	19
HARRIS, W.	NE	TCBA	1.000	
HENDRIKS, L.	BB	TCBA	1.000	10 A
KAHNLE, T.	BB	TCBA	1.000	
MORTON, C.	RO	TCBA	1.000	
NERIS, H.	BB	TCBA	1.000	8
VERLANDER, J.	NE	TCBA	1.000	13

mo	The 10 player st Earned Rur		1	
Name	Tm	Lg	ERPT	IP
LESTER, J.	NE	TCBA	4.1	14.1
COLE, G.	BB	TCBA	2.8	7.2
VERLANDER, J.	NE	TCBA	1.9	8.0
MONTAS, F.	BB	TCBA	1.8	7.2
WORKMAN, B.	RO	TCBA	1.2	6.0
STROMAN, M.	BB	TCBA	1.1	11.1

U-TCBA20 - TCBA 2020 Playoff Round 2 - Batting Leaders

	The 10 players with the highest Batting Average											
Name	Tm	Lg	AVG	PA								
MARTE, S.	BB	TCBA	.476	23								
MARTINEZ, J.	NE	TCBA	.333	21								
SOLANO, D.	RO	TCBA	.318	22								
POLLOCK, A.	RO	TCBA	.316	21								
BRUCE, J.	NE	TCBA	.313	19								
HARPER, B.	RO	TCBA	.300	24								
GURRIEL, Y.	FR	TCBA	.300	21								
SANTANA, C.	RO	TCBA	.294	21								
SOGARD, E.	BB	TCBA	.278	21								
SEGURA, J.	BB	TCBA	.267	17								

	The 10 players highest On Base				
Name	Tm	Lg	OBP	PA	Name
MARTE, S.	BB	TCBA	.522	23	MARTE, S.
SANTANA, C.	RO	TCBA	.429	21	MARTINEZ, J.
BRUCE, J.	NE	TCBA	.421	19	BRUCE, J.
HARPER, B.	RO	TCBA	.417	24	SANTANA, C.
ARRAEZ, L.	FR	TCBA	.412	17	GURRIEL, Y.
PEREZ, R.	BB	TCBA	.412	17	BROSSEAU, M
POLLOCK, A.	RO	TCBA	.381	21	BREGMAN, A.
SOGARD, E.	BB	TCBA	.381	21	POLLOCK, A.
SEGURA, J.	BB	TCBA	.353	17	HARPER, B.
BRANTLEY, M.	BB	тсва	.350	20	SOLANO, D.

O+ICBA20 - ICBA 20	he 20 player		ing Leaders			The 12 player			9 2
	most Runs					most Runs I			
Name	Tm	Lg	R	PA	Name	Tm	Lg	RBI	PA
MARTE, S.	BB	TCBA	7	23	MARTINEZ, J.	NE	TCBA	5	21
TURNER, J.	NE	TCBA	5	25	MARTE, S.	BB	TCBA	5	23
MARTINEZ, J.	NE	TCBA	4	21	THAMES, E.	NE	TCBA	4	8
KENDRICK, H.	NE	TCBA	3	16	BRUCE, J.	NE	TCBA	4	19
BRANTLEY, M.	BB	TCBA	3	20	8 players tied at 3				
BREGMAN, A.	FR	TCBA	3	21					
SOGARD, E.	BB	TCBA	3	21					
ALTUVE, J.	RO	TCBA	3	24					
HARPER, B.	RO	TCBA	3	24					
11 players tied at 2									
Т	he 13 player	s with the				The 12 player	s with the		
	most I	lits				most Do	ubles		
Name	Tm	Lg	н	PA	Name	Tm	Lg	2B	PA
MARTE, S.	BB	TCBA	10	23	ROSARIO, E.	FR	TCBA	4	20
MARTINEZ, J.	NE	TCBA	7	21	DOZIER, B.	NE	TCBA	3	10
SOLANO, D.	RO	TCBA	7	22	GURRIEL, Y.	FR	TCBA	3	21
GURRIEL, Y.	FR	TCBA	6	21	SOLANO, D.	RO	TCBA	3	22
POLLOCK, A.	RO	TCBA	6	21	8 players tied at 2				
ARPER, B.	RO	TCBA	6	24					
7 players tied at 5									
Ť	he 76 player	s with the				The 18 player	s with the		
	most Tri	ples		_		most Hom	e Runs		
Name	Tm	Lg	3B	PA	Name	Tm	Lg	HR	PA
THAMES, E.	NE	TCBA	1	8	BREGMAN, A.	FR	TCBA	3	21
75 players tied at 0					MARTINEZ, J.	NE	TCBA	2	21
					MARTE, S.	BB	TCBA	2	23
					15 players tied at 1				

-47 AM ILTCRA20 TCRA 2020 Playoff Pour				
	The 10 player			
h	nighest Sluggir	ng Average		
Name	Tm	Lg	SLG	PA
MARTE, S.	BB	TCBA	.857	23
MARTINEZ, J.	NE	TCBA	.714	21
BREGMAN, A.	FR	TCBA	.684	21
BRUCE, J.	NE	TCBA	.625	19
GURRIEL, Y.	FR	TCBA	.600	21
SANTANA, C.	RO	TCBA	.529	21
POLLOCK, A.	RO	TCBA	.526	21
SOLANO, D.	RO	TCBA	.455	22
ROSARIO, E.	FR	TCBA	.450	20
TURNER, J.	NE	TCBA	.409	25
	The 10 player			_
	most Runs			
News	Tm	1.	RC	
Name	BB	<u>Lg</u> TCBA	10.7	23
MARTE, S. MARTINEZ, J.	NE		5.0	Constant of the
BRUCE, J.	NE	TCBA TCBA	4.5	21
	RO	TCBA	4.5	19
SANTANA, C. GURRIEL, Y.	FR	тсва	4.3	21 21
BROSSEAU, M.	BB	TCBA	4.1	21
BREGMAN, A.	FR	тсва	4.0	21
POLLOCK, A.	RO	TCBA	3.9	21
HARPER, B.	RO	TCBA	3.7	21
SOLANO, D.	RO	TCBA	3.4	24
SOLANO, D.	RU	ICBA	3.2	22



Team		1 2	3		4	5	e	5 7	8	9		R	н		E		LO	B D	P					^
Newark Eagles		0 1	0		0	0	1		1	0		6	7		0				0					
Beacon Braves		2 0	2		0	0	C		0	0		4	8		1				0					
		80 I.V.S.S.		2	52.5	121			1 10.2	1.000	<u> </u>					r		-	See a					_
						N	lewa	ark Ea	gles (Gam	e 1)													
NAME	FT	/	AB	R	HR	RBI	2B	3B H	R TE	5 SO	BB	IBB	HBP :	SH	SF	SB	CS (GDP	AVG	PO	A	EI	DPF	РВ
J. TURNER, 3b			5	1	1	1	0	0	1 4	+ 1	0	0	0	0	0	0	0	0	.200	0	4	0	0	
H. KENDRICK, 2b			4	1	0	0	0		0 (0	0	0	0	0	0	0	0	.000	2	2	0	0	
B. DOZIER, ph-2b			1	0	0	0	0	- C - C - C - C - C - C - C - C - C - C	0 (0	0	0	0	0	0	0	0	.000	0	0	0	0	
J. MARTINEZ, If			3	0	1	1	1	- 10 A	0		1	0	0	0	0	0	0	0	.333	0	0	0	0	
W. HARRIS, p			0	0	0	0	0		0 0		0	0	0	0	0	0	0	0	-	0	0	0	0	
E. ENCARNACION, 1b			4	0	0	0	0	1 50 5	0 (100	0	0	0	0	0	0	0	0	.000	6	0	0	0	
E. THAMES, rf A. DICKERSON, cf			3 4	1	1 2	0	0		1 !		0	0	0	0	0	0	0	0	.500	4	0	0	0	
A. SIMMONS, ss			4	0	1	1	0				0	0	0	0	0	1	0	0	.250	1	0	0	0	
A. AVILA, c			3	1	ō	0	0		0 0		1	0	0	0	0	0	0	0	.000	12	1	0		0
J. VERLANDER, p			1	ō	0	0	0		0 0		ō	0	0	0	0	õ	0	ō	.000		1		Ŭ	Ŭ
A. McCUTCHEN, ph			1	0	0	0	0		0 0		0	0	0	0	0	0	0	0	.000	0	0	0	0	
H. WOOD, p			0	0	0	0	0	0	0 0	0 0	0	0	0	0	0	0	0	0						
J. BRUCE, ph-lf			2	1	1	2	0	0	1 4	0	0	0	0	0	0	0	0	0	.500	2	0	0	0	
Totals		5	35	6	7	6	1	0	3 17	' 9	2	0	1	0	0	1	0	0						
NAME	FT	G SC	IP	н	R	ER	2B	3B H	R BI	SO	BB	IBB	HB	SH	SF	WP	BK	IR	ERA					
J. VERLANDER		39 4		5	4	4	1		1 20			0	0	1	0	0	0	0	9.00	0	1	0	0	
H. WOOD, W, 1-0		2	.0	2	0	0	0	0	0 8	3 3	0	0	0	0	0	0	0	0	.00	0	0	0	0	
W. HARRIS, SOP S, 1		3	.0	1	0	0	1	0	0 1:	. 2	1	0	0	0	0	0	0	0	.00	0	0	0	0	_
Totals		9	.0	8	4	4	2	0	1 39) 11	4	0	0	1	0	0	0	0		27	8	0	0	0
Rewark Eagles at Beacon Braves						B	leac	on Bra	ves (Gam	e 1)											-		^
NAME	FT	,	٨B	R	HR		ale and	on Bra 3B H		Gam SO	1	IBB	HBP :	SH	SF	SB	CS (GDP	AVG	PO	A		DP F	^
	FT	/	AB 5	R 0	HR 1		ale and	ЗВ Н		s SO	1	IBB 0	HBP : 0	SH 0	SF 0	SB 0	CS (GDP 0	AVG .200	PO 4	A 0			^
NAME S. MARTE, cf E. SOGARD, 2b	FT	/	5 5	0 1	1 1	RBI 0 0	2B 1 0	3B H 0 0	R TE 0 2	8 SO 2 2 1	BB 0 0	0	0	0 0	0	0	0	0 0	.200 .200	4	0	E 0 0	DP F 0 0	^
NAME S. MARTE, cf E. SOGARD, 2b N. ARENADO, 3b	FT	/	5 5 4	0 1 2	1 1 1	0 0 2	2B 1 0 0	3B H 0 0 0	R TE 0 2 1 4	SO 2 2 1 1	BB 0 0 1	0 0 0	0 0 0	0 0 0	0 0 0	0 0 0	0 0 0	0 0 0	.200 .200 .250	4 0 0	0 0 2	E 0 0	DP F 0 0 0	^
NAME S. MARTE, cf E. SOGARD, 2b N. ARENADO, 3b M. BRANTLEY, If	FT	/	5 5 4 3	0 1 2 1	1 1 1 2	0 0 2 1	2B 1 0 0 1	3B H 0 0 0 0	R TE 0 2 1 4 0 3	SO 2 2 1 1 1 1 1	BB 0 0 1 1	0 0 0	0 0 0	0 0 0	0 0 0 0	0 0 0	0 0 0	0 0 0	.200 .200 .250 .667	4 0 0 3	0 0 2 0	E 0 0 0	DP F 0 0 0 0	^
NAME S. MARTE, cf E. SOGARD, 2b N. ARENADO, 3b M. BRANTLEY, If P. GOLDSCHMIDT, 1b	FT	/	5 5 4 3 4	0 1 2 1 0	1 1 1 2 3	0 0 2 1	2B 1 0 1 1 0	3B H 0 0 0 0 0	R TE 0 2 1 4 0 2 0 2	SO 2 1 1 1 1 1 0	BB 0 1 1 0	0 0 0 0	0 0 0 0	0 0 0 0	0 0 0 0	0 0 0 0	0 0 0 0	0 0 0 0	.200 .200 .250 .667 .750	4 0 3 6	0 0 2 0 0	E 1 0 0 0 0 1	DP F 0 0 0 0 0	^
NAME S. MARTE, cf E. SOGARD, 2b N. ARENADO, 3b M. BRANTLEY, If P. GOLDSCHMIDT, 1b R. LAUREANO, rf	FT	/	5 5 4 3 4 4	0 1 2 1 0 0	1 1 2 3 0	8BI 0 2 1 1 0	2B 1 0 1 0 0	3B H 0 0 0 0 0 0	R TE	SO 2 1 1 1 1 3 1 3 0 2	BB 0 1 1 0 0	0 0 0 0 0	0 0 0 0 0	0 0 0 0 0	0 0 0 0 0	0 0 0 0 0	0 0 0 0 0	0 0 0 0 0	.200 .200 .250 .667 .750 .000	4 0 3 6 2	0 0 2 0 0 0	E 0 0 0 0 1 0	DP F 0 0 0 0 0 0	^
NAME S. MARTE, cf E. SOGARD, 2b N. ARENADO, 3b M. BRANTLEY, If P. GOLDSCHMIDT, 1b R. LAUREANO, rf J. SEGURA, ss	FT	/	5 5 4 3 4	0 1 2 1 0	1 1 1 2 3	0 0 2 1	2B 1 0 1 0 0 0 0	3B H 0 0 0 0 0 0 0 0	R TE 0 2 1 4 0 2 0 2	SO 2 2 1 3 1 3 1 3 0 2 0 1	BB 0 1 1 0	0 0 0 0	0 0 0 0	0 0 0 0	0 0 0 0	0 0 0 0	0 0 0 0	0 0 0 0	.200 .200 .250 .667 .750	4 0 3 6	0 0 2 0 0	E 1 0 0 0 0 1	DP F 0 0 0 0 0	^
NAME S. MARTE, cf E. SOGARD, 2b N. ARENADO, 3b M. BRANTLEY, If P. GOLDSCHMIDT, 1b R. LAUREANO, rf J. SEGURA, ss R. PRESSLY, p	FT	/	5 5 4 3 4 4 3	0 1 2 1 0 0 0	1 1 2 3 0 0	CBI 0 2 1 1 0 0	2B 1 0 1 0 0	3B H 0 0 0 0 0 0 0 0 0	R TE	S SO 2 2 1 1 1 1 3 1 3 0 2 0 2 1 0 0	BB 0 1 1 0 0 0	0 0 0 0 0 0	0 0 0 0 0 0	0 0 0 0 0 0	0 0 0 0 0 0	0 0 0 0 0 0	0 0 0 0 0 0	0 0 0 0 0 0	.200 .200 .250 .667 .750 .000	4 0 3 6 2	0 0 2 0 0 0	E 0 0 0 0 1 0	DP F 0 0 0 0 0 0	^
NAME S. MARTE, cf E. SOGARD, 2b N. ARENADO, 3b M. BRANTLEY, If P. GOLDSCHMIDT, 1b R. LAUREANO, rf J. SEGURA, ss	FT	/	5 5 4 3 4 4 3 0	0 1 2 1 0 0 0 0	1 1 2 3 0 0 0	BI 0 2 1 1 0 0 0	2B 1 0 1 0 0 0 0 0	3B H 0 0 0 0 0 0 0 0 0 0 0	R TE 0 2 0 2 0 2 0 2 0 2 0 2 0 2 0 2 0 2 0 2 0 2 0 2 0 2 0 2 0 2 0 2 0 2 0 2	3 SO 2 2 1 4 1 3 1 3 0 0 2 0 1 0 0 0 0 0 0	BB 0 1 1 0 0 0 0		0 0 0 0 0 0 0	0 0 0 0 0 0 0 0	0 0 0 0 0 0 0	0 0 0 0 0 0 0	0 0 0 0 0 0 0	0 0 0 0 0 0 0	.200 .200 .250 .667 .750 .000 .000	4 0 3 6 2	0 0 2 0 0 0	E 0 0 0 0 1 0	DP F 0 0 0 0 0 0	^
NAME S. MARTE, cf E. SOGARD, 2b N. ARENADO, 3b M. BRANTLEY, If P. GOLDSCHMIDT, 1b R. LAUREANO, rf J. SEGURA, ss R. PRESSLY, p H. NERIS, p L. JACKSON, p T. KAHNLE, p	FT	/	5 5 4 3 4 4 3 0 0 0 0	0 1 2 1 0 0 0 0 0 0 0 0	1 1 2 3 0 0 0 0 0 0 0	BI 0 2 1 1 0 0 0 0 0	2B 1 0 1 0 0 0 0 0 0 0 0 0	3B H 0 0 0 0 0 0 0 0 0 0 0 0 0	R TE 0 2 0 2 0 3	SO 2 2 1 1 3 1 3 0 2 0 2 0 1 0 0 0 0 0 0 0 0 0 0 0 0 0 0	BB 0 1 1 0 0 0 0 0 0 0 0 0		0 0 0 0 0 0 0 0 0 0 0 0	0 0 0 0 0 0 0 0 0 0 0	0 0 0 0 0 0 0 0 0 0 0			0 0 0 0 0 0 0 0 0 0 0 0	.200 .200 .250 .667 .750 .000 .000	4 0 3 6 2 1	0 0 2 0 0 0 2	E 0 0 0 1 0 0	DP F 0 0 0 0 0 0	^
NAME S. MARTE, cf E. SOGARD, 2b N. ARENADO, 3b M. BRANTLEY, If P. GOLDSCHMIDT, 1b R. LAUREANO, rf J. SEGURA, ss R. PRESSLY, p H. NERIS, p L. JACKSON, p T. KAHNLE, p J. HEYWARD, ph			5 5 4 3 4 4 3 0 0 0 0 0 0	0 1 2 1 0 0 0 0 0 0 0 0 0 0	1 1 2 3 0 0 0 0 0 0 0 0 0 0	BI 0 2 1 1 0 0 0 0 0 0 0	2B 1 0 1 0 0 0 0 0 0 0 0 0 0 0	3B H 0 0 0 0 0 0 0 0 0 0 0 0 0 0 0 0	R TE 00 2 01 4 00 2	SO 2 2 1 1 1 3 1 3 0 2 0 2 0 1 0 0 0 0 0 0 0 0 0 0 0 0 0 0 0 0	BB 0 1 1 0 0 0 0 0 0 0 0 1		0 0 0 0 0 0 0 0 0 0 0 0 0 0					0 0 0 0 0 0 0 0 0 0 0 0 0	.200 .200 .250 .667 .750 .000 .000	4 0 3 6 2	0 0 2 0 0 0	E 0 0 0 0 1 0	DP F 0 0 0 0 0 0	^
NAME S. MARTE, cf E. SOGARD, 2b N. ARENADO, 3b M. BRANTLEY, If P. GOLDSCHMIDT, 1b R. LAUREANO, rf J. SEGURA, ss R. PRESSLY, p H. NERIS, p L. JACKSON, p T. KAHNLE, p J. HEYWARD, ph K. GILES, p			5 5 4 3 4 4 3 0 0 0 0 0 0 0	0 1 2 1 0 0 0 0 0 0 0 0 0 0 0 0	1 1 2 3 0 0 0 0 0 0 0 0 0 0 0 0	BI 0 2 1 1 0 0 0 0 0 0 0 0 0 0	2B 1 0 1 0 0 0 0 0 0 0 0 0 0 0 0 0 0 0 0	3B H 0 0 0 0 0 0 0 0 0 0 0 0 0 0 0 0 0 0 0	R TE 00 2 11 4 00 2	SO 2 1 1 1 1 3 0 2 1 3 0 2 0 1 0 0 0 0 0 0 0 0 0 0 0 0 0 0 0 0	BB 0 1 1 0 0 0 0 0 0 0 0 0 0 1 0								.200 .200 .250 .667 .750 .000 .000	4 0 3 6 2 1	0 2 0 0 2 2	E 0 0 0 1 0 0	DP F 0 0 0 0 0 0	<u>28</u>
NAME S. MARTE, cf E. SOGARD, 2b N. ARENADO, 3b M. BRANTLEY, If P. GOLDSCHMIDT, 1b R. LAUREANO, rf J. SEGURA, ss R. PRESSLY, p H. NERIS, p L. JACKSON, p T. KAHNLE, p J. HEYWARD, ph K. GILES, p R. PEREZ, c		/	5 5 4 3 4 4 3 0 0 0 0 0 0 3	0 1 2 1 0 0 0 0 0 0 0 0 0 0 0 0 0 0	1 1 2 3 0 0 0 0 0 0 0 0 0 0 0 0 0	BI 0 2 1 1 0 0 0 0 0 0 0 0 0 0 0	2B 1 0 1 0 0 0 0 0 0 0 0 0 0 0 0 0 0 0 0	3B H 0 0 0 0 0 0 0 0 0 0 0 0 0 0 0 0 0 0 0	R TE 00 2 01 2 00 2	SO 2 2 1 1 1 3 1 3 0 2 0 1 0 0 2 0 0 0 0 0 0 0 0 0 0 0 0 0	BB 0 1 1 0 0 0 0 0 0 0 0 0 0 1 0 1			0 0 0 0 0 0 0 0 0 0 0 0 0 0 0 0 0 0					.200 .200 .250 .667 .750 .000 .000	4 0 3 6 2 1	0 0 2 0 0 0 2	E 0 0 0 1 0 0	DP F 0 0 0 0 0 0	^
NAME S. MARTE, cf E. SOGARD, 2b N. ARENADO, 3b M. BRANTLEY, If P. GOLDSCHMIDT, 1b R. LAUREANO, rf J. SEGURA, ss R. PRESSLY, p H. NERIS, p L. JACKSON, p T. KAHNLE, p J. HEYWARD, ph K. GILES, p R. PEREZ, c G. COLE, p		/	5 5 4 3 4 4 3 0 0 0 0 0 0 3 1	0 1 2 1 0 0 0 0 0 0 0 0 0 0 0 0 0 0 0 0	1 1 2 3 0 0 0 0 0 0 0 0 0 0 0 0 0 0 0 0 0 0	BI 0 2 1 1 0	2B 1 0 1 0 0 0 0 0 0 0 0 0 0 0 0 0 0 0 0	3B H 0 0 0 0 0 0 0 0 0 0 0 0 0 0 0 0 0 0 0	R TE 00 3 01 4 00 3	SO 2 2 1 1 3 1 3 0 2 1 3 1 3 0 <t< td=""><td>BB 0 1 1 0 0 0 0 0 0 0 0 0 1 0 1 0</td><td></td><td></td><td>0 0 0 0 0 0 0 0 0 0 0 0 0 0 0 0 1</td><td></td><td></td><td></td><td></td><td>.200 .200 .250 .667 .750 .000 .000 .000</td><td>4 0 3 6 2 1 1 0 10</td><td>0 2 0 0 2 2 0 0</td><td>E 0 0 0 0 1 0 0 0 0</td><td>DP F 0 0 0 0 0 0 0</td><td><u>28</u></td></t<>	BB 0 1 1 0 0 0 0 0 0 0 0 0 1 0 1 0			0 0 0 0 0 0 0 0 0 0 0 0 0 0 0 0 1					.200 .200 .250 .667 .750 .000 .000 .000	4 0 3 6 2 1 1 0 10	0 2 0 0 2 2 0 0	E 0 0 0 0 1 0 0 0 0	DP F 0 0 0 0 0 0 0	<u>28</u>
NAME S. MARTE, cf E. SOGARD, 2b N. ARENADO, 3b M. BRANTLEY, If P. GOLDSCHMIDT, 1b R. LAUREANO, rf J. SEGURA, ss R. PRESSLY, p H. NERIS, p L. JACKSON, p T. KAHNLE, p J. HEYWARD, ph K. GILES, p R. PEREZ, c			5 5 4 3 4 4 3 0 0 0 0 0 0 3	0 1 2 1 0 0 0 0 0 0 0 0 0 0 0 0 0 0	1 1 2 3 0 0 0 0 0 0 0 0 0 0 0 0 0	BI 0 2 1 1 0 0 0 0 0 0 0 0 0 0 0	2B 1 0 1 0 0 0 0 0 0 0 0 0 0 0 0 0 0 0	3B H 0 0 0 0 0 0 0 0 0 0 0 0 0 0 0 0 0 0 0	R TE 00 2 01 2 00 2	SO 2 2 1 1 3 0 2 1 4 1 3 0 0 2 1 1 0 0 0 0 0 0 0 0 0 0 0 0 0 0 0 0 0 0 0 0	BB 0 1 1 0 0 0 0 0 0 0 0 0 0 1 0 1			0 0 0 0 0 0 0 0 0 0 0 0 0 0 0 0 0 0					.200 .200 .250 .667 .750 .000 .000	4 0 3 6 2 1	0 2 0 0 2 2	E 0 0 0 1 0 0	DP F 0 0 0 0 0 0	<u>28</u>
NAME S. MARTE, cf E. SOGARD, 2b N. ARENADO, 3b M. BRANTLEY, If P. GOLDSCHMIDT, 1b R. LAUREANO, rf J. SEGURA, ss R. PRESSLY, p H. NERIS, p L. JACKSON, p T. KAHNLE, p J. HEYWARD, ph K. GILES, p R. PEREZ, c G. COLE, p A. HECHAVARRIA, ss			5 5 4 3 4 4 3 0 0 0 0 0 0 0 0 3 1 2 34	0 1 2 1 0 0 0 0 0 0 0 0 0 0 0 0 0 0 0 4	1 1 2 3 0 0 0 0 0 0 0 0 0 0 0 0 0 0 0 8	BI 0 2 1 1 0 0 0 0 0 0 0 0 0 0 0 0 0 0 0 4	2B 1 0 1 0 0 0 0 0 0 0 0 0 0 0 0 0 0 0 0	3B H 0 0 0 0 0 0 0 0 0 0 0 0 0 0 0 0 0 0 0	R TE 0 2 0 2 0 2 0 2 0 2 0 2 0 2 0 2 0 2 0 2 0 0 0 0 0 0 0 0 0 0 0 0 0 0	SO 2 2 1 1 3 1 3 0 0 2 1 1 3 0 0 2 1 1 0 0 0 0 0 0 0 0 0 0 0 0 1 1	BB 0 1 1 0 0 0 0 0 0 0 0 0 0 1 0 0 1 0 0 4			0 0 0 0 0 0 0 0 0 0 0 0 0 0 0 0 1 0 1				0 0 0 0 0 0 0 0 0 0 0 0 0 0 0 0 0 0	.200 .200 .250 .667 .750 .000 .000 .000	4 0 3 6 2 1 1 0 10	0 2 0 0 2 2 0 0	E 0 0 0 0 1 0 0 0 0	DP F 0 0 0 0 0 0 0	<u>28</u>
NAME S. MARTE, cf E. SOGARD, 2b N. ARENADO, 3b M. BRANTLEY, If P. GOLDSCHMIDT, 1b R. LAUREANO, rf J. SEGURA, ss R. PRESSLY, p H. NERIS, p L. JACKSON, p T. KAHNLE, p J. HEYWARD, ph K. GILES, p R. PEREZ, c G. COLE, p A. HECHAVARRIA, ss Totals	I		5 5 4 3 4 4 3 0 0 0 0 0 0 0 0 3 1 2 34 IP	0 1 2 1 0 0 0 0 0 0 0 0 0 0 0 0 0 0 0 0	1 1 2 3 0 0 0 0 0 0 0 0 0 0 0 0 0 0 0 8	RBI 0 2 1 1 0 0 0 0 0 0 0 0 0 0 0 0 0 0 4	2B 1 0 1 0 0 0 0 0 0 0 0 0 0 0 0 0 0 0 0	3B H 0 0 0 0 0 0 0 0 0 0 0 0 0 0 0 0 0 0 0	R TE 0 2 0 2 0 2 0 2 0 2 0 2 0 2 0 2 0 2 0 2 0 0 0 0 0 0 0 0 0 0 0 0 0 0	SO 2 2 1 1 3 1 3 0 0 2 0 1 0 0 0 0 0 0 0 0 0 0 0 0 0 0 0 0 0 0 0 1 0 0 0 1 0 0	BB 0 1 1 0 0 0 0 0 0 0 0 0 0 0 1 1 0 0 0 4 8 B			0 0 0 0 0 0 0 0 0 0 0 0 0 0 0 0 1 0 1			0 0 0 0 0 0 0 0 0 0 0 0 0 0 0 0 0 0 0		.200 .200 .250 .667 .750 .000 .000 .000	4 0 3 6 2 1 1 0 10	0 2 0 0 2 2 0 0	E 0 0 0 0 1 0 0 0 0	DP F 0 0 0 0 0 0 0	<u>28</u>
NAME S. MARTE, cf E. SOGARD, 2b N. ARENADO, 3b M. BRANTLEY, If P. GOLDSCHMIDT, 1b R. LAUREANO, rf J. SEGURA, ss R. PRESSLY, p H. NERIS, p L. JACKSON, p T. KAHNLE, p J. HEYWARD, ph K. GILES, p R. PEREZ, c G. COLE, p A. HECHAVARRIA, ss Totals NAME G. COLE R. PRESSLY, SOP H, 1	I	<u>G SC</u> 61 5	5 5 4 3 4 4 3 0 0 0 0 0 0 0 0 3 1 2 34 IP	0 1 2 1 0 0 0 0 0 0 0 0 0 0 0 0 0 0 0 0	1 1 2 3 0 0 0 0 0 0 0 0 0 0 0 0 0 0 0 0 0 0	BI 0 2 1 0 1 1	2B 1 0 1 0 0 0 0 0 0 0 0 0 0 0 0 0 0 0 0	3B H 0 0 0 0 0 0 0 0 0 0 0 0 0 0 0 0 0 0 0	R TE 00 - 11 - 00 -	SO SO 2 2 2 1 1 1 3 0 2 1 1 1 3 0 2 1 1 1 3 0 2 0 0 0 0 0 0 0 0 0 0 0 0 0 0 0 0 0 0 0 0 0 0 0 0 0 0 0 0 0 0 0 0 0 0 0 0 0 5 5	BB 0 0 1 1 0 0 0 0 0 0 0 0 0 0 0 0 0 0 0	0 0 0 0 0 0 0 0 0 0 0 0 0 0 0 0 0 0 0	0 0 0 0 0 0 0 0 0 0 0 0 0 0 0 0 0 0 0	0 0 0 0 0 0 0 0 0 0 0 0 0 0 0 0 0 0 1 0 0 5 H	0 0 0 0 0 0 0 0 0 0 0 0 0 0 0 0 0 0 0	0 0 0 0 0 0 0 0 0 0 0 0 0 0 0 0 0 0 0	0 0 0 0 0 0 0 0 0 0 0 0 0 0 0 0 0 0 0	0 0 0 0 0 0 0 0 0 0 0 0 0 0 0 0 0 0 0	.200 .200 .250 .667 .750 .000 .000 .000 .000 .000 .000	4 0 3 6 2 1 0 10	0 2 0 0 0 2 2 0 0 0 0	E 0 0 0 0 1 0 0 0 0		<u>28</u>
NAME S. MARTE, cf E. SOGARD, 2b N. ARENADO, 3b M. BRANTLEY, If P. GOLDSCHMIDT, 1b R. LAUREANO, rf J. SEGURA, ss R. PRESSLY, p H. NERIS, p L. JACKSON, p T. KAHNLE, p J. HEYWARD, ph K. GILES, p R. PEREZ, c G. COLE, p A. HECHAVARRIA, ss Totals NAME G. COLE R. PRESSLY, SOP H, 1 H. NERIS, SOP BS, 1; L, 0-1	I	<u>G SC</u> 61 5 1	5 5 4 3 4 4 3 0 0 0 0 0 0 0 0 3 1 2 3 4 IP .0 .1 .0	0 1 2 1 0 0 0 0 0 0 0 0 0 0 0 0 0 0 0 0	1 1 2 3 0 0 0 0 0 0 0 0 0 0 0 0 0 0 0 0 0 0	BI 0 2 1 0 1 1 2	2B 1 0 0 0 0 0 0 0 0 0 0 0 0 0	3B H 0 0 0 0 0 0 0 0 0 0 0 0 0 0 0 0 0 0 0	R TE 00 - 11 - 200 - 200 - 200 - 200 - 200 - 200 - 200 - 200 - 200 - 200 - 200 - 200 - 200 - 200 - 200 - 200 -	SO 2 2 1 1 3 1 3 0 0 2 0 1 0 0 0 0 0 0 0 0 0 0 0 0 0 0 0 0 0 0 0 0 0 0 0 0 0 0 0 0 0 0 0 0 0 0 0 0 0 0 0 5 5 2 0 0	BB 0 0 1 1 0 0 0 0 0 0 0 0 1 0 0 1 0 0 4 BB 1 1 0	0 0 0 0 0 0 0 0 0 0 0 0 0 0 0 0 0 0 0	0 0 0 0 0 0 0 0 0 0 0 0 0 0 0 0 0 0 0	0 0 0 0 0 0 0 0 0 0 0 0 0 0 0 0 0 0 0	0 0 0 0 0 0 0 0 0 0 0 0 0 0 0 0 0 0 0	0 0 0 0 0 0 0 0 0 0 0 0 0 0 0 0 0 0 0	0 0 0 0 0 0 0 0 0 0 0 0 0 0 0 0 0 0 0	0 0 0 0 0 0 0 0 0 0 0 0 0 0 0 0 0 0 0	.200 .200 .200 .567 .750 .000 .000 .000 .000 .000 .000 .00	4 0 3 6 2 1 1 0 10 1 0 0 0	0 0 2 0 0 0 2 2 0 0 0 0 0 0 0 0	E 0 0 0 1 0 0 0 0 0 0 0 0 0 0		<u>28</u>
NAME S. MARTE, cf E. SOGARD, 2b N. ARENADO, 3b M. BRANTLEY, If P. GOLDSCHMIDT, 1b R. LAUREANO, rf J. SEGURA, ss R. PRESSLY, p H. NERIS, p L. JACKSON, p T. KAHNLE, p J. HEYWARD, ph K. GILES, p R. PEREZ, c G. COLE, p A. HECHAVARRIA, ss Totals NAME G. COLE R. PRESSLY, SOP H, 1 H. NERIS, SOP BS, 1; L, 0-1 L. JACKSON	I FT	<u>G SC</u> 61 5 1	5 5 4 3 4 4 3 0 0 0 0 0 0 0 3 1 2 3 4 IP .0 .1 .0 .1	0 1 2 1 0 0 0 0 0 0 0 0 0 0 0 0 0 0 0 0	1 1 2 3 0 0 0 0 0 0 0 0 0 0 0 0 0 0 0 0 0 0	BI 0 2 1 0	2B 1 0 0 0 0 0 0 0 0 0 0 0 0 0 0 0 0 0 0	3B H 0 0 0 0 0 0 0 0 0 0 0 0 0 0 0 0 0 0 0 0 0 0 0 0 0 0 0 0 0 0 0 0 0 0 0 0	R TE 00 - 11 - 00 - 0 - 0 - 0 - 0 - 0 - 0 - 0 -	3 SO 2 2 1 1 3 1 3 0 0 2 0 0 0 0 0 0 0 0 0 0 0 0 0 0 0 0 0 0 0 0 0 0 0 5 5 2 0 5 5 2 0 0	BB 0 0 1 1 0 0 0 0 0 0 0 0 1 0 0 0 1 0 0 4 BB 1 1 0 0	0 0 0 0 0 0 0 0 0 0 0 0 0 0 0 0 0 0 0	0 0 0 0 0 0 0 0 0 0 0 0 0 0 0 0 0 0 0	0 0 0 0 0 0 0 0 0 0 0 0 0 0 0 0 0 0 0	0 0 0 0 0 0 0 0 0 0 0 0 0 0 0 0 0 0 0	0 0 0 0 0 0 0 0 0 0 0 0 0 0 0 0 0 0 0	0 0 0 0 0 0 0 0 0 0 0 0 0 0 0 0 0 0 0	0 0 0 0 0 0 0 0 0 0 0 0 0 0 0 0 0 0 0	.200 .200 .250 .667 .750 .000 .000 .000 .000 .000 .000 .00	4 0 3 6 2 1 0 10 1 0 0 0 0 0	0 0 2 0 0 0 2 0 0 0 0 0 0 0	E 0 0 0 1 0 0 0 0 0 0 0 0 0 0 0	DP F 0 0 0 0 0 0 0 0 0 0 0 0 0 0 0 0 0 0 0	<u>28</u>
NAME S. MARTE, cf E. SOGARD, 2b N. ARENADO, 3b M. BRANTLEY, If P. GOLDSCHMIDT, 1b R. LAUREANO, rf J. SEGURA, ss R. PRESSLY, p H. NERIS, p L. JACKSON, p T. KAHNLE, p J. HEYWARD, ph K. GILES, p R. PEREZ, c G. COLE, p A. HECHAVARRIA, ss Totals NAME G. COLE R. PRESSLY, SOP H, 1 H. NERIS, SOP BS, 1; L, 0-1 L. JACKSON T. KAHNLE	I	<u>G SC</u> 61 5 1	5 5 4 3 4 4 3 0 0 0 0 0 0 0 0 0 0 0 0 0 0 0	0 1 2 1 0 0 0 0 0 0 0 0 0 0 0 0 0 0 0 0	1 1 2 3 0 0 0 0 0 0 0 0 0 0 0 0 0 0 0 0 0 0	BI 0 2 1 0	2B 1 0 0 0 0 0 0 0 0 0 0 0 0 0 0 0 0 0 0	3B H 0 0 0 0 0 0 0 0 0 0 0 0 0 0 0 0 0 0 0 0 0 0 0 0 0 0 0 0 0 0 0 0 0 0 0 0	R TE 00 1 200 1 200 1 200 1 200 1 200 1 200 1 200 1 200 1 200 1 200 1 200 1 200 1 200 1 200 1	3 SO 2 2 1 1 4 1 5 0 9 0 9 0 9 0 9 0 9 0 9 0 9 0 9 0 9 0 9 0 9 0 9 0 9 1 10 5 5 0 5 0 5 0 5 0 5 0 5 0 5 0	BB 0 0 1 1 0 0 0 0 0 0 0 0 0 0 0 0 0 0 0 4 B 1 1 0 0 0 0 0 0 0 0 0 0	0 0 0 0 0 0 0 0 0 0 0 0 0 0 0 0 0 0 0	0 0 0 0 0 0 0 0 0 0 0 0 0 0 0 0 0 0 0	0 0 0 0 0 0 0 0 0 0 0 0 0 0 0 0 1 1 0	0 0 0 0 0 0 0 0 0 0 0 0 0 0 0 0 0 0 0	0 0 0 0 0 0 0 0 0 0 0 0 0 0 0 0 0 0 0	0 0 0 0 0 0 0 0 0 0 0 0 0 0 0 0 0 0 0	0 0 0 0 0 0 0 0 0 0 0 0 0 0 0 0 0 0 0	.200 .200 .200 .567 .750 .000 .000 .000 .000 .000 .000 .00	4 0 3 3 6 2 1 1 0 10 1 0 0 0 0 0 0 0	0 0 2 0 0 0 2 0 0 0 0 0 0 0 0 0 0 0 0	E 0 0 0 1 0 0 0 0 0 0 0 0 0 0 0 0 0 0	DP F 0 0 0 0 0 0 0 0 0 0 0 0 0 0 0 0 0 0 0	<u>28</u>
NAME S. MARTE, cf E. SOGARD, 2b N. ARENADO, 3b M. BRANTLEY, If P. GOLDSCHMIDT, 1b R. LAUREANO, rf J. SEGURA, ss R. PRESSLY, p H. NERIS, p L. JACKSON, p T. KAHNLE, p J. HEYWARD, ph K. GILES, p R. PEREZ, c G. COLE, p A. HECHAVARRIA, ss Totals NAME G. COLE R. PRESSLY, SOP H, 1 H. NERIS, SOP BS, 1; L, 0-1 L. JACKSON	I FT	<u>G SC</u> 61 5 1 1	5 5 4 3 4 4 3 0 0 0 0 0 0 0 3 1 2 3 4 IP .0 .1 .0 .1	0 1 2 1 0 0 0 0 0 0 0 0 0 0 0 0 0 0 0 0	1 1 2 3 0 0 0 0 0 0 0 0 0 0 0 0 0 0 0 0 0 0	BI 0 2 1 0	2B 1 0 0 0 0 0 0 0 0 0 0 0 0 0 0 0 0 0 0	3B H 0 0 0 0 0 0 0 0 0 0 0 0 0 0 0 0 0 0 0	R TE 00 1 200 1 200 1 200 1 200 1 200 1 200 1 200 1 200 1 200 1 200 1 200 1 200 1 200 1 200 1	3 SO 2 2 1 1 4 1 5 0 0 2 0 2 0 1 0 0 0 0 0 0 0 0 0 0 0 0 0 0 0 0 0 0 0 0 0 0 0 0 0 0 0 0 0 0 0 0 0 0 0 0 0 0 0 5 0 5 0 0 0 5 0 0 0 0 0 5 0 0 0 0 0 0 0 0 0 <t< td=""><td>BB 0 0 1 1 0 0 0 0 0 0 0 0 1 0 0 0 1 0 0 4 BB 1 1 0 0</td><td>0 0 0 0 0 0 0 0 0 0 0 0 0 0 0 0 0 0 0</td><td>0 0 0 0 0 0 0 0 0 0 0 0 0 0 0 0 0 0 0</td><td>0 0 0 0 0 0 0 0 0 0 0 0 0 0 0 0 0 0 0</td><td>0 0 0 0 0 0 0 0 0 0 0 0 0 0 0 0 0 0 0</td><td>0 0 0 0 0 0 0 0 0 0 0 0 0 0 0 0 0 0 0</td><td>0 0 0 0 0 0 0 0 0 0 0 0 0 0 0 0 0 0 0</td><td>0 0 0 0 0 0 0 0 0 0 0 0 0 0 0 0 0 0 0</td><td>.200 .200 .250 .667 .750 .000 .000 .000 .000 .000 .000 .00</td><td>4 0 3 6 2 1 0 10 1 0 0 0 0 0</td><td>0 0 2 0 0 0 2 0 0 0 0 0 0 0</td><td>E 0 0 0 1 0 0 0 0 0 0 0 0 0 0 0</td><td>DP F 0 0 0 0 0 0 0 0 0 0 0 0 0 0 0 0 0 0 0</td><td><u>28</u></td></t<>	BB 0 0 1 1 0 0 0 0 0 0 0 0 1 0 0 0 1 0 0 4 BB 1 1 0 0	0 0 0 0 0 0 0 0 0 0 0 0 0 0 0 0 0 0 0	0 0 0 0 0 0 0 0 0 0 0 0 0 0 0 0 0 0 0	0 0 0 0 0 0 0 0 0 0 0 0 0 0 0 0 0 0 0	0 0 0 0 0 0 0 0 0 0 0 0 0 0 0 0 0 0 0	0 0 0 0 0 0 0 0 0 0 0 0 0 0 0 0 0 0 0	0 0 0 0 0 0 0 0 0 0 0 0 0 0 0 0 0 0 0	0 0 0 0 0 0 0 0 0 0 0 0 0 0 0 0 0 0 0	.200 .200 .250 .667 .750 .000 .000 .000 .000 .000 .000 .00	4 0 3 6 2 1 0 10 1 0 0 0 0 0	0 0 2 0 0 0 2 0 0 0 0 0 0 0	E 0 0 0 1 0 0 0 0 0 0 0 0 0 0 0	DP F 0 0 0 0 0 0 0 0 0 0 0 0 0 0 0 0 0 0 0	<u>28</u>

Game One

Late back-to-back home runs by pinch hitter Jay Bruce and Justin Turner stun reliever Hector Neris and the Braves.

Alex Dickerson adds a solo blast for insurance in the 8th as the Eagles come from behind to win the opener by a 6-4 margin.



Game Two James Paxton, Ken Giles and Liam Hendriks combine to shutout the Eagles, evening the series as Nolan Arenado homers twice for the Braves.



Team Newark Eagles Beacon Braves	4	0 0	3 0 0	4 0 3	5 0 0	6 0 0)	7 0 1	8 0 0	9		R 0 5	 2 8		E 0 1				P 0 1					
						N	lewa	ırk E	agle	s (G	ame	e 2)												
NAME	FT	AB	R	н	RBI		3B		-	so		IBB	HBP	SH	SF	SB	CS (GDP	AVG	PO	А	Е	DP	PB
A. McCUTCHEN, cf		3	0	0	0	0	0	0	0	0	1	0	0	0	0	0	0	0	.000	3	0	0	0	
J. TURNER, 3b		4	0	0	0	0	0	0	0	1	0	0	0	0	0	0	0	1	.111	0	2	0	0	
H. KENDRICK, 2b		3	0	0	0	0	0	0	0	1	0	0	0	0	0	0	0	0	.000	1	2	0	0	
J. MARTINEZ, If		3	0	0	0	0	0	0	0	0	0	0	0	0	0	0	0	0	.167	2	0	0	0	
H. PENCE, rf		3	0	0	0	0	0	0	0	1	0	0	0	0	0	0	0	0	.000	1	0	0	0	
E. ENCARNACION, 1b	2	3	0	0	0	0	0	0	0	3	0	0	0	0	0	0	0	0	.000	11	1	0	0	
R. CHIRINOS, c	Ι	3	0	1	0	1	0	0	2	0	0	0	0	0	0	0	0	0	.333	5	0	0	0	0
A. SIMMONS, ss		3	0	0	0	0	0	0	0	1	0	0	0	0	0	0	0	0	.143	0	4	0	0	
J. BERRIOS, p		1	0	0	0	0	0	0	0	1	0	0	0	0	0	0	0	0	.000		0	0	•	
M. FORD, ph		1	0	1	0	0	0	0	1	0	0	0	0	0	0	0	0	1.0	1.000	0	0	0	0	
S. DYSON, p		0	0	0	0	0	0	0	0	0	0	0	0	0	0	0	0	0		0	0	0	0	
B. DOZIER, ph		1	0	0	0	0	0	0	0	1	0	0	0	0	0	0	0	0	.000	0	0	0	0	
Totals		20	U	2	0	1	U	0	2	9	1	U	U	U	U	U	U	1						
NAME	FT	G SC IP	Н	R	ER	2B	3B	HR	BF	SO	BB	IBB	HB	SH	SF	WP	BK	IR	ERA					
J. BERRIOS, L, 0-1		40 5.0	6	4	4	2	0	3	21	1	0	0	0	0	0	0	0	0	7.20	1	0	0	0	
S. DYSON		3.0	2	_1	1	1	0	0	11	4	0	0	0	0	0	0	0	0	3.00	0	2	0	0	
Totals		8.0	8	5	5	3	0	3	32	5	0	0	0	0	0	0	0	0		24	11	0	0	0
			0						22	-	0		· ·	U	~									
		1.523.6				2020		1.775.0	rave	1.1.2.4	654	- 1944				8.00	- 65			140712				
NAME	FT	AB	R		RBI	В		on B	rave	1.1.2.4	ame	- 1944	-	SH	1.550	SB	cs o		AVG	PO	A	E	DP	PB
NAME S. MARTE, cf	FT	AB4				B 2B 1	eaco	on B	TB 2	s (G SO 0	ame	e 2)	-	- 27	1.550	0	<u>CS (</u>	GDP 0	AVG .222	PO 3	A 0	0	0	PB
S. MARTE, cf J. REDDICK, rf	FT	4	R 0 0	H 1 0	RBI 0 0	B 2B 1 0	eaco 3B 0 0	Dn B HR 0 0	TB 2 0	<mark>s (G</mark> SO 0 0	ame BB 0 0	e 2) IBB 0 0	HBP 0 0	SH 0 0	SF 0 0	0	0 0	GDP 0 0	.222	3 0	0 0	0 0	0 0	PB
S. MARTE, cf J. REDDICK, rf E. SOGARD, 2b	_FT	4	R 0 0 0	H 1 0 0	RBI 0 0 0	8 28 1 0 0	eaco 3B 0 0 0	DN B HR 0 0 0	TB 2 0 0	s (G SO 0 0 0	ame BB 0 0 0	E 2) IBB 0 0 0	HBP 0 0 0	SH 0 0 0	SF 0 0 0	0 0 0	0 0 0	GDP 0 0 0	.222 - .125	3 0 0	0 0 0	0 0 0	0 0 0	PB
S. MARTE, cf J. REDDICK, rf E. SOGARD, 2b A. HECHAVARRIA, 2b	FT	4 0 3 1	R 0 0 0	H 1 0 0 0	RBI 0 0 0 0	2B 1 0 0 0	eaco 3B 0 0 0 0	0 B	TB 2 0 0 0	<mark>s (G</mark> SO 0 0 0 0	ame BB 0 0 0 0 0	E 2) IBB 0 0 0 0	HBP 0 0 0 0	SH 0 0 0 0	SF 0 0 0	0 0 0	0 0 0	GDP 0 0 0 0	.222 .125 .000	3 0 0 0	0 0 0 2	0 0 0 0	0 0 0 1	PB
S. MARTE, cf J. REDDICK, rf E. SOGARD, 2b A. HECHAVARRIA, 2b N. ARENADO, 3b	_FT	4 0 3 1 4	R 0 0 0 0 2	H 1 0 0 2	RBI 0 0 0 0 2	2B 1 0 0 0 0	eaco 3B 0 0 0 0 0 0	0 0 0 0 0 2	TB 2 0 0 0 8	s (G SO 0 0 0 0 1	ame BB 0 0 0 0 0	e 2) IBB 0 0 0 0 0	HBP 0 0 0 0 0	SH 0 0 0 0	SF 0 0 0 0	0 0 0 0	0 0 0 0	GDP 0 0 0 0 0	.222 .125 .000 .375	3 0 0 0 0	0 0 0 2 0	0 0 0 0	0 0 0 1 0	PB
S. MARTE, cf J. REDDICK, rf E. SOGARD, 2b A. HECHAVARRIA, 2b N. ARENADO, 3b M. BRANTLEY, lf	_FT	4 0 3 1 4 4	R 0 0 0 0 2 0	H 1 0 0 2 0	RBI 0 0 0 0 2 0	B 2B 1 0 0 0 0 0	eacc 3B 0 0 0 0 0 0 0	0 0 0 0 0 2 0	TB 2 0 0 0 8 0	s (G SO 0 0 0 0 1 0	ame BB 0 0 0 0 0 0	E 2) IBB 0 0 0 0 0 0 0 0 0	HBP 0 0 0 0 0 0	SH 0 0 0 0 0	SF 0 0 0 0 0 0	0 0 0 0 0	0 0 0 0 0	GDP 0 0 0 0 0 0	.222 .125 .000 .375 .286	3 0 0 0 0 3	0 0 2 0 0	0 0 0 0 0	0 0 1 0 0	PB
S. MARTE, cf J. REDDICK, rf E. SOGARD, 2b A. HECHAVARRIA, 2b N. ARENADO, 3b M. BRANTLEY, lf J. HEYWARD, lf	<u>FT</u>	4 0 3 1 4 4 0	R 0 0 0 2 0 0	H 1 0 0 2 0 0	RBI 0 0 0 0 2 0 0	2B 1 0 0 0 0 0 0 0	eacc 3B 0 0 0 0 0 0 0 0 0	Dn B HR 0 0 0 0 2 0 0	TB 2 0 0 0 8 0 0	s (G SO 0 0 0 0 1 0 0	ame BB 0 0 0 0 0 0 0 0	E 2) IBB 0 0 0 0 0 0 0 0 0 0 0	HBP 0 0 0 0 0 0 0	SH 0 0 0 0 0 0	SF 0 0 0 0 0 0 0	0 0 0 0 0 0	0 0 0 0 0 0 0	GDP 0 0 0 0 0 0 0	.222 .125 .000 .375 .286	3 0 0 0 0 3 0	0 0 2 0 0 0	0 0 0 0 0 0	0 0 1 0 0 0	PB
S. MARTE, cf J. REDDICK, rf E. SOGARD, 2b A. HECHAVARRIA, 2b N. ARENADO, 3b M. BRANTLEY, lf J. HEYWARD, lf P. GOLDSCHMIDT, 1b	FT	4 0 3 1 4 4 0 4	R 0 0 0 2 0 0 1	H 1 0 0 2 0 0 1	RBI 0 0 0 2 0 0 0 0	2B 1 0 0 0 0 0 0 0 0	3B 0 0 0 0 0 0 0 0 0 0	Dn B HR 0 0 0 2 0 0 0	TB 2 0 0 0 8 0 0 1	s (G SO 0 0 0 0 1 0 0 2	ame BB 0 0 0 0 0 0 0 0	E 2) IBB 0 0 0 0 0 0 0 0 0 0 0 0 0	HBP 0 0 0 0 0 0 0 0	SH 0 0 0 0 0 0 0	SF 0 0 0 0 0 0 0 0	0 0 0 0 0 0 0	0 0 0 0 0 0 0 0	GDP 0 0 0 0 0 0 0 0	.222 .125 .000 .375 .286 - .500	3 0 0 0 3 0 6	0 0 2 0 0 0 0 0	0 0 0 0 0 0 0	0 0 1 0 0 0 0	PB
S. MARTE, cf J. REDDICK, rf E. SOGARD, 2b A. HECHAVARRIA, 2b N. ARENADO, 3b M. BRANTLEY, lf J. HEYWARD, lf P. GOLDSCHMIDT, 1b R. LAUREANO, rf-cf	<u>FT</u>	4 0 3 1 4 4 4 4 3	R 0 0 0 2 0 0 1 1	H 1 0 0 2 0 0 1 1	RBI 0 0 0 2 0 0 0 0 2	2B 1 0 0 0 0 0 0 0 0 0 0 0	3B 0 0 0 0 0 0 0 0 0 0 0 0	DN B HR 0 0 0 0 2 0 0 0 0 1	TB 2 0 0 0 0 8 0 0 1 4	s (G SO 0 0 0 1 0 0 2 1	BB 0 0 0 0 0 0 0 0 0 0	E 2) IBB 0 0 0 0 0 0 0 0 0 0 0 0 0	HBP 0 0 0 0 0 0 0 0 0 0	SH 0 0 0 0 0 0 0 0	SF 0 0 0 0 0 0 0 0 0	0 0 0 0 0 0 0 0	0 0 0 0 0 0 0 0 0	GDP 0 0 0 0 0 0 0 0 0 0	.222 .125 .000 .375 .286 - .500 .143	3 0 0 0 3 0 6 0	0 0 2 0 0 0 0 0 0	0 0 0 0 0 0 0 0	0 0 1 0 0 0 1 0	PB
S. MARTE, cf J. REDDICK, rf E. SOGARD, 2b A. HECHAVARRIA, 2b N. ARENADO, 3b M. BRANTLEY, lf J. HEYWARD, lf P. GOLDSCHMIDT, 1b R. LAUREANO, rf-cf J. SEGURA, ss	_FT	4 0 3 1 4 4 4 0 4 3 3	R 0 0 0 2 0 0 1 1	H 1 0 0 2 0 0 1 1 1	RBI 0 0 0 2 0 0 0 2 0 0	2B 1 0 0 0 0 0 0 0 0 0 0 0 0 0	23B 0 0 0 0 0 0 0 0 0 0 0 0 0 0 0 0 0 0 0	DN B HR 0 0 0 0 2 0 0 0 1 0	TB 2 0 0 0 8 0 0 1 4 1	s (G SO 0 0 0 1 0 1 0 2 1 1	ame BB 0 0 0 0 0 0 0 0 0 0 0 0 0 0	E 2) IBB 0 0 0 0 0 0 0 0 0 0 0 0 0	HBP 0 0 0 0 0 0 0 0 0 0 0 0	SH 0 0 0 0 0 0 0 0 0	SF 0 0 0 0 0 0 0 0 0 0	0 0 0 0 0 0 0 0 0 1	0 0 0 0 0 0 0 0 0 0	GDP 0 0 0 0 0 0 0 0 0 0 0	.222 .125 .000 .375 .286 .500 .143 .167	3 0 0 0 3 0 6 0 2	0 0 2 0 0 0 0 0 0 0 4		0 0 1 0 0 0 1 0 1	
S. MARTE, cf J. REDDICK, rf E. SOGARD, 2b A. HECHAVARRIA, 2b N. ARENADO, 3b M. BRANTLEY, lf J. HEYWARD, lf P. GOLDSCHMIDT, 1b R. LAUREANO, rf-cf J. SEGURA, ss R. PEREZ, c	_FT	4 0 3 1 4 4 4 4 3 3 3 3	R 0 0 0 0 2 0 0 1 1 1 1 0	H 1 0 0 2 0 0 1 1 1 2	RBI 0 0 0 2 0 0 0 0 2 0 1	2B 1 0 0 0 0 0 0 0 0 0 0 0 2	eacc 3B 0 0 0 0 0 0 0 0 0 0 0 0 0 0 0 0	DIN B HR 0 0 0 0 0 2 0 0 0 0 1 0 0 1 0 0	TB 2 0 0 0 8 0 0 1 4 1 4	s (G SO 0 0 0 1 0 0 2 1 1 0	ame BB 0 0 0 0 0 0 0 0 0 0 0 0 0 0 0 0	E 2) IBB 0 0 0 0 0 0 0 0 0 0 0 0 0 0 0 0 0 0	HBP 0 0 0 0 0 0 0 0 0 0 0 0 0 0	SH 0 0 0 0 0 0 0 0 0 0 0	SF 0 0 0 0 0 0 0 0 0 0 0 0 0	0 0 0 0 0 0 0 0 1 0	0 0 0 0 0 0 0 0 0 0 0	GDP 0 0 0 0 0 0 0 0 0 0 0 0 0	.222 .125 .000 .375 .286 .500 .143 .167 .333	3 0 0 0 3 0 6 0	0 0 2 0 0 0 0 0 0	0 0 0 0 0 0 0 0	0 0 1 0 0 0 1 0	<u>PB</u>
S. MARTE, cf J. REDDICK, rf E. SOGARD, 2b A. HECHAVARRIA, 2b N. ARENADO, 3b M. BRANTLEY, lf J. HEYWARD, lf P. GOLDSCHMIDT, 1b R. LAUREANO, rf-cf J. SEGURA, ss R. PEREZ, c J. PAXTON, p	_FT	4 0 3 1 4 4 4 0 4 3 3 3 3 2	R 0 0 0 2 0 0 1 1 1 1 0 0	H 1 0 0 2 0 0 1 1 1 1 2 0	RBI 0 0 0 0 2 0 0 0 2 0 1 0	2B 1 0 0 0 0 0 0 0 0 0 0 0 0 0 0 0 0 0 0	eact 3B 0 0 0 0 0 0 0 0 0 0 0 0 0 0 0 0 0 0	Dn B HR 0 0 0 0 0 2 0 0 0 0 0 1 0 0 0 0	TB 2 0 0 0 8 0 0 1 4 1 4 0	s (G SO 0 0 0 0 1 0 0 2 1 1 0 0 0	ame BB 0 0 0 0 0 0 0 0 0 0 0 0 0 0 0 0 0	E 2) IBB 0 0 0 0 0 0 0 0 0 0 0 0 0 0 0 0 0 0	HBP 0 0 0 0 0 0 0 0 0 0 0 0 0 0	SH 0 0 0 0 0 0 0 0 0 0 0 0	SF 0 0 0 0 0 0 0 0 0 0 0 0 0	0 0 0 0 0 0 0 0 0 1 0	0 0 0 0 0 0 0 0 0 0 0 0 0	GDP 0 0 0 0 0 0 0 0 0 0 0 0	.222 .125 .000 .375 .286 .500 .143 .167	3 0 0 0 3 0 6 0 2	0 0 2 0 0 0 0 0 0 0 4		0 0 1 0 0 0 1 0 1	
S. MARTE, cf J. REDDICK, rf E. SOGARD, 2b A. HECHAVARRIA, 2b N. ARENADO, 3b M. BRANTLEY, lf J. HEYWARD, lf P. GOLDSCHMIDT, 1b R. LAUREANO, rf-cf J. SEGURA, ss R. PEREZ, c J. PAXTON, p K. GILES, p	<u>FT</u>	4 0 3 1 4 4 4 0 4 3 3 3 3 2 0	R 0 0 0 2 0 0 0 1 1 1 1 0 0 0	H 1 0 0 2 0 0 1 1 1 1 2 0 0 0	RBI 0 0 0 2 0 0 0 2 0 0 1 0 0 0	2B 1 0 0 0 0 0 0 0 0 0 0 0 0 0 0 0 0 0 0	eact 3B 0 0 0 0 0 0 0 0 0 0 0 0 0 0 0 0 0 0	Dn B HR 0 0 0 0 2 0 0 0 0 0 1 0 0 0 0 0 0 0 0	TB 2 0 0 0 8 0 0 1 4 1 4 0 0	s (G SO 0 0 0 1 0 0 2 1 1 0 0 0 0 0	ame BB 0 0 0 0 0 0 0 0 0 0 0 0 0 0 0 0 0 0	E 2) IBB 0 0 0 0 0 0 0 0 0 0 0 0 0 0 0 0 0 0	HBP 0 0 0 0 0 0 0 0 0 0 0 0 0 0 0 0 0 0 0	SH 0 0 0 0 0 0 0 0 0 0 0 0 0	SF 0 0 0 0 0 0 0 0 0 0 0 0 0 0 0	0 0 0 0 0 0 0 0 0 0 1 0 0 0	0 0 0 0 0 0 0 0 0 0 0 0 0 0	GDP 0 0 0 0 0 0 0 0 0 0 0 0 0 0	.222 .125 .000 .375 .286 .500 .143 .167 .333 .000	3 0 0 0 3 0 6 0 2 13	0 0 2 0 0 0 0 0 0 4 0	0 0 0 0 0 0 0 0 0 1	0 0 1 0 0 0 1 0 1 0	
S. MARTE, cf J. REDDICK, rf E. SOGARD, 2b A. HECHAVARRIA, 2b N. ARENADO, 3b M. BRANTLEY, If J. HEYWARD, If P. GOLDSCHMIDT, 1b R. LAUREANO, rf-cf J. SEGURA, ss R. PEREZ, c J. PAXTON, p K. GILES, p N. WALKER, ph	<u>FT</u>	4 0 3 1 4 4 4 4 3 3 3 3 2 0 1	R 0 0 0 0 0 0 1 1 1 1 1 0 0 0 0 0	H 1 0 0 2 0 0 1 1 1 1 2 0 0 0 0 0	RBI 0 0 0 2 0 0 0 2 0 0 1 0 0 0 0	2B 1 0 0 0 0 0 0 0 0 0 0 0 0 0 0 0 0 0 0	eact 3B 0 0 0 0 0 0 0 0 0 0 0 0 0 0 0 0 0 0	DN B HR 0 0 0 0 0 0 0 0 0 0 0 0 0 0 0 0 0 0	TB 2 0 0 0 0 1 4 0 0 0	s (G SO 0 0 0 1 0 0 2 1 1 0 0 0 0 0 0	ame <u>BB</u> 0 0 0 0 0 0 0 0 0 0 0 0 0	2) IBB 0 0 0 0 0 0 0 0 0 0 0 0 0 0 0 0 0 0	HBP 0 0 0 0 0 0 0 0 0 0 0 0 0 0 0 0 0 0 0	SH 0 0 0 0 0 0 0 0 0 0 0 0 0 0 0	SF 0 0 0 0 0 0 0 0 0 0 0 0 0 0 0 0	0 0 0 0 0 0 0 0 0 0 0 0 0 0 0 0 0 0 0	0 0 0 0 0 0 0 0 0 0 0 0 0 0 0	GDP 0 0 0 0 0 0 0 0 0 0 0 0 0 0 0 0	.222 .125 .000 .375 .286 .500 .143 .167 .333	3 0 0 0 3 0 6 0 2	0 0 2 0 0 0 0 0 0 0 4		0 0 1 0 0 0 1 0 1	
S. MARTE, cf J. REDDICK, rf E. SOGARD, 2b A. HECHAVARRIA, 2b N. ARENADO, 3b M. BRANTLEY, lf J. HEYWARD, lf P. GOLDSCHMIDT, 1b R. LAUREANO, rf-cf J. SEGURA, ss R. PEREZ, c J. PAXTON, p K. GILES, p N. WALKER, ph L. HENDRIKS, p	_ FT	4 0 3 1 4 4 4 0 4 3 3 3 2 0 0 1 1 0	R 0 0 0 0 0 0 1 1 1 1 0 0 0 0 0 0	H 1 0 0 2 0 0 1 1 1 1 2 0 0 0 0 0 0	RBI 0 0 0 2 0 0 0 2 0 0 0 1 0 0 0 0 0	2B 1 0 0 0 0 0 0 0 0 0 0 0 0 0 0 0 0 0 0	eacconstant 3B 0	Dn B HR 0 0 0 0 0 0 0 0 0 0 0 0 0 0 0 0 0 0	TB 2 0 0 0 0 0 0 0 0 1 4 1 4 0 0 0 0 0 0 0	s (G SO 0 0 0 1 0 0 2 1 1 0 0 0 0 0 0 0 0	ame BB 0 0 0 0 0 0 0 0 0 0 0 0 0 0 0 0 0 0	e 2) IBB 0 0 0 0 0 0 0 0 0 0 0 0 0	HBP 0 0 0 0 0 0 0 0 0 0 0 0 0 0 0 0 0 0 0	SH 0 0 0 0 0 0 0 0 0 0 0 0 0 0 0	SF 0 0 0 0 0 0 0 0 0 0 0 0 0 0 0 0	0 0 0 0 0 0 0 0 0 0 0 0 0 0 0 0	0 0 0 0 0 0 0 0 0 0 0 0 0 0 0 0 0 0	GDP 0 0 0 0 0 0 0 0 0 0 0 0 0 0 0	.222 .125 .000 .375 .286 .500 .143 .167 .333 .000	3 0 0 0 3 0 6 0 2 13	0 0 2 0 0 0 0 0 0 4 0	0 0 0 0 0 0 0 0 0 1	0 0 1 0 0 0 1 0 1 0	
S. MARTE, cf J. REDDICK, rf E. SOGARD, 2b A. HECHAVARRIA, 2b N. ARENADO, 3b M. BRANTLEY, lf J. HEYWARD, lf P. GOLDSCHMIDT, 1b R. LAUREANO, rf-cf J. SEGURA, ss R. PEREZ, c J. PAXTON, p K. GILES, p N. WALKER, ph L. HENDRIKS, p Totals		4 0 3 1 4 4 4 0 4 3 3 3 3 2 0 1 1 0 32	R 0 0 0 0 0 0 1 1 1 1 0 0 0 0 0 0 5	H 1 0 0 0 2 0 0 0 1 1 1 1 2 0 0 0 0 0 0 8	RBI 0 0 0 0 2 0 0 0 0 0 0 0 0 0 0 5	2B 1 0 0 0 0 0 0 0 0 0 0 0 0 0 0 3	eact 3B 0 0 0 0 0 0 0 0 0 0 0 0 0 0 0 0 0 0	DIN B HR 0 0 0 0 0 0 0 0 0 0 0 0 0 0 0 0 0 0	TB 2 0 0 0 0 1 4 0 0 0 0 2	s (G SO 0 0 0 0 1 0 0 0 2 1 1 0 0 0 0 0 0 5	ame BB 0 0 0 0 0 0 0 0 0 0 0 0 0 0 0 0 0 0	E 2) IBB 0 0 0 0 0 0 0 0 0 0 0 0 0 0 0 0 0 0 0 0 0 0 0 0 0 0 0 0 0 0 0	HBP 0 0 0 0 0 0 0 0 0 0 0 0 0 0 0 0 0 0 0	SH 0 0 0 0 0 0 0 0 0 0 0 0 0 0 0 0 0 0 0	SF 0 0 0 0 0 0 0 0 0 0 0 0 0 0 0 0 0 0 0	0 0 0 0 0 0 0 0 0 0 0 0 0 0 0 1	0 0 0 0 0 0 0 0 0 0 0 0 0 0 0 0 0 0	GDP 0 0 0 0 0 0 0 0 0 0 0 0 0 0 0 0 0 0 0	.222 .125 .000 .375 .286 .500 .143 .167 .333 .000	3 0 0 0 3 0 6 0 2 13	0 0 2 0 0 0 0 0 0 4 0	0 0 0 0 0 0 0 0 0 1	0 0 1 0 0 0 1 0 1 0	
S. MARTE, cf J. REDDICK, rf E. SOGARD, 2b A. HECHAVARRIA, 2b N. ARENADO, 3b M. BRANTLEY, If J. HEYWARD, If P. GOLDSCHMIDT, 1b R. LAUREANO, rf-cf J. SEGURA, ss R. PEREZ, c J. PAXTON, p K. GILES, p N. WALKER, ph L. HENDRIKS, p Totals NAME	<u>FT</u>	4 0 3 1 4 4 4 0 4 3 3 3 2 0 1 0 1 0 32 6 SC IP	R 0 0 0 0 0 0 1 1 1 1 1 0 0 0 0 0 5 H	HI 0 0 2 0 0 1 1 1 1 2 0 0 0 0 0 8 8 R	RBI 0 0 0 0 2 0 0 0 0 0 0 0 0 0 0 0 5 5 ER	2B 1 0 0 0 0 0 0 0 0 0 0 0 0 0 0 0 3 3 2B	eact 3B 0 0 0 0 0 0 0 0 0 0 0 0 0 0 0 0 0 0	Dn B 0 0	TB 2 0 0 0 0 1 4 0 0 20 BF	s (G SO 0 0 0 1 0 0 0 2 1 1 0 0 0 0 0 0 5 5 SO	BB 0 0 0 0 0 0 0 0 0 0 0 0 0 0 0 0 0 0	E 2) IBB 0 0 0 0 0 0 0 0 0 0 0 0 0	HBP 0 0 0 0 0 0 0 0 0 0 0 0 0 0 0 0 0 0 0	SH 0 0 0 0 0 0 0 0 0 0 0 0 0 0 0 0 0 0 0	SF 0 0 0 0 0 0 0 0 0 0 0 0 0 0 0 0 0 0 0	0 0 0 0 0 0 0 0 0 0 0 0 0 0 0 1 0 0 0 0	0 0 0 0 0 0 0 0 0 0 0 0 0 0 0 0 0 0 0	GDP 0 0 0 0 0 0 0 0 0 0 0 0 0 0 0 0 0 0 0	.222 .125 .000 .375 .286 .500 .143 .167 .333 .000 .000	3 0 0 3 0 6 0 2 13	0 0 2 0 0 0 0 0 4 0	0 0 0 0 0 0 0 0 0 1	0 0 1 0 0 0 1 0 0	
S. MARTE, cf J. REDDICK, rf E. SOGARD, 2b A. HECHAVARRIA, 2b N. ARENADO, 3b M. BRANTLEY, If J. HEYWARD, If P. GOLDSCHMIDT, 1b R. LAUREANO, rf-cf J. SEGURA, ss R. PEREZ, c J. PAXTON, p K. GILES, p N. WALKER, ph L. HENDRIKS, p Totals NAME J. PAXTON, W, 1- 0		4 0 3 1 4 4 4 4 3 3 3 2 0 1 0 1 0 32 6 SC IP 71 5.1	R 0 0 0 0 0 0 1 1 1 1 1 0 0 0 0 0 0 5 5 H 2	HI 1 0 0 2 0 0 1 1 1 2 0 0 0 0 0 8 R 0	RBI 0 0 0 2 0 0 0 0 0 0 0 0 0 0 5 5 ER 0	2B 1 0 0 0 0 0 0 0 0 0 0 0 0 0 0 0 0 3 3 2B 1	eaccondition 3B 0 3B 0	Dn B HR 0 0 0	TB 2 0 0 0 0 1 4 0 0 20 BF 18	s (G SO 0 0 0 1 0 0 0 2 1 1 0 0 0 0 0 0 0 5 5 5 0 7	BB 0 0 0 0 0 0 0 0 0 0 0 0 0 0 0 0 0 0	2) IBB 0 0 0 0 0 0 0 0 0 0 0 0 0	HBP 0 0 0 0 0 0 0 0 0 0 0 0 0 0 0 0 0 0 0	SH 0 0 0 0 0 0 0 0 0 0 0 0 0 0 0 0 0 0 0	SF 0 0 0 0 0 0 0 0 0 0 0 0 0 0 0 0 0 0 0	0 0 0 0 0 0 0 0 0 0 0 0 0 0 0 0 1 1 0	0 0 0 0 0 0 0 0 0 0 0 0 0 0 0 0 0 0 0	GDP 0 0 0 0 0 0 0 0 0 0 0 0 0 0 0 0 0 0 0	.222 .125 .000 .375 .286 .500 .143 .167 .333 .000 .000 .000 .000	3 0 0 0 3 0 6 0 2 13 0 0	0 0 2 0 0 0 0 0 0 0 0 0 0 0 0 0 1	0 0 0 0 0 0 0 0 0 0 1	0 0 1 0 0 0 1 0 0 0 0	
S. MARTE, cf J. REDDICK, rf E. SOGARD, 2b A. HECHAVARRIA, 2b N. ARENADO, 3b M. BRANTLEY, If J. HEYWARD, If P. GOLDSCHMIDT, 1b R. LAUREANO, rf-cf J. SEGURA, ss R. PEREZ, c J. PAXTON, p K. GILES, p N. WALKER, ph L. HENDRIKS, p Totals NAME J. PAXTON, W, 1-0 K. GILES, SOP H, 1		4 0 3 1 4 4 4 4 4 3 3 3 2 0 1 1 0 32 6 SC IP 71 5.1 1.2	R 0 0 0 0 0 0 0 0 1 1 1 1 0 0 0 0 0 5 5 H 2 0	H 1 0 0 0 0 0 1 1 1 2 0 0 0 0 0 0 8 8 R 0 0	RBI 0 0 0 2 0 0 0 0 0 0 0 0 0 0 0 5 5 ER 0 0	2B 1 0 0 0 0 0 0 0 0 0 0 0 0 0 0 0 0 0 0	eacconditional statements 3B 0	D B B B B B B B B B B B B B B B B B B B	TB 2 0 0 0 8 0 0 0 1 4 1 1 4 0 0 0 0 20 BF 18 5	s (G SO 0 0 0 1 0 0 0 0 0 0 0 0 0 0 5 5 5 0 7 0	BB 0 0 0 0 0 0 0 0 0 0 0 0 0 0 0 0 0 0	2) IBB 0 0 0 0 0 0 0 0 0 0 0 0 0	HBP 0 0 0 0 0 0 0 0 0 0 0 0 0 0 0 0 0 0 0	SH 0 0 0 0 0 0 0 0 0 0 0 0 0 0 0 0 0 0 0	SF 0 0 0 0 0 0 0 0 0 0 0 0 0 0 0 0 0 0 0	0 0 0 0 0 0 0 0 0 0 0 0 0 0 0 0 1 0	0 0 0 0 0 0 0 0 0 0 0 0 0 0 0 0 0 0 0	GDP 0 0 0 0 0 0 0 0 0 0 0 0 0 0 0 0 0 0 0	.222 .125 .000 .375 .286 .500 .143 .167 .333 .000 .000 .000	3 0 0 0 3 0 6 0 2 13 0 0 0 0 0	0 0 0 0 0 0 0 0 0 0 0 0 0 0 0 0 0 0 0	0 0 0 0 0 0 0 0 0 0 0 1 1 0	0 0 0 1 0 0 0 1 0 0 0 0 0 0 0	
S. MARTE, cf J. REDDICK, rf E. SOGARD, 2b A. HECHAVARRIA, 2b N. ARENADO, 3b M. BRANTLEY, If J. HEYWARD, If P. GOLDSCHMIDT, 1b R. LAUREANO, rf-cf J. SEGURA, ss R. PEREZ, c J. PAXTON, p K. GILES, p N. WALKER, ph L. HENDRIKS, p Totals NAME J. PAXTON, W, 1- 0		4 0 3 1 4 4 4 4 3 3 3 2 0 1 0 1 0 32 6 SC IP 71 5.1	R 0 0 0 0 0 0 0 1 1 1 1 0 0 0 0 5 H 2 0 0	HI 1 0 0 2 0 0 1 1 1 2 0 0 0 0 0 8 R 0	RBI 0 0 0 2 0 0 0 0 0 0 0 0 0 0 5 5 ER 0	2B 1 0 0 0 0 0 0 0 0 0 0 0 0 0 0 0 0 3 3 2B 1	eaccondition 3B 0 3B 0	Dn B HR 0 0 0	TB 2 0 0 0 0 1 4 0 0 20 BF 18	s (G SO 0 0 0 1 0 0 0 2 1 1 0 0 0 0 0 0 0 5 5 5 0 7	BB 0 0 0 0 0 0 0 0 0 0 0 0 0 0 0 0 0 0	2) IBB 0 0 0 0 0 0 0 0 0 0 0 0 0	HBP 0 0 0 0 0 0 0 0 0 0 0 0 0 0 0 0 0 0 0	SH 0 0 0 0 0 0 0 0 0 0 0 0 0 0 0 0 0 0 0	SF 0 0 0 0 0 0 0 0 0 0 0 0 0 0 0 0 0 0 0	0 0 0 0 0 0 0 0 0 0 0 0 0 0 0 0 1 1 0	0 0 0 0 0 0 0 0 0 0 0 0 0 0 0 0 0 0 0	GDP 0 0 0 0 0 0 0 0 0 0 0 0 0 0 0 0 0 0 0	.222 .125 .000 .375 .286 .500 .143 .167 .333 .000 .000 .000 .000	3 0 0 0 3 0 6 0 2 13 0 0	0 0 2 0 0 0 0 0 0 0 0 0 0 0 0 0 1	0 0 0 0 0 0 0 0 0 0 1	0 0 1 0 0 0 1 0 0 0 0	

and the second se		1. 197	122																					
Team		1 2	3	4	5		6	7	8	9		R	н		E		LOB							
Beacon Braves		0 0	0	0	0		0	0	0	0		0	5		0		9		0					
Newark Eagles		2 0	0	2	0	ste El	0	0	0			4	6		0		4		0					
						Bo	200	Bra	ves (Gam	10 3	1												
NAME	FT				IRBI									CLI	CE	CD	CC C		AVC	DO	٨	1		
	FI	A	B F 4 (3B			SO 1	0		HBP 0	<u>о</u>	0	0	CS G	0	AVG .231	PO 0	A 0	0	DP 0	PD
S. MARTE, cf			4 (0 (0.00	0	0	1	0	0	0	0	0	0	0	0	0	.251	0	0	0	0	
H. NERIS, p																				12	0	0	0	
J. SEGURA, ss			3 (0	0	0	0	1	0	0	0	0	0	0	0	.111	1	0	0	0	
N. ARENADO, 3b			4 0				0	0	2	0	0	0	0	0	0	0	0	0	.333	1	1	0	0	
R. LAUREANO, rf			4 0		· · · ·		0	-	0	2	-	-	0	-	0	0	0	· · ·	.091	1	0	0	0	
P. GOLDSCHMIDT, 1b			4 0			-	0	0	1	2	0	0	0	0	0	0	0	0	.417	3	0	0	0	
M. BRANTLEY, If	-		3 (0	0	0	0	1	0	0	0	0	1	0	0	.200	2	0	0	0	
M. BROSSEAU, 2b	I		2 (8	1 12	0	0	0	1	0	0	0	0	0	0	0	0	.000	0	1	0	0	
J. HEYWARD, ph-cf			2 (0	0	0	0	0	0	0	0	0	0	0	0	.000	0	0	0	0	
R. PEREZ, c			2 0				0	0	3	0	2	1	0	0	0	0	0	0	.500	15	0	0	0	0
M. STROMAN, p			1 (0	0	0	1	0	0	0	0	0	0	0	0	.000		~			
J. REDDICK, ph			1 (0	0	0	0	0	0	0	0	0	0	0	0	.000	0	0	0	0	
L. JACKSON, p			0 0				0	0	0	0	0	0	0	0	0	0	0	0	- 10 C			-		
E. SOGARD, ph			1 (0	0	0	0	0	0	0	0	0	0	0	0	.111	0	0	0	0	
A. HECHAVARRIA, 2b			1 (0	0	0	0	0	0	0	0	0	0	0	0	.000	1	0	0	0	
Totals		3	2 () 5	5 0	2	0	0	7	7	4	1	0	0	0	1	0	0						
NAME	FT	G SC I	PH	I F	ER	2B	3B	HR	BF	SO I	BB 1	IBB	HB	SH	SF	WP	BK	IR	ERA					
M. STROMAN, L, 0-1		45 4.	0 3	3 4	4	2	0	1	16	6	1	0	1	0	0	1	0	0	9.00	0	1	0	0	
L. JACKSON		2.	0 1	1 0) (0	0	0	8	5	1	0	0	0	0	0	0	0	2.70	0	0	0	0	
H. NERIS		2.	0 2	2 0) (1	0	0	8	2	0	0	0	0	0	0	0	0	9.00	0	0	0	0	
		۷.	0 2																					
Totals		8.					0	1		13	2	0	1	0	0	1	0	0		24	3	0	0	0
Contraction and Contraction																		0				0	0	0
Contraction and Contraction	FT		0 6	5 4	4		0	1	32	13	2	0		0	0	1		1.55	AVG			10.5	0 DP	-
Totals	FT	8. A	0 6	5 4 R F	I RBI	3 2B	0	1	32	13	2	0	1	0	0	1	0	1.55		24	3	10.5	0.0%	-
Totals	FT	8. A	0 e B F	5 4 R H L 1	IRBI	3 2B 0	0 3B	1 HR	32 TB	13 SO I	2 BB 1	0 IBB	1 HBP	0 SH	0 SF	1 SB	0 CS G	DP	AVG	24 PO	3 A	E	DP	-
Totals NAME J. TURNER, 3b	FT	8. A	0 6 B F 3 1	5 4 R H L 1	4 RBI _ 0 0	3 2B 0 0	0 3B 0	1 HR 0	32 TB 1	13 SO I 2	2 BB 1 1	0 IBB 0	1 HBP 0	0 SH 0	0 SF 0	1 SB 0	0 CS G 0	DP 0	AVG .167	24 PO 0	3 A 1	Е 0	DP 0	-
Totals NAME J. TURNER, 3b H. KENDRICK, 2b	FT	8. A	0 6 B F 3 1 3 0	5 4 R H L 1 D (0	+ 4 RBI _ 0) 0	3 2B 0 0 0	0 3B 0 0	1 HR 0 0	32 TB 1 0	13 SO I 2 3	2 BB 1 1 0	0 IBB 0 0	1 HBP 0 0	0 SH 0 0	0 SF 0 0	1 SB 0 0	0 CS G 0 0	DP 0 0	AVG .167	24 PO 0	3 A 1	Е 0	DP 0	-
Totals NAME J. TURNER, 3b H. KENDRICK, 2b H. ROBLES, p	FT	8. A	0 6 B F 3 1 3 0 0 0	5 4 R H 1 1 0 0 0 0 0 0	+ 4 RBI 0 0 0 0 0 0	3 2B 0 0 0 0	0 3B 0 0 0	1 HR 0 0 0	32 TB 1 0 0	13 SO [2 3 0	2 BB 1 1 0 0	0 IBB 0 0 0	1 HBP 0 0 0	0 SH 0 0	0 SF 0 0 0	1 SB 0 0 0	0 CS G 0 0	DP 0 0 0	AVG .167 .000	24 PO 0 1	3 A 1 3	E 0 0	DP 0 0	-
Totals NAME J. TURNER, 3b H. KENDRICK, 2b H. ROBLES, p E. ENCARNACION, ph-1b	FT	8. A	0 6 B F 3 1 3 (0 0 (0 1 (0	5 4 R H D 0 D 0 D 0 D 1	+ 4 RBI _ 0 0 0 0 0 0 0	3 2B 0 0 0 0 1	0 3B 0 0 0	1 HR 0 0 0 0	32 TB 1 0 0 0	13 SO I 2 3 0 1	2 BB 1 1 0 0 0	0 IBB 0 0 0 0	1 HBP 0 0 0 0	0 SH 0 0 0	0 SF 0 0 0 0	1 SB 0 0 0 0	0 CS G 0 0 0	DP 0 0 0 0	AVG .167 .000	24 PO 0 1	3 A 1 3 0	E 0 0	DP 0 0	-
Totals NAME J. TURNER, 3b H. KENDRICK, 2b H. ROBLES, p E. ENCARNACION, ph-1b M. FORD, 1b		8. A	0 6 B F 3 1 3 0 0 0 1 0 4 0	5 4 R H 1 1 0 0 0 0 0 0 1 1 0 0	+ 4 IRBI 0 0 0 0 0 0 0 0	3 2B 0 0 0 0 0 1 0	0 3B 0 0 0 0 0	1 HR 0 0 0 0 0	32 TB 1 0 0 0 2	13 SO I 2 3 0 1 1	2 BB 1 1 0 0 0 0	0 IBB 0 0 0 0 0 0	1 HBP 0 0 0 0 0	0 SH 0 0 0 0	0 SF 0 0 0 0 0	1 SB 0 0 0 0 0 0	0 CS G 0 0 0 0 0	DP 0 0 0 0 0	AVG .167 .000	24 PO 0 1	3 A 1 3 0	E 0 0	DP 0 0	-
Totals NAME J. TURNER, 3b H. KENDRICK, 2b H. ROBLES, p E. ENCARNACION, ph-1b M. FORD, 1b J. QUINTANA, p		8. A	0 6 B F 3 1 3 0 0 0 1 0 4 0 0 0	R H 1 1 0 0 0 0 0 0 0 0 0 0 0 0 0 0	+ 4 RBI 0 0 0 0 0 0 0 0 0 0	3 2B 0 0 0 0 1 0 0	0 3B 0 0 0 0 0 0 0	1 HR 0 0 0 0 0 0	32 TB 1 0 0 0 2 0	13 SO I 2 3 0 1 1 0	2 BB 1 1 0 0 0 0 0	0 IBB 0 0 0 0 0 0 0	1 HBP 0 0 0 0 0 0 0	0 SH 0 0 0 0 0	0 SF 0 0 0 0 0 0	1 SB 0 0 0 0 0 0 0	0 CS G 0 0 0 0 0 0	DP 0 0 0 0 0	AVG .167 .000	24 PO 0 1	3 A 1 3 0	E 0 0	DP 0 0	-
Totals NAME J. TURNER, 3b H. KENDRICK, 2b H. ROBLES, p E. ENCARNACION, ph-1b M. FORD, 1b J. QUINTANA, p J. TOMLIN, p		8. A	0 6 B F 3 1 3 0 0 0 1 0 4 0 0 0	R H 1 1 0 0 0 0 0 0 0 0 0 0 0 0 0 0 0 0 0 0 0 0 0 0	+ 4 IRBI 0 0 0 0 0 0 0 0 0 0 0 0 2 2	3 2B 0 0 0 0 1 0 0 1	0 3B 0 0 0 0 0 0 0 0	1 HR 0 0 0 0 0 0 0 0	32 TB 1 0 0 2 0 0 0	13 SO 1 2 3 0 1 1 0 0	2 BB 1 1 0 0 0 0 0 0	0 IBB 0 0 0 0 0 0 0 0	1 HBP 0 0 0 0 0 0 0 0 0	0 SH 0 0 0 0 0 0	0 SF 0 0 0 0 0 0 0	1 SB 0 0 0 0 0 0 0 0	0 0 0 0 0 0 0 0 0 0 0	DP 0 0 0 0 0 0 0	AVG .167 .000 .000 .400	24 PO 0 1 1 6	3 A 1 3 0 0	E 0 0 0	DP 0 0 0	-
Totals NAME J. TURNER, 3b H. KENDRICK, 2b H. ROBLES, p E. ENCARNACION, ph-1b M. FORD, 1b J. QUINTANA, p J. TOMLIN, p J. MARTINEZ, If		8. A	0 6 B F 3 1 3 0 0 0 1 0 4 0 0 0 4 2	R H 1 1 0 0 0 0 0 0 0 0 0 0 0 0 0 0 0 0 0 0 0 0 0 0 0 0 0 0 1 0	+ 4 + RBI - 0 0 0 0 0 0 0 0 0 0 0 0 0 0 0	3 2B 0 0 0 0 1 0 0 1 0 1 0	0 3B 0 0 0 0 0 0 0 0 0 0 0	1 HR 0 0 0 0 0 0 0 0 0 1	32 TB 1 0 0 2 0 0 0 6	13 SO 1 2 3 0 1 1 0 0 0 0	2 BB 1 1 0 0 0 0 0 0 0 0	0 IBB 0 0 0 0 0 0 0 0 0	1 HBP 0 0 0 0 0 0 0 0 0 0	0 SH 0 0 0 0 0 0 0	0 SF 0 0 0 0 0 0 0 0 0	1 SB 0 0 0 0 0 0 0 0 0 0	0 0 0 0 0 0 0 0 0 0 0 0	DP 0 0 0 0 0 0 0 0	AVG .167 .000 .400 .300	24 PO 0 1 1 6	3 A 1 3 0 0	E 0 0 0	DP 0 0 0 0	-
Totals NAME J. TURNER, 3b H. KENDRICK, 2b H. ROBLES, p E. ENCARNACION, ph-1b M. FORD, 1b J. QUINTANA, p J. TOMLIN, p J. MARTINEZ, If E. THAMES, rf		8. A	0 6 B F 3 1 3 0 0 0 1 0 4 0 0 0 0 0 4 2 1 1	R H 1 1 0 0 0 0 0 0 0 0 0 0 0 0 0 0 0 0 0 0 0 0 0 0 0 0 0 0 0 0	+ 4 IRBI 0 0 0 0 0 0 0 0 0 0 0 0 0	3 2B 0 0 0 0 1 0 0 1 0 0	0 3B 0 0 0 0 0 0 0 0 0 0 0	1 HR 0 0 0 0 0 0 0 0 1 0	32 TB 1 0 0 0 2 0 0 0 6 0	13 SO 1 2 3 0 1 1 1 0 0 0 0 0	2 BB 1 0 0 0 0 0 0 0 1	0 IBB 0 0 0 0 0 0 0 0 0 0 0 0	1 HBP 0 0 0 0 0 0 0 0 0 1	0 SH 0 0 0 0 0 0 0 0	0 SF 0 0 0 0 0 0 0 0 0 0 0	1 SB 0 0 0 0 0 0 0 0 0 0 0	0 0 0 0 0 0 0 0 0 0 0 0 0 0	DP 0 0 0 0 0 0 0 0 0	AVG .167 .000 .400 .300 .250	24 PO 0 1 1 6 1 2	3 A 1 3 0 0 0	E 0 0 0 0	DP 0 0 0 0	-
Totals NAME J. TURNER, 3b H. KENDRICK, 2b H. ROBLES, p E. ENCARNACION, ph-1b M. FORD, 1b J. QUINTANA, p J. TOMLIN, p J. MARTINEZ, If E. THAMES, rf J. BRUCE, rf		8. A	0 6 B F 3 1 3 0 0 0 1 0 4 0 0 0 0 0 4 2 1 1 1 0	R H 11 1 1 1 0 0 0 0 0 0 0 0 0 0 0 0 0 0 0 0 0 0 0 0 0 0 0 0 0 0 0	IRBJ 0	3 2B 0 0 0 1 0 0 1 0 0 0 0	0 3B 0 0 0 0 0 0 0 0 0 0 0 0	1 HR 0 0 0 0 0 0 0 0 1 0 0	32 TB 1 0 0 2 0 0 0 6 0 0 0	13 SO 1 2 3 0 1 1 0 0 0 0 0 0	2 BB 1 0 0 0 0 0 0 0 0 1 0	0 IBB 0 0 0 0 0 0 0 0 0 0 0 0	1 HBP 0 0 0 0 0 0 0 0 0 0 0 1 0	0 SH 0 0 0 0 0 0 0 0 0 0 0 0	0 SF 0 0 0 0 0 0 0 0 0 0 0 0	1 SB 0 0 0 0 0 0 0 0 0 0 0 0 0	0 CS G 0 0 0 0 0 0 0 0 0 0 0 0 0	DP 0 0 0 0 0 0 0 0 0 0 0	AVG .167 .000 .400 .300 .250 .333	24 PO 1 1 6 1 2 0	3 A 1 3 0 0 0 0 0 0 0	E 0 0 0 0 0 0 0 0	DP 0 0 0 0 0 0 0 0	-
Totals NAME J. TURNER, 3b H. KENDRICK, 2b H. ROBLES, p E. ENCARNACION, ph-1b M. FORD, 1b J. QUINTANA, p J. TOMLIN, p J. MARTINEZ, If E. THAMES, rf J. BRUCE, rf A. DICKERSON, cf		8. A	0 6 B F 3 1 3 0 0 0 1 0 4 0 0 0 4 2 1 1 1 0 3 0	R H 11 1 100 0	IRBI - 0 - 0 0 0 0 0 0 0 0 0 0 0 0 0 0 0 0 0 0 0 0 0 0 0 0 0 0 0 0 0 0 0 2 2	3 2B 0 0 0 0 0 0 1 0 0 0 1 0 0 0 1	0 3B 0 0 0 0 0 0 0 0 0 0 0 0 0 0	1 HR 0 0 0 0 0 0 0 0 1 0 0 0 0	32 TB 1 0 0 2 0 0 0 6 0 0 0 0 0 0	13 2 3 0 1 1 0 0 0 0 0 0 2	2 BB 1 0 0 0 0 0 0 0 0 1 0 0 0	0 IBB 0 0 0 0 0 0 0 0 0 0 0 0 0 0 0	1 HBP 0 0 0 0 0 0 0 0 0 0 1 0 0 0	0 SH 0 0 0 0 0 0 0 0 0 0 0 0 0	0 SF 0 0 0 0 0 0 0 0 0 0 0 0 0 0	1 SB 0 0 0 0 0 0 0 0 0 0 0 0 0 0 0	0 0 0 0 0 0 0 0 0 0 0 0 0 0 0 0 0 0	DP 0 0 0 0 0 0 0 0 0 0 0 0	AVG .167 .000 .400 .300 .250 .333 .286	24 PO 1 1 6 1 2 0 5	3 A 1 3 0 0 0 0 0 0 0 0	E 0 0 0 0 0 0 0 0 0 0 0	DP 0 0 0 0 0 0 0 0 0	-
Totals NAME J. TURNER, 3b H. KENDRICK, 2b H. ROBLES, p E. ENCARNACION, ph-1b M. FORD, 1b J. QUINTANA, p J. TOMLIN, p J. TOMLIN, p J. MARTINEZ, If E. THAMES, rf J. BRUCE, rf A. DICKERSON, cf A. SIMMONS, ss		8A	0 6 B F 3 1 3 0 0 0 4 0 0 0 4 2 1 0 3 0 3 0 3 0	R H 1 1	IRBI IRBI 0	3 2B 0 0 0 0 0 1 0 0 0 1 0 0 0 1 0 0	0 3B 0 0 0 0 0 0 0 0 0 0 0 0 0 0 0 0	1 HR 0 0 0 0 0 0 0 0 0 1 0 0 0 0 0 0	32 TB 1 0 0 2 0 0 0 6 0 0 0 0 3	13 SO 1 2 3 0 1 1 1 0 0 0 0 0 0 2 0	2 BB 1 0 0 0 0 0 0 0 0 0 0 0 0 0 0 0 0 0 0 0	0 IBB 0 0 0 0 0 0 0 0 0 0 0 0 0 0 0 0 0	1 HBP 0 0 0 0 0 0 0 0 1 0 0 0 0 0 0 0 0 0 0 0 0 0	0 SH 0 0 0 0 0 0 0 0 0 0 0 0 0 0	0 SF 0 0 0 0 0 0 0 0 0 0 0 0 0 0 0 0 0	1 SB 0 0 0 0 0 0 0 0 0 0 0 0 0 1	0 CS G 0 0 0 0 0 0 0 0 0 0 1	DP 0 0 0 0 0 0 0 0 0 0 0 0 0 0	AVG .167 .000 .400 - .300 .250 .333 .286 .300	24 PO 0 1 1 6 1 2 0 5 3	3 A 1 3 0 0 0 0 0 0 0 0 2	E 0 0 0 0 0 0 0 0 0 0 0 0 0	DP 0 0 0 0 0 0 0 0 0 0 0	PB
Totals NAME J. TURNER, 3b H. KENDRICK, 2b H. ROBLES, p E. ENCARNACION, ph-1b M. FORD, 1b J. QUINTANA, p J. TOMLIN, p J. MARTINEZ, If E. THAMES, rf J. BRUCE, rf A. DICKERSON, cf A. SIMMONS, ss A. AVILA, c M. GONZALES, p		8A	0 6 B F 3 1 3 0 0 0 0 1 0 0 0 0 0 0 0 0 0 0 0 0 1 1 1 1 1 1 1 0 3 0 3 0	R H 1 1 1 1 0 0 0 0 0 0 0 0 0 0 0 0 0 0 0 0 0 0 0 0 0 0 0 0 0 0 0 0 0 0 0 0 0	IRBI IRBI 0	3 2B 0 0 0 0 0 1 0 0 0 1 0 0 0 0 0 0	0 3B 0 0 0 0 0 0 0 0 0 0 0 0 0 0 0 0 0 0	1 HR 0 0 0 0 0 0 0 0 0 0 0 0 0 0 0 0 0 0	32 TB 1 0 0 2 0 0 0 6 0 0 0 3 0 0 3 0	13 SO I 2 3 0 1 1 1 0 0 0 0 0 0 2 0 2	2 BB 1 0 0 0 0 0 0 0 0 0 0 0 0 0 0 0 0 0 0 0	0 IBB 0 0 0 0 0 0 0 0 0 0 0 0 0 0 0 0 0	1 HBP 0 0 0 0 0 0 0 0 0 0 1 0 0 0 0 0 0	0 SH 0 0 0 0 0 0 0 0 0 0 0 0 0 0 0 0	0 SF 0 0 0 0 0 0 0 0 0 0 0 0 0 0 0 0 0 0	1 SB 0 0 0 0 0 0 0 0 0 0 0 0 0 0 0 1 0	0 CS G 0 0 0 0 0 0 0 0 0 0 0 0 1 0	DP 0 0 0 0 0 0 0 0 0 0 0 0 0 0 0	AVG .167 .000 .400 - .300 .250 .333 .286 .300 .000	24 PO 0 1 1 6 1 2 0 5 3	3 A 1 3 0 0 0 0 0 0 0 0 2	E 0 0 0 0 0 0 0 0 0 0 0 0 0	DP 0 0 0 0 0 0 0 0 0 0 0	PB
Totals NAME J. TURNER, 3b H. KENDRICK, 2b H. ROBLES, p E. ENCARNACION, ph-1b M. FORD, 1b J. QUINTANA, p J. TOMLIN, p J. MARTINEZ, If E. THAMES, rf J. BRUCE, rf A. DICKERSON, cf A. SIMMONS, ss A. AVILA, c M. GONZALES, p A. MCCUTCHEN, ph		8A	0 6 B F 3 1 3 0 0 <td>R H 1 1 1 1 0 0 0 0 0 0 0 0 0 0 0 0 0 0 0 0 0 0 0 0 0 0 0 0 0 0 0 0 0 0 0 0 0</td> <td>IRBI IRBI 0</td> <td>3 2B 0 0 0 0 0 0 1 0 0 0 0 1 0 0 0 0 0 0 0</td> <td>0 3B 0 0 0 0 0 0 0 0 0 0 0 0 0 0 0 0 0 0</td> <td>1 HR 0 0 0 0 0 0 0 0 0 0 0 0 0 0 0 0 0 0</td> <td>32 TB 1 0 0 2 0 0 0 6 0 0 0 0 3 0 0 0 3 0 0</td> <td>13 SO I 2 3 0 1 1 0 0 0 0 0 2 1 1 0 1 1 0 0 0 0 2 1 1 1 0 0 0 0 1 1 1 0 0 0 1 1 1 0 0 0 1 1 1 1 0 0 0 0 1 1 1 1 1 1 1 1 1 1 1 1 1</td> <td>2 BB 1 0 0 0 0 0 0 0 0 0 0 0 0 0 0 0 0 0 0 0</td> <td>0 1BB 0 0 0 0 0 0 0 0 0 0 0 0 0</td> <td>1 0 0 0 0 0 0 0 0 0 0 0 0 1 0 0 0 0 0 0</td> <td>0 SH 0 0 0 0 0 0 0 0 0 0 0 0 0 0 0 0 0 0</td> <td>0 SF 0 0 0 0 0 0 0 0 0 0 0 0 0 0 0 0 0 0</td> <td>1 SB 0 0 0 0 0 0 0 0 0 0 0 0 0 0 0 0 0 0</td> <td>0 0 0 0 0 0 0 0 0 0 0 0 0 0 0 0 0 0 0</td> <td>DP 0 0 0 0 0 0 0 0 0 0 0 0 0 0 0 0 0 0 0</td> <td>AVG .167 .000 .400 .300 .250 .333 .286 .300 .000 .000</td> <td>24 PO 1 1 6 1 2 0 5 3 7</td> <td>3 A 1 3 0 0 0 0 0 0 0 0 2 0</td> <td>E 0 0 0 0 0 0 0 0 0 0 0 0</td> <td>DP 0 0 0 0 0 0 0 0 0 0 0 0</td> <td>PB</td>	R H 1 1 1 1 0 0 0 0 0 0 0 0 0 0 0 0 0 0 0 0 0 0 0 0 0 0 0 0 0 0 0 0 0 0 0 0 0	IRBI IRBI 0	3 2B 0 0 0 0 0 0 1 0 0 0 0 1 0 0 0 0 0 0 0	0 3B 0 0 0 0 0 0 0 0 0 0 0 0 0 0 0 0 0 0	1 HR 0 0 0 0 0 0 0 0 0 0 0 0 0 0 0 0 0 0	32 TB 1 0 0 2 0 0 0 6 0 0 0 0 3 0 0 0 3 0 0	13 SO I 2 3 0 1 1 0 0 0 0 0 2 1 1 0 1 1 0 0 0 0 2 1 1 1 0 0 0 0 1 1 1 0 0 0 1 1 1 0 0 0 1 1 1 1 0 0 0 0 1 1 1 1 1 1 1 1 1 1 1 1 1	2 BB 1 0 0 0 0 0 0 0 0 0 0 0 0 0 0 0 0 0 0 0	0 1BB 0 0 0 0 0 0 0 0 0 0 0 0 0	1 0 0 0 0 0 0 0 0 0 0 0 0 1 0 0 0 0 0 0	0 SH 0 0 0 0 0 0 0 0 0 0 0 0 0 0 0 0 0 0	0 SF 0 0 0 0 0 0 0 0 0 0 0 0 0 0 0 0 0 0	1 SB 0 0 0 0 0 0 0 0 0 0 0 0 0 0 0 0 0 0	0 0 0 0 0 0 0 0 0 0 0 0 0 0 0 0 0 0 0	DP 0 0 0 0 0 0 0 0 0 0 0 0 0 0 0 0 0 0 0	AVG .167 .000 .400 .300 .250 .333 .286 .300 .000 .000	24 PO 1 1 6 1 2 0 5 3 7	3 A 1 3 0 0 0 0 0 0 0 0 2 0	E 0 0 0 0 0 0 0 0 0 0 0 0	DP 0 0 0 0 0 0 0 0 0 0 0 0	PB
Totals NAME J. TURNER, 3b H. KENDRICK, 2b H. ROBLES, p E. ENCARNACION, ph-1b M. FORD, 1b J. QUINTANA, p J. TOMLIN, p J. MARTINEZ, If E. THAMES, rf J. BRUCE, rf A. DICKERSON, cf A. SIMMONS, ss A. AVILA, c M. GONZALES, p		8A	0 6 B F 3 1 3 0 0 0 1 0 0 0 0 0 0 0 1 1 1 1 1 1 1 1 1 1 1 1 1 1 1 1 1 1 1 1	R H R H I 1	IRBI IRBI 0	3 2B 0 0 0 0 0 1 0 0 0 0 0 0 0 0 0 0 0 0 0	0 3B 0 0 0 0 0 0 0 0 0 0 0 0 0 0 0 0 0 0	1 HR 0 0 0 0 0 0 0 0 0 0 0 0 0 0 0 0 0 0	32 TB 1 0 0 0 2 0 0 0 6 0 0 0 0 0 0 3 0 0 0 0 0 0 0 0 0	13 SO I 2 3 0 1 1 0 0 0 0 0 0 0 2 0 2 1 1 0 0 0 0 0 0 0 0 0 0 0 0 0	2 BB 1 0 0 0 0 0 0 0 0 0 0 0 0 0 0 0 0 0 0 0	0 1BB 0 0 0 0 0 0 0 0 0 0 0 0 0	1 HBP 0 0 0 0 0 0 0 0 0 0 0 0 0 0 0 0 0 0 0	0 SH 0 0 0 0 0 0 0 0 0 0 0 0 0 0 0 0 0 0	0 SF 0 0 0 0 0 0 0 0 0 0 0 0 0 0 0 0 0 0	1 SB 0 0 0 0 0 0 0 0 0 0 0 0 0 0 0 0 0 0	0 CS G 0 0 0 0 0 0 0 0 0 0 0 0 0	DP 0 0 0 0 0 0 0 0 0 0 0 0 0 0 0 0 0 0 0	AVG .167 .000 .400 .300 .250 .333 .286 .300 .000 .000	24 PO 1 1 6 1 2 0 5 3 7 0	3 A 1 3 0 0 0 0 0 0 0 0 0 0 0 0 0 0 0 0 0 0	E 0 0 0 0 0 0 0 0 0 0 0 0 0 0 0 0 0	DP 0 0 0 0 0 0 0 0 0 0 0 0 0 0 0 0	PB
Totals NAME J. TURNER, 3b H. KENDRICK, 2b H. ROBLES, p E. ENCARNACION, ph-1b M. FORD, 1b J. QUINTANA, p J. TOMLIN, p J. MARTINEZ, If E. THAMES, rf J. BRUCE, rf A. DICKERSON, cf A. SIMMONS, ss A. AVILA, c M. GONZALES, p A. McCUTCHEN, ph B. DOZIER, 2b Totals	Ι	8. A	0 6 B F 3 1 3 1 3 1 3 1 3 1 4 0 0 0 0 0 0 0 0 0 0 0 0 0 0 0	R H 1 1 0 0	+ 4 IRBI 0 0 0 0 0 0 0 0 0 0 0 0 0 0 0 0 0 0 0 0 0 0 0 0 0 0 0 0 0 0 0 0 0 0 0 0 0 0 0	3 2B 0 0 0 0 1 0 0 0 0 0 0 0 0 0 0 0 0 0 0	0 3B 0 0 0 0 0 0 0 0 0 0 0 0 0 0 0 0 0 0	1 HR 0 0 0 0 0 0 0 0 0 0 0 0 0 0 0 0 0 0	32 TB 1 0 0 0 2 0 0 0 0 0 0 0 0 0 0 0 0 0 0 0	13 SO I 2 3 0 1 1 0 0 0 0 0 0 0 0 0 0 0 1 1 0 0 1 1 0 0 0 0 1 1 1 0 0 0 1 1 1 0 0 0 1 1 1 0 0 0 0 0 0 0 0 0 0 0 0 0	2 BB 1 1 0 0 0 0 0 0 0 0 0 0 0 0 0	0 IBB 0 0 0 0 0 0 0 0 0 0 0 0 0 0 0 0 0	1 HBP 0 0 0 0 0 0 0 0 0 0 0 0 0 0 0 0 0 0 0	0 SH 0 0 0 0 0 0 0 0 0 0 0 0 0 0 0 0 0 0	0 SF 0 0 0 0 0 0 0 0 0 0 0 0 0 0 0 0 0 0	1 SB 0 0 0 0 0 0 0 0 0 0 0 0 0	CS G 0 0 0 0 0 0 0 0 0 0 0 0 0 0 0 0 0 0 0 0 0 0 0 0 1 0 0 0 0 1	DP 0 0 0 0 0 0 0 0 0 0 0 0 0 0 0 0 0 0 0	AVG .167 .000 .400 .300 .250 .333 .286 .300 .000 .000 .000 .000	24 PO 1 1 6 1 2 0 5 3 7 0	3 A 1 3 0 0 0 0 0 0 0 0 0 0 0 0 0 0 0 0 0 0	E 0 0 0 0 0 0 0 0 0 0 0 0 0 0 0 0 0	DP 0 0 0 0 0 0 0 0 0 0 0 0 0 0 0 0	PB
Totals NAME J. TURNER, 3b H. KENDRICK, 2b H. ROBLES, p E. ENCARNACION, ph-1b M. FORD, 1b J. QUINTANA, p J. TOMLIN, p J. MARTINEZ, If E. THAMES, rf J. BRUCE, rf A. DICKERSON, cf A. DICKERSON, cf A. SIMMONS, ss A. AVILA, c M. GONZALES, p A. MCCUTCHEN, ph B. DOZIER, 2b Totals NAME		8. A 	0 0 0 0 0 0 0 0 0 0 0 0 0 0 0 0 0 0 0	R H 1 1 1 1 0 0 0	+ 4 IRBI 0 0 0	3 2B 0 0 0 0 1 0 0 0 0 0 0 0 0 0 0 0 0 0 0	0 3B 0 0 0 0 0 0 0 0 0 0 0 0 0 0 0 0 0 0	1 HR 0 0 0 0 0 0 0 0 0 0 0 0 0 0 0 0 0 0	32 TB 1 0 0 0 2 0 0 0 0 0 0 0 0 0 0 0 0 0 0 0	13 SO I 2 3 0 1 1 0 0 0 0 0 0 0 0 0 0 0 1 1 0 0 0 0 1 1 0 0 0 0 0 1 1 0 0 0 0 0 0 0 0 0 0 0 0 0	2 BB 1 1 0 0 0 0 0 0 0 0 0 0 0 0 0	0 IBB 0 0 0 0 0 0 0 0 0 0 0 0 0 0 0 0 0	1 HBP 0 0 0 0 0 0 0 0 0 0 0 0 0 0 0 0 0 0 0	0 SH 0 0 0 0 0 0 0 0 0 0 0 0 0 0 0 0 0 0	0 SF 0 0 0 0 0 0 0 0 0 0 0 0 0 0 0 0 0 0	1 SB 0 0 0 0 0 0 0 0 0 0 0 0 0 0 0 0 0 0	CS G 0 0	DP 0 0 0 0 0 0 0 0 0 0 0 0 0 0 0 0 0 0 0	AVG .167 .000 .400 .300 .250 .333 .286 .300 .000 .000 .000 .000 .000	24 PO 0 1 1 6 1 2 0 5 3 7 7 0 1	3 A 1 3 0 0 0 0 0 0 0 0 0 0 0 1	E 0 0 0 0 0 0 0 0 0 0 0 0 0 0 0	DP 0 0 0 0 0 0 0 0 0 0 0 0 0	PB
Totals NAME J. TURNER, 3b H. KENDRICK, 2b H. ROBLES, p E. ENCARNACION, ph-1b M. FORD, 1b J. QUINTANA, p J. TOMLIN, p J. TOMLIN, p J. MARTINEZ, If E. THAMES, rf J. BRUCE, rf A. DICKERSON, cf A. SIMMONS, ss A. AVILA, c M. GONZALES, p A. MCCUTCHEN, ph B. DOZIER, 2b Totals NAME M. GONZALES, W, 1-0	Ι	8. A <u><u><u><u></u></u><u><u></u><u></u><u><u></u><u></u><u></u><u><u></u><u></u><u></u><u></u><u></u><u></u><u></u><u></u><u></u></u></u></u></u></u>	0 0 0 0 0 0 0 0 0 0 0 0 0 0 0 0 0 0 0	R H F L 1 1 J C 0	H 4 HRBI 0 0 0	3 2B 0 0 0 0 1 0 0 0 0 0 0 0 0 0 0 0 0 0 0	0 3B 0 0 0 0 0 0 0 0 0 0 0 0 0 0 0 0 0 0	1 HR 0 0 0 0 0 0 0 0 0 0 0 0 0 0 0 0 0 0	32 TB 1 0 0 0 0 0 0 0 0 0 0 0 0 0	13 SO 8 2 3 0 1 1 0 0 0 0 2 1 1 0 0 2 1 1 0 0 1 1 1 0 0 0 0 0 1 1 1 0 0 0 1 1 1 0 0 0 0 1 1 1 0 0 0 0 0 0 0 0 0 0 0 0 0	2 BB 1 0 0 0 0 0 0 0 0 0 0 0 0 0	0 IBB 0 0 0 0 0 0 0 0 0 0 0 0 0	1 HBP 0 0 0 0 0 0 0 0 0 0 0 0 0 0 0 0 0 0 0	0 SH 0 0 0 0 0 0 0 0 0 0 0 0 0	0 SF 0 0 0 0 0 0 0 0 0 0 0 0 0 0 0 0 0 0	1 SB 0 0 0 0 0 0 0 0 0 0 0 0 0 0 0 0 0 0	CS G 0 0 0 0 0 0 0 0 0 0 0 0 0 0 0 0 0 0 1 0 0 0 1 0 0 0 0 0	DP 0 0 0 0 0 0 0 0 0 0 0 0 0 0 0 0 0 0 0	AVG .167 .000 .400 .300 .250 .333 .286 .300 .000 .000 .000 .000 .000 .000	24 PO 0 1 1 6 1 2 0 5 3 7 0 1 1 0 5 3 7 0 1 0 1 0 0 0 0 0 0 0 0 0 0 0 0 0	3 A 1 3 0 0 0 0 0 0 0 0 0 0 1 2 0 0 1	E 0 0 0 0 0 0 0 0 0 0 0 0 0 0 0 0 0 0 0	DP 0 0 0 0 0 0 0 0 0 0 0 0 0 0 0 0 0	PB
Totals NAME J. TURNER, 3b H. KENDRICK, 2b H. ROBLES, p E. ENCARNACION, ph-1b M. FORD, 1b J. QUINTANA, p J. TOMLIN, p J. TOMLIN, p J. TOMLIN, p J. MARTINEZ, If E. THAMES, rf J. BRUCE, rf A. DICKERSON, cf A. SIMMONS, ss A. AVILA, c M. GONZALES, p A. MCCUTCHEN, ph B. DOZIER, 2b Totals NAME M. GONZALES, W, 1-0 H. ROBLES, SOP H, 1	I	8. A A 	0 0 0 0 0 0 0 0 0 0 0 0 0 0 0 0 0 0 0	R H F L 1 1 D C 0	H 4 H RBI 0 0 0 0 0 0 0 0 0 0 0 0 0 0 0 0 0 0 0 0 0 0 0 0 0 0 0 0 0 0 0 0 0 0 0 0 0 0	3 2B 0 0 0 0 0 0 0 0 0 0 0 0 0 0 0 0 0 0	0 3B 0 0 0 0 0 0 0 0 0 0 0 0 0 0 0 0 0 0	1 HR 0 0 0 0 0 0 0 0 0 0 0 0 0 0 0 0 0 0	32 TB 1 0 0 0 2 0 0 0 0 0 0 0 0 0 0 0 0 0	13 SO I 2 3 0 1 1 0 0 0 0 0 0 0 0 2 1 1 0 1 1 0 1 1 0 0 1 1 1 0 0 0 0 0 1 1 1 0 0 0 0 0 0 0 0 0 0 0 0 0	2 BB 1 0 0 0 0 0 0 0 0 0 0 0 0 0	0 IBB 0 0 0 0 0 0 0 0 0 0 0 0 0	1 HBP 0 0 0 0 0 0 0 0 0 0 0 0 0 0 0 0 0 0 0	0 SH 0 0 0 0 0 0 0 0 0 0 0 0 0	0 SF 0 0 0 0 0 0 0 0 0 0 0 0 0 0 0 0 0 0	1 SB 0 0 0 0 0 0 0 0 0 0 0 0 0	CS G 0 0 0 0 0 0 0 0 0 0 0 0 0 0 0 0 0 0 0 0 0 0 0 0 0 0 0 0 0 0 0 0	DP 0 0 0 0 0 0 0 0 0 0 0 0 0 0 0 0 0 0 0	AVG .167 .000 .400 .250 .333 .286 .300 .000 .000 .000 .000 .000	24 PO 0 1 1 6 1 2 0 5 3 7 0 1 1 0 0 0 0 0	3 A 1 3 0 0 0 0 0 0 0 0 0 0 0 0 1 2 0	E 0 0 0 0 0 0 0 0 0 0 0 0 0 0 0 0 0 0 0		PB
Totals NAME J. TURNER, 3b H. KENDRICK, 2b H. ROBLES, p E. ENCARNACION, ph-1b M. FORD, 1b J. QUINTANA, p J. TOMLIN, p J. MARTINEZ, If E. THAMES, rf J. BRUCE, rf A. DICKERSON, cf A. SIMMONS, ss A. AVILA, c M. GONZALES, p A. MCCUTCHEN, ph B. DOZIER, 2b Totals NAME M. GONZALES, W, 1-0 H. ROBLES, SOP H, 1 J. QUINTANA	Ι	8. A <u>A</u> A 	0 6 6 F F F F F F F F F F F F F F F F F	R H Fill 1 1	IRBI IRBI 0	3 2B 0 0 0 0 0 0 0 0 0 0 0 0 0 0 0 0 0 0	3B 0 0 0 0 0 0 0 0 0 0 0 0 0 0 0 0 0 0 0	1 HR 0 0 0 0 0 0 0 0 0 0 0 0 0 0 0 0 0 0	32 TB 1 0 0 0 0 0 0 0 0 0 0 0 0 0	13 SO I 2 3 0 1 1 0 0 0 0 0 2 0 0 2 1 1 0 1 3 SO I 4 2 1 1 0 0 0 0 1 1 1 0 0 0 0 0 0 0 0 0 0 0 0 0	2 BB 1 1 0 0 0 0 0 0 0 0 0 0 0 0 0	0 IBB 0 0 0 0 0 0 0 0 0 0 0 0 0	1 HBP 0 0 0 0 0 0 0 0 0 0 0 0 0 0 0 0 0 0 0	0 SH 0 0 0 0 0 0 0 0 0 0 0 0 0	0 SF 0 0 0 0 0 0 0 0 0 0 0 0 0 0 0 0 0 0	1 SB 0 0 0 0 0 0 0 0 0 0 0 0 0	CS G 0 0 0 0 0 0 0 0 0 0 0 0 0 0 0 0 0 0 1 0 0 0 0 0 0 0 0 0	DP 0 0 0 0 0 0 0 0 0 0 0 0 0 0 0 0 0 0 0	AVG .167 .000 .400 .250 .333 .286 .300 .000 .000 .000 .000 .000 .000 .00	24 PO 0 1 1 6 1 2 0 5 3 7 0 1 1 0 0 0 0 0 0 0 0 0 0 0 0 0	3 A 1 3 0 0 0 0 0 0 0 0 0 0 1 2 0 0 1 2 0 0 0 0 0 0 0 0 0 0 0 0 0	E 0 0 0 0 0 0 0 0 0 0 0 0 0 0 0 0 0 0 0		PB
Totals NAME J. TURNER, 3b H. KENDRICK, 2b H. ROBLES, p E. ENCARNACION, ph-1b M. FORD, 1b J. QUINTANA, p J. TOMLIN, p J. TOMLIN, p J. TOMLIN, p J. MARTINEZ, If E. THAMES, rf J. BRUCE, rf A. DICKERSON, cf A. SIMMONS, ss A. AVILA, c M. GONZALES, p A. MCCUTCHEN, ph B. DOZIER, 2b Totals NAME M. GONZALES, W, 1-0 H. ROBLES, SOP H, 1	I	8. A <u>A</u> A 	0 6 B F 3 1 3 0 0 0 0 0 0 0 0 0 0 0 0 0 0 0	R H Final 0 0 0 0 0 0 0 0 0 0 0 0 0 0 0 0 0 0 0 0 0 0 0 0 0 0 0 0 0 0 0 0 0 0 0 0 0 0 0 0 0 0	HRBI IRBI 0	3 2B 0 0 0 0 1 1 0 0 0 0 0 0 0 0 0 0 0 0 0	0 3B 0 0 0 0 0 0 0 0 0 0 0 0 0 0 0 0 0 0	1 HR 0 0 0 0 0 0 0 0 0 0 0 0 0 0 0 0 0 0	32 TB 1 0 0 0 2 0 0 0 0 0 0 0 0 0 0 0 0 0	13 SO I 2 3 0 1 1 0 0 0 0 0 0 0 0 2 1 1 0 1 1 0 1 1 0 0 1 1 1 0 0 0 0 0 1 1 1 0 0 0 0 0 0 0 0 0 0 0 0 0	2 BB 1 0 0 0 0 0 0 0 0 0 0 0 0 0	0 IBB 0 0 0 0 0 0 0 0 0 0 0 0 0	1 HBP 0 0 0 0 0 0 0 0 0 0 0 0 0 0 0 0 0 0 0	0 SH 0 0 0 0 0 0 0 0 0 0 0 0 0	0 SF 0 0 0 0 0 0 0 0 0 0 0 0 0 0 0 0 0 0	1 SB 0 0 0 0 0 0 0 0 0 0 0 0 0	CS G 0 0 0 0 0 0 0 0 0 0 0 0 0 0 0 0 0 0 0 0 0 0 0 0 0 0 0 0 0 0 0 0	DP 0 0 0 0 0 0 0 0 0 0 0 0 0 0 0 0 0 0 0	AVG .167 .000 .400 .250 .333 .286 .300 .000 .000 .000 .000 .000	24 PO 0 1 1 6 1 2 0 5 3 7 0 1 1 0 0 0 0 0	3 A 1 3 0 0 0 0 0 0 0 0 0 0 0 0 1 2 0	E 0 0 0 0 0 0 0 0 0 0 0 0 0 0 0 0 0 0 0		PB



Game Three A quartet of Eagle hurlers combine to shutout the Braves JD Martinez homers to in 2 runs while Andrelton Simmons drives home the other pair for Newark

Team		1 2	3	4	5	e	5	7	8	9		R			E		LOB	D	D			No.	- 1051	-
Beacon Braves		2 0	0	0	0	(0	0	0		2			0	-	5		1					
Newark Eagles		0 0	0	1	0	Č		0	0	o		1		3	0		2		0					
				-			1		~~~	101		243		<u>و</u>	.5		-							
									raves			_												
NAME	FT	A		-		<u>2B</u>						2000					CS G		AVG	PO	<u>A</u>		DP	PB
S. MARTE, cf			4 1	1	1	0	0	1	4	0	0	0	0	0	0	0	0	0	.235	2	0	0	0	
E. SOGARD, 2b			4 1	1	0	0	0	0	1	1	0	0	0	0	0	0	0	0	.154	0	1	0	0	
N. ARENADO, 3b			4 0		0	0	0	0	1	1	0	0	0	0	0	0	0	0	.313	0	2	0	0	
M. BRANTLEY, If			4 0		0	0	0	0	1	1	0	0	0	0	0	0	0	0	.214	4	0	0	0	
P. GOLDSCHMIDT, 1b			3 0		1	0	0	0	0	2	0	0	0	0	1	0	0	0	.333	9	0	0	1	
R. LAUREANO, rf			4 0		0	1	0	0	2	1	0	0	0	0	0	0	0	0	.133	1	0	0	0	
J. SEGURA, ss			2 0	0	0	0	0	0	0	0	1	0	0	0	0	0	0	0	.091	1	1	0	1	
J. HEYWARD, ph			1 0		0	0	0	0	0	0	0	0	0	0	0	0	0	0	.000	0	0	0	0	
L. HENDRIKS, p			0 0	0	0	0	0	0	0	0	0	0	0	0	0	0	0	0	201	10	~	•	-	~
R. PEREZ, c			3 0		0	0	0	0	0	2	0	0	0	0	0	0	0	0	.364	10	0	0	0	0
G. COLE, p			2 0		0	0	0	0	1	1	0	0	0	0	0	0	0	0	.333		2	-	1	
J. REDDICK, ph			1 0		0	0	0	0	0	0	0	0	0	0	0	0	0	0	.000	0	0	0	0	
R. PRESSLY, p			0 0		0	0	0	0	0	0	0	0	0	0	0	0	0	0	-	-		•	~	
A. HECHAVARRIA, ss			0 0		0	0	0	0	0	0	0	0	0	0	0	0	0	0	.000	0	0	0	0	
Totals		3.	2 2	6	2	1	0	1	10	9	1	0	0	0	1	0	0	0						
NAME	FT	G SC I			ER	2B	3B	HR	BF	SO	BB	IBB	HB	SH	SF	WP	BK	IR	ERA					
G. COLE, W, 1-0		69 6.	0 2	1	1	0	0	1	20	6	1	0	0	0	0	0	0	0	1.64	0	1	0	0	
R. PRESSLY, SOP H, 2		2.	0 0	0	0	0	0	0	6	3	0	0	0	0	0	0	0	0	2.70	0	0	0	0	
L. HENDRIKS, SOP S, 1		1.		-	0	1	0	0	4	0	0	0	0	0	0	0	0	0	.00	0	0	0	0	
Totals		9.	0 3	1	1	1	0	1	30	9	1	0	0	0	0	0	0	0		27	5	0	1	0
eacon braves at Newark Eagles) e	25 1
									agles															^
NAME	FT	A			RBI		3B									_	CS G		AVG	PO	A		DP	PB
J. TURNER, 3b			4 0		0	1	0	0	2	1	0	0	0	0	0	0	0	0	.188	0	1	0	0	
H. KENDRICK, 2b			4 0		0	0	0	0	0	1	0	0	0	0	0	0	0	0	.000	0	2	0	0	
M. FORD, 1b			4 1	1	1	0	0	1	4	2	0	0	0	0	0	0	0	0	.333	4	0	0	0	
H. PENCE, rf			3 0		0	0	0	0	0	1	0	0	0	0	0	0	0	0	.000	0	0	0	0	
J. MARTINEZ, If			3 0		0	0	0	0	1	1	0	0	0	0	0	0	0	0	.308	4	0	0	0	
A. DICKERSON, cf			2 0	0	0	0	0	0	0	0	0	0	0	0	0	0	0	0	.222	3	0	0	0	
H. WOOD, p			0 0		0	0	0	0	0	0	0	0	0	0	0	0	0	0	-	-		~	~	
E. THAMES, ph			1 0	1 1 1 1	0	0	0	0	0	0	0	0	0	0	0	0	0	0	.200	0	0	0	0	
W. HARRIS, p			0 0	-	0	0	0	0	0	0	0	0	0	0	0	0	0	0	-		-	-		- 1
A. SIMMONS, ss			3 0		0	0	0	0	0	0	0	0	0	0	0	0	0	0	.231	3	2	0	0	
A. AVILA, c			3 0	-	0	0	0	0	0	2	0	0	0	0	0	0	0	0	.000	10	0	0	0	0
J. VERLANDER, p			1 0	1.	0	0	0	0	0	1	0	0	0	0	0	0	0	0	.000	-		1		
A. McCUTCHEN, cf		2	1 0	0		0	0	0	0	0	1	0	0	0	0	0	0	0	.000	3	0	0	0	
Totals		5.5	9 1	3	1	1	0	1	/	9	1	0	0	0	0	0	0	0						
NAME	FT	G SC I			ER		3B			SO	BB	IBB		SH		WP		IR	ERA	1000	150	1.00		
J. VERLANDER, L, 0-1		55 5.	-		2	0	0	1	21	5	0	0	0	0	1	0	0	0	5.79	0	0	0	0	
H. WOOD		2.				0	0	0	9	2	1	0	0	0	0	0	0	1	.00	0	0	0	0	
W. HARRIS		1.		0	0	1	0	0	4	_2	0	0	0	0	0	0	0	0	.00	0	0	0	0	
Totals		9.	0 6	2	2	1	0	1	34	9	1	0	0	0	1	0	0	1		27	5	0	0	0 .



Game Four Starling Marte leads off the game with a home run as the Braves score twice in the 1st inning, which is just enough for Beacon to again even the series.

Team 1 2 3 4 5 6 7 8 9 R H E LOB DP				0	83
					^
Beacon Braves 0 0 0 0 0 1 0 0 0 1 4 0 4 0					
Newark Eagles 0 2 0 0 0 0 0 2 6 0 6 0					
Beacon Braves (Game 5)					
NAME FT AB R HRBI 2B 3B HR TB SO BB IBB HBP SH SF SB CS GDP AVG PO	A	ΕI	DP	PB	3
S. MARTE, cf 4 0 0 0 0 0 0 1 0 0 0 0 0 0 190 3		0	0		1
E. SOGARD, 2b 4 0 1 0 0 0 0 1 1 0 0 0 0 0 0 0 0 0 1.76 0	2	0	0		
N. ARENADO, 3b 3 1 2 1 1 0 1 6 0 1 0 0 0 0 0 0 0 .368 1	0	0	0		
T. LOCASTRO, pr I 0 0 0 0 0 0 0 0 0 0 0 0 0 0 0 0 0 0	0	0	0		
M. BRANTLEY, If 2 0 0 0 0 0 0 0 0 2 0 0 0 0 0 0 .188 2	0	0	0		
P. GOLDSCHMIDT, 1b 4 0 0 0 0 0 0 0 3 0 0 0 0 0 0 0 263 3	0	0	0		
R. LAUREANO, rf 2 0 0 0 0 0 0 0 0 1 0 0 0 0 0 0 118 1	0	0	0		
J. SEGURA, ss 3 0 0 0 0 0 0 0 0 0 0 0 0 0 0 0 0 0	0	0	0		
R. PEREZ, c 3 0 0 0 0 0 0 0 0 0 0 0 0 0 0 0 0 0 0	1	0	0	0)
F. MONTAS, p 2 0 0 0 0 0 0 0 0 0 0 0 0 0 0 0 0 0 0					
J. HEYWARD, ph 1 0 1 0 2 0 0 0 0 0 0 2.50 0	0	0	0		
R. PRESSLY, p 0 <					
Totals 28 1 4 1 2 0 1 9 5 4 0 0 0 1 0					
NAME FT G SC IP H R ER 2B 3B HR BF SO BB IBB HB SH SF WP BK IR ERA					
F. MONTAS, L, 0-1 65 7.0 6 2 2 1 0 1 29 11 3 0 0 0 1 0 2.57 0	1	0	0		
R. PRESSLY 1.0 0 0 0 0 3 3 0 0 0 0 0 2.08 0	0	0	0		_
Totals 8.0 6 2 2 1 0 1 32 14 3 0 0 0 1 0 24	4	0	0	C)
Newark Eagles (Game 5)					
NAME FT AB R HRBI 2B 3B HR TB SO BB IBB HBP SH SF SB CS GDP AVG PO	Α	E	DP	PB	3
A. McCUTCHEN, cf 4 0 1 0 0 0 0 1 0 0 0 0 0 0 0 0 0 0 0 0	0	0	0		
J. TURNER, 3b 3 0 0 0 0 0 0 0 2 1 0 0 0 0 0 0 158 0	0	0	0		
H. KENDRICK, 2b 4 0 1 0 0 0 0 1 2 0 0 0 0 0 0 0 0 0 0 0 0	2	0	0		
B. DOZIER, 2b 0 0 0 0 0 0 0 0 0 0 0 0 0 0 0 0 0 0	0	0	0		
H. PENCE, If 3 0 1 0 0 0 0 1 1 1 0 0 0 0 0 0 .111 5	0	0	0		
E. ENCARNACION, 1b 0		0	0		
M. FORD, 1b 3 1 0 0 0 0 0 0 2 1 0 0 0 0 0 0 250 10		0	0		
A. DICKERSON, If 0 0 0 0 0 0 0 0 0 0 0 0 0 0 0 0 0 0		0	0		
J. BRUCE, rf 3 1 2 2 0 0 1 5 0 0 0 0 0 0 0 0 0 500 1		0	0		
A. SIMMONS, ss 3 0 0 0 0 0 0 0 3 0 0 0 0 0 0 0 188 0		0	0		
	3	0	0	0)
A. AVILA, c 3 0 1 0 1 0 0 2 2 0 0 0 0 0 1 0 .083 5					
A. AVILA, c 3 0 1 0 1 0 2 2 0 0 0 0 1 0 .083 5 J. BERRIOS, p 2 0 <td< td=""><td></td><td></td><td></td><td></td><td></td></td<>					
A. AVILA, c 3 0 1 0 1 0 2 2 0 0 0 0 1 0 .083 5 J. BERRIOS, p 2 0 <td< td=""><td>0</td><td>0</td><td>0</td><td></td><td></td></td<>	0	0	0		
A. AVILA, c 3 0 1 0 1 0 2 2 0 0 0 0 1 0 .083 5 J. BERRIOS, p 2 0 <td< td=""><td>0</td><td>0</td><td>0</td><td></td><td></td></td<>	0	0	0		
A. AVILA, c 3 0 1 0 1 0 2 2 0 0 0 0 0 1 0 0.833 5 J. BERRIOS, p 2 0 <t< td=""><td>0</td><td>0</td><td>0</td><td></td><td></td></t<>	0	0	0		
A. AVILA, c 3 0 1 0 1 0 0 2 2 0 0 0 0 0 1 0 0.833 5 J. BERRIOS, p 2 0 <t< td=""><td></td><td></td><td></td><td></td><td></td></t<>					
A. AVILA, c 3 0 1 0 1 0 2 2 0 0 0 0 0 1 0 0.833 5 J. BERRIOS, p 2 0 <t< td=""><td>0</td><td>0 0 0</td><td>0</td><td></td><td></td></t<>	0	0 0 0	0		

Game Five As they did in game 3, the Eagles duplicate the earlier Beacon win, this time repeating the 2-1 score, thanks to a 2-run 2nd inning home run by Jay Bruce



a second s																				_		-				_	_		_						_										
Team		1	2	3	4	5	6	7	8	9	R	L	Н	E	LC	B D	Ρ					-	Newark Eagles at Beacon Braves																					0	
Newark Eagles		2	L	0	0	0	0	0	2	1	6	5	11	0		7								_			_		1	Beaco	n Br	aves	(Gar	me 6			_		_				_	_	^
Beacon Braves	- 10	0)	0	1	0	1	0	0	2	4	ł.	9	0		7	0						NAME	FT	٨	D	D 1		20	20 1	ID	TD C			р ци				CC (AVG	DO	٨	с г	OP PB
					<u> </u>												-							ГІ					20										<u>cs</u>			20			
									Eagle			- Contractor											S. MARTE, cf			5	0		0	0	0	0	0 0	0	0	0	0 0	0	0	0	.154	2	-	0	
NAME	FT		AB	R	HR	BI 2E	3 3B	HR	TB :	SO B	B IB	BB HB	P SH	SF S	B CS	GDP	AVG	PO	Α	E	DP P	B	E. SOGARD, 2b			5	1	2 0	2	0	0	4	3 (0	0	0	0 0) ()	0	0	.227	4	-	-	
A. McCUTCHEN, If-rf			4	0	2	1 0	0 0	0	2	1	0	0	0 1	0	0 1	0	.214	0	0	0	0		N. ARENADO, 3b			4	1	2 1	0	0	1	5	0 (0	0	0	0 0	0 (0	0	.391	2	100	0	
J. TURNER, 3b			5	2	4	2 0	0 0	1	7	1	0	0	0 0	0	1 0	0	.292	1		0			R. LAUREANO, rf			4	0	1 1	0	0	0	1	1 (0	0	0	0 () 1	0	0	.143	0	-	0	-
H. KENDRICK, 2b			3	1	1	0 0	0 0	0	1	0	0	0	0 0	0	0 0	0	.095	1		0		F	P. GOLDSCHMIDT, 1b			4	0	0 0	0	0	0	0	3 (0	0	0	0 () ()	0	0	.217	11	2	0	0
B. DOZIER, 2b			1	1	0	0 0	0 0	0	0	0	1	0	0 0	0	0 0	0	.000	0	2	0	0	1	M. BRANTLEY, If			3	0	0 0	0	0	0	0	0 (0	0	0	0 0	0 (0	0	.158	1	0	0	0
J. MARTINEZ, rf			1	0	1	1 1	1 0	0	2	0	2	1	0 0	0	0 0	0	.333	0	0	0	0		L. HENDRIKS, p			0	0	0 0	0	0	0	0	0 (0	0	0	0 0	0 (0	0	-				
M. DUBON, pr	I		0	0	0	0 0	0 0	0	0	0	0	0	0 0	0	0 0	0		0		0			T. LOCASTRO, ph			1	1	1 0	0	0	0	1	0 (0	0	0	0 0	0 (0	0	1.000	0	0	0	0
J. BRUCE, cf			2	0	0	0 0	0 (0	0	0	0	0	0 0	0	0 0	0	.375	2	0	0	0		J. SEGURA, ss			3	1	2 1	2	0	0	4	0 .	1	0	0	0 0) 1	0	0	.176	1	2	0	0
J. TOMLIN, p			0	0	0	0 0	0 0	0	0	0	0	0	0 0	0	0 0	0	-						R. PEREZ, c			3	Ô	0 0	0	0	0	0	1 1	1	n	0	0 0	0	0	õ	.235	6	2	1.2	0 0
H. PENCE, cf-lf			4	0	0	1 (0 0	0	0	0	0	0	0 0	0	0 0	0	.077	0		0			A. HECHAVARRIA, pr			0	0		0	0	0	0	0 0	0	n	0			0	0	.000	0	_	0	
E. ENCARNACION, 1b			3	0	0	0 0	0 0	0	0	2	1	1	0 0	0	0 0	0	.000	13	0	0	0		J. PAXTON, p			0	0		0	0	0	0	0 0		0	0			0	-	.000	U	U	U	U
H. WOOD, p			0	0	0	0 0	0 0	0	0	0	0	0	0 0	0	0 0	0	10									0	0		0	0	0	0	0 0	0	0	0			0						
J. LESTER, p			0	0	0	0 0	0 0	0	0	0	0	0	0 0	0	0 0	0	-						M. STROMAN, p			1	0		0	0	0	0	0 0	0	0	0	0 0	0	0	0	.000				
A. DICKERSON, cf			0	0	0	0 0	0 (0	0	0	0	0	0 0	0	0 0	0	.222	1	-	0			K. GILES, p			0	0	0 0	0	0	0	0	0 (0	0	0	0 () ()	0	0					
R. CHIRINOS, c			3	0	0	0 0	0 0	0	0	0	0	0	0 0	0	0 0	0	.167	4		0		-	J. REDDICK, ph			1	0	0 0	0	0	0	0	0 (0	0	0	0 0	0 (0	0	.000	0	0	0	0
A. AVILA, c			1	0	1	1 (0 0	0	1	0	0	0	0 0	0	0 0	0	.154	4		0		~~ 1	H. NERIS, p			0	0	0 0	0	0	0	0	0 (0	0	0	0 0) ()	0	0	-				
A. SIMMONS, ss			4	1	1	0 0	0 (0	1	1	0	0	0 0	0	0 0	0	.200	1	6	0	0		L. JACKSON, p			0	0	0 0	0	0	0	0	0 (0	0	0	0 0) ()	0	0	-				
M. GONZALES, p			1	0	0	0 0	0 0	0	0	0	0	0	0 1	0	0 0	0	.000						M. BUMGARNER, p	I		0	0	0 0	0	0	0	0	0 (0	0	0	0 0	0 (0	0	-				
H. ROBLES, p			0	0	0	0 0	0 0	0	0	0	0	0	0 0	0	0 0	0	100						J. HEYWARD, If			1	0	0 0	0	0	0	0	0 (0	0	0	0 0	0 (0	0	.200	0	0	0	0
E. THAMES, ph			1	0	0	0 0	0 0	0	0	1	0	0	0 0	0	0 0	0	.167	0	0	0	0		M. BROSSEAU, ph			1	0	1 1	0	0	0	1	0 (0	0	0	0 0	0 (0	0	.333	0	0	0	0
S. DYSON, p			0	0	0	0 0	0 0	0	0	0	0	0	0 0	0	0 0	0	-						Totals		3	6	4	9 4	4	0	1	16	8	2	0	0	0 0	2	0	0				0.00	
M. FORD, 1b			_ 1	_ 1	_ 1	0 1	1 0	0	2	0	0	0	0 0	0	0 0	0	.308	0	0	0	0					100	11				100		11118	-	102	11.1	10.0	6 (S)	26.00						
Totals			34	6	11	6 2	2 0	1	16	6	4	2	0 2	0	1 1	0						-		FT	G SC I	P	H	R ER	2B	3B H	IR	BF S	SO BE	B IB	BH	HB S	H SI	= WP	BK		ERA				
NAME	FT	G S	IP	н	R	ER 2E	3 3B	HR	BF	SO E	B IB	BB H	B SH	SF V	P BK	IR	ERA						J. PAXTON, L, 1-1		34 2.	0	6	3 3	1	0	0	11	2 (0	0	0	1 () ()	0	-	3.68	0	-	0	
M. GONZALES			54.0		1	1 2	2 0	0	16	4	1	0	0 0	0	0 0	0	1.00	0	1	0	0	ſ	M. STROMAN		2.	0	1	0 0	0	0	0	8	0 :	1	1	0	0 (0 (0	1	6.00	0	0	0	
H. ROBLES, W, 1-0			2.0	1	1	1 0	0 0	1	7	3	0	0	0 0	0	0 0	1	1.80	0	1	0	0	ŀ	K. GILES		1.	0	0	0 0	0	0	0	2	1 (0	0	0	0 0	0 (0	1	.00	0	0	0	0
S. DYSON, SOP H, 1			1.2	2	0	0 1	1 0	0	7	0	0	0	0 0	0	0 0	0	1.93	0	1	0	0	ŀ	H. NERIS		2.	0	1	1 1	0	0	1	8	2 :	1	0	0	0 (0 (0	0	6.75	0	1	0	0
H. WOOD, SOP H, 1				2		2 1	1 0	0	5	0	1	0	0 0	0	0 0	2	3.38	0	0	0	0		L. JACKSON			2	0	1 1	0	0	0	4	0 3	2	1	0	0 0	0 0	0	0	4.50	0	0	0	0
J. LESTER, SOP			.0	1	0	0 0	0 0	0	1	0	0	0	0 0	0	0 0	2	-	0	0	0	0		M. BUMGARNER	I		0	1	0 0	0	0	0	1	0 0	0	0	0	0 0	0 0	0	2	-	0	0	0	0
J. TOMLIN, SOP S, 1			.2	0	0	0 0	0 0	0	2	1	0	0	0 0	0	0 0	2		0		0		1	I HENDRIKS	-	1.	-	2	1 1	1	0	0	6	1 0	0	0	0	1 (0	0	2	2.08	0	-	0	-
Totals					4		4 0	1	38	8	2	0	0 0	0	0 0		-	27				0 -	Totals				1	6 6	2		1	40	6 4	-	-	-	2 (0	6	2.00				0 0
			- No	16.25	1.00	1967.0	15.00	v 172	27.63	(1946) 1		0.01	~ 17	1.54	at 22	_		223	120-16	- 55	54.1		i otalo		9.	0 1	- 1	0 0	2	U	1 L	-10	0.	т . (А	_	0	23 1	, 0	U	0		21	14	0	· · ·

Game Six

Justin Turner has 4 hits, including a home run, scores twice and knocks in a pair of runs, as the Eagles take an early lead and never allow the Braves to quite catch up, clinching the World Championship

6 Games	Played	l i i i i i i i i i i i i i i i i i i i							
Date	No.	Team	R	н	Е	G Sc	Starters	Decisions	Save
10/12/20	6	Newark Eagles	6	11	0	55	M. GONZALES	W, H. ROBLES	J. TOMLIN
34:07m	6	Beacon Braves	4	9	0	34	J. PAXTON	L, J. PAXTON	
Date	No.	Team	R	н	Е	G Sc	Starters	Decisions	Save
10/11/20	5	Beacon Braves	1	4	0	65	F. MONTAS	L, F. MONTAS	
15:46m	5	Newark Eagles	2	6	0	67	J. BERRIOS	W, J. BERRIOS	W. HARRIS
Date	No.	Team	R	н	Е	G Sc	Starters	Decisions	Save
10/10/20	4	Beacon Braves	2	6	0	69	G. COLE	W, G. COLE	L. HENDRIKS
15:21m	4	Newark Eagles	1	3	0	55	J. VERLANDER	L, J. VERLANDER	
Date	No.	Team	R	н	Е	G Sc	Starters	Decisions	Save
10/09/20	3	Beacon Braves	0	5	0	45	M. STROMAN	L, M. STROMAN	
21:41m	3	Newark Eagles	4	6	0	61	M. GONZALES	W, M. GONZALES	None
Date	No.	Team	R	н	Е	G Sc	Starters	Decisions	Save
10/08/20	2	Newark Eagles	0	2	0	40	J. BERRIOS	L, J. BERRIOS	
16:22m	2	Beacon Braves	5	8	1	71	J. PAXTON	W, J. PAXTON	None
Date	No.	Team	R	н	Е	G Sc	Starters	Decisions	Save
10/07/20	1	Newark Eagles	6	7	0	39	J. VERLANDER	W, H. WOOD	W. HARRIS
21:55m	1	Beacon Braves	4	8	1	61	G. COLE	L, H. NERIS	

#7 Seeded Newark upends #5 Seeded Beacon in a six game World Series to take home the TCBA crown.

8 880							
T	he 10 players ghest Batting		The 10 players with the highest Slugging Average				
Name	Tm	Lg	AVG	PA	Name	Tm Lg	SLG
ARENADO, N.	BB	TCBA	.391	25	ARENADO, N.	BB TCBA	1.130
TURNER, J.	NE	TCBA	.292	26	TURNER, J.	NE TCBA	.583
PEREZ, R.	BB	TCBA	.235	21	PEREZ, R.	BB TCBA	.412
SOGARD, E.	BB	TCBA	.227	22	MARTE, S.	BB TCBA	.346
GOLDSCHMIDT, P.	BB	TCBA	.217	24	LAUREANO, R.	BB TCBA	.333
SIMMONS, A.	NE	TCBA	.200	20	SOGARD, E.	BB TCBA	.318
SEGURA, J.	BB	TCBA	.176	20	SEGURA, J.	BB TCBA	.294
BRANTLEY, M.	BB	TCBA	.158	23	SIMMONS, A.	NE TCBA	.250
MARTE, S.	BB	TCBA	.154	26	GOLDSCHMIDT, P.	BB TCBA	.217
LAUREANO, R.	BB	TCBA	.143	22	BRANTLEY, M.	BB TCBA	.211

Select keports Multi Options Window Help 68 880 The 18 players with the

	most Runs	Scored				most Runs I	satted in		
Name	Tm	Lg	R	PA	Name	Tm	Lg	RBI	PA
ARENADO, N.	BB	TCBA	6	25	ARENADO, N.	BB	TCBA	6	25
TURNER, J.	NE	TCBA	4	26	BRUCE, J.	NE	TCBA	4	8
FORD, M.	NE	TCBA	3	14	MARTINEZ, J.	NE	TCBA	4	18
SOGARD, E.	BB	TCBA	3	22	SIMMONS, A.	NE	TCBA	3	20
BRUCE, J.	NE	TCBA	2	8	LAUREANO, R.	BB	TCBA	3	22
THAMES, E.	NE	TCBA	2	9	TURNER, J.	NE	TCBA	3	26
MARTINEZ, J.	NE	TCBA	2	18	GOLDSCHMIDT, P.	BB	TCBA	2	24
SEGURA, J.	BB	TCBA	2	20	10 players tied at 1				
KENDRICK, H.	NE	TCBA	2	21					
9 players tied at 1									
G.									

	most H	its		
Name	Tm	Lg	н	PA
ARENADO, N.	BB	TCBA	9	25
TURNER, J.	NE	TCBA	7	26
MARTINEZ, J.	NE	TCBA	5	18
SOGARD, E.	BB	TCBA	5	22
GOLDSCHMIDT, P.	BB	TCBA	5	24
FORD, M.	NE	TCBA	4	14
SIMMONS, A.	NE	TCBA	4	20
PEREZ, R.	BB	TCBA	4	21
MARTE, S.	BB	TCBA	4	26

Name	Tm	Lg	2B	PA
MARTINEZ, J.	NE	TCBA	3	18
PEREZ, R.	BB	TCBA	3	21
FORD, M.	NE	TCBA	2	14
SEGURA, J.	BB	TCBA	2	20
SOGARD, E.	BB	TCBA	2	22
ARENADO, N.	BB	TCBA	2	25
MARTE, S.	BB	TCBA	2	26
7 players tied at 1	66	ICDA	-	20

The 17 players with the

1	The 11 players	s with the			A				
	most Strik				Name	Tm	Lg	HR	
Marcalla			-	10	ARENADO, N.	BB	TCBA	5	
Name	<u>Tm</u>	<u>Lg</u>	SO	IP	BRUCE, J.	NE	TCBA	2	
MONTAS, F.	BB	TCBA	11	7.0	TURNER, J.	NE	TCBA	2	
VERLANDER, J.	NE	TCBA	11	9.1	DICKERSON, A.	NE	TCBA	1	
COLE, G.	BB	TCBA	11	11.0	FORD, M.	NE	TCBA	1	
PAXTON, J.	BB	TCBA	9	7.1	MARTINEZ, J.	NE	TCBA	4	
PRESSLY, R.	BB	TCBA	8	4.1	LAUREANO, R.	BB	TCBA	1	
GONZALES, M.	NE	TCBA	8	9.0	MARTE, S.	BB	TCBA	4	
HARRIS, W.	NE	TCBA	6	6.0	27 players tied at 0		ICDA	1.20	
STROMAN, M.	BB	TCBA	6	6.0	21 players lied at 0				

		_					_		_										
2 Teams	AVG	OB	P S	LG	G	AB	н	2B	3B	HR	R	R/G	SO	BB	LOE	SB SB	CS	SBP	1
Beacon Braves	.206	.26	2.3	87	6	194	40	14	0	7	16	2.7	45	15	30	5 4	1	80.0	
Newark Eagles	.190	.25	1.3	53	6	184	35	9	0	7	19	3.2	60	13	20	5 3	3	50.0	
Tcba Today ML2019	.198	.25	7 .3	70	6	378	75	23	0	14	35	5.8	105	28	62	2 7	4	63.6	
_										_									
2 Teams	ERA			SHO	QS		_	IP	н	R	ER	HR	SO	BB				OBA	
lewark Eagles	2.72	6	0	0	1	3	3	53.0	40	16	16	7	45	15	0	0	0	.206	
Beacon Braves	3.12	6	0	0	2	2 1		52.0	35	19	18	7	60	13	2	2	0	.190	
Tcba Today ML2019	2.91	6	0	0	3	3 4	4 10	05.0	75	35	34	14	105	28	2	2	0	.198	
																			_
2 Teams	FLD	G	PO	Α	E	DP	TP	PB	05	SB (ocs	OSBI	P OS	SBA	DER	UER	UE	RP	
Newark Eagles	1.000	6	159	61	0	0	0	0		4	1	80.	0.	679	.772	0		.0	
Beacon Braves	.990	6	156	38	2	2	0	0		3	3	50.	0.	519	.753	1		5.3	
Tcba Today ML2019	.995	6	315	99	2	2	0	0		7	4	63.		600	.764	1		2.9	

lo		6	1			
Name	Tm	Lg	ERA	IP	10	
HARRIS, W.	NE	TCBA	.00	6.0	£ 12	
GONZALES, M.	NE	TCBA	1.00	9.0	A.	
COLE, G.	BB	TCBA	1.64	11.0		2
MONTAS, F.	BB	TCBA	2.57	7.0		0
PAXTON, J.	BB	TCBA	3.68	7.1		10
BERRIOS, J.	NE	TCBA	3.75	12.0		2
VERLANDER, J.	NE	TCBA	5.79	9.1		
STROMAN, M.	BB	TCBA	6.00	6.0		Ω

IP

12.0 11.0 9.1 9.0 7.1 7.0

6.0

6.0

5.1 5.0

2

The 10 players with the most Innings Pitched

Lg TCBA

TCBA тсва

ТСВА ТСВА ТСВА

TCBA

TCBA

ТСВА ТСВА

Tm

NE

BB NE BB BB

BB

NE NE NE

Name BERRIOS, J.

COLE, G. VERLANDER, J.

GONZALES, M. PAXTON, J. MONTAS, F.

STROMAN, M.

HARRIS, W.

WOOD, H.

ROBLES, H.

Leading Hitter

20

Nolan Arenado

NE	TCBA	.583	Name
BB	TCBA	.412	ARENADO, N.
BB	TCBA	.346	ARENADO, N.
BB	TCBA	.333	TURNER, J.
BB	TCBA	.318	FORD, M.
	TODA	004	FURD, IN.







1975 - 2020







2010 - Scranton Spanish Flies2015- Scranton Spanish Flies2011 - Fargo Fungoes2016 - Rochester Cheetahs2012 - Bethesda Bambinos2017 - Beacon Braves2013 - Bethesda Bambinos2018 - Bethesda Bambinos2014 - Newark Eagles2019 - Long Island Islanders





- 2000 Long Island Islanders 2001 – Farmington Rats 2002 – Scranton Spanish Flies 2003 – Horseshoe Bay Polos 2004 – Newark Eagles
- 2005 Pennsylvania Keystones 2006 – Farmington Rats 2007 – Long Island Islanders 2008 – Horseshoe Bay Polos 2009 – Silver Spring Senators



1990 – Scranton Spanish Flies 1991 – Scranton Spanish Flies 1992 – Bethesda Bambinos 1993 – Scranton Spanish Flies 1994 – Scranton Spanish Flies

1995 - Horseshoe Bay Polos 1996 - Bethesda Bambinos 1997 - Rapidan Rapids 1998 - Newark Eagles 1999 - Newark Eagles



1980 - Norfolk Pilots1985 - Long Island Islanders1981 - Winnebago Indians1986 - Meadowlands Spartans1982 - Winnebago Indians1987 - Long Island Islanders1983 - Long Island Islanders1988 - Scranton Spanish Flies1984 - Mimosa Mirthmakers1989 - Beacon Braves



1975 - Harbor Beach Combers 1976 - Hyde Park Vitamen 1977 - Shiloh Spurs 1978 - Greylock Gators 1979 - Rockford Patriots





1970 – Fortney Gators 1971 – Newmarket Eh's 1972 – Hyde Park VitaMen 1973 – Long Island Islanders 1974 – Norfolk Pilots




- **1960 Bradenton Buckeyes**
- **1961 Wilderness Wraiths**
- **1962 South Starrucca Ainspans**
- **1963 South Starrucca Ainspans**
- 1964 Mimosa Mirthmakers
- **1965 Bergen Barflies**
- **1966 South Starrucca Ainspans**
- **1967 South Starrucca Ainspans**
- **1968 Long Island Islanders**
- **1969 Cleveland Spiders**




1950 - South Starrucca Ainspans
1951 - Mimosa Mirthmakers
1952 - Fortney Gators
1953 - Fortney Gators
1954 - South Starrucca Ainspans

10

1955 – Norfolk Pilots 1956 – Hyde Park VitaMen 1957 – Hyde Park VitaMen 1958 – Hyde Park VitaMen 1959 – Bradenton Buckeyes



1944 – Long Island Islanders 1945 – Mexicali Mallards 1946 – Sacramento Solons 1947 – Mimosa Mirthmakers 1948 – Bradenton Buckeyes 1949 – Bradenton Buckeyes






- **1940 Chesapeake Regnads**
- **1941 Bergen Barflies**
- **1942 Sacramento Solons**
- **1943 South Starrucca Ainspans**






- 1930 Kilkenny Gaelics11931 Long Island Islanders11932 South Starrucca Ainspans11933 Portsmouth Pubdwellers11934 Hyde Park VitaMen1
 - **1935 Mimosa Mirthmakers**
 - **1936 Fortney Gators**
 - **1937 South Starrucca Ainspans**
 - **1938 Kilkenny Gaelics**
 - **1939 South Starrucca Ainspans**



1921 - Long Island Islanders 1922 - Bergen Barflies 1923 - Siouxland Explorers 1924 - Bergen Barflies 1925 - Mimosa Mirthmakers 1926 - Fortney Gators 1927 - Bergen Barflies 1928 - Bergen Barflies 1929 - Long Island Islanders

TCBA ORIGINS 1902 – 1906 (proposed through 1920)







1902 - Turin Mountaineers 1903 - Cleveland Naps 1904 - Long Island Islanders 1905 - Long Island Islanders 1906 - Long Island Islanders 1907 -1908 -

> DE SWETT'S ROOT BEER

THE END IS NEAR

