

1-Willie Mitchell 2-George Bell 3-Joe Ward 4-George Hunter 5-Walter Blair 6-Roy Ellam 7-Elijah Jones 8-Grover Land

Grand Rapid Wolverines Draft Picks





14 Pitchers	Tm	Lg	w	L	PCT	SV	ERA	G	GS	CG S	вно	QS	IP	н	R	ER	HR	SO	BB		
Schweitzer, A.	GW	TCBA	0	0	-	0	.00	2	0	0	0	0	2.0	4	3	0	0	1	0		
Jones, E.	GW	TCBA	2	0	1.000	0	1.86	3	2	1	1	1	19.1	17	4	4	0	6	4		
Cicotte, E.	GW	TCBA	12	7	.632	3	2.06	27	19	9	1	11	170.0	105	67	39	0	75	101		
Berger, H.	GW	TCBA	16	10	.615	0	2.60	30	29	14	2	16	231.2	208	95	67	1	140	53		
Beebe, F.	GW	TCBA	9	14	.391	0	2.76	33	25	11	3	12	205.1	203	100	63	1	90	62		
Bell, G.	GW	TCBA	12	15	.444	0	2.84	29	28	17	5	13	224.2	189	97	71	0	127	60		
Doyle, S.	GW	TCBA	6	9	.400	1	3.10	24	14	5	2	6	122.0	109	68	42	4	63	34		
Killian, E.	GW	TCBA	12	11	.522	1	3.15	26	24	13	4	14	188.2	163	83	66	0	57	60		
Hunter, G.	GW	TCBA	1	4	.200	0	3.72	7	5	2	0	1	46.0	38	23	19	0	24	18		
Mitchell, W.	GW	TCBA	1	3	.250	0	3.90	7	3	2	0	1	30.0	25	15	13	0	8	16		
Witherup, R.	GW	TCBA	0	1	.000	0	4.06	21	0	0	0	0	37.2	46	23	17	3	14	5		
Pastorius, J.	GW	TCBA	0	0	-	0	4.37	16	0	0	0	0	22.2	30	16	11	3	10	14		
Sajdak, D.	GW	TCBA	0	0	-	0	4.50	3	0	0	0	0	8.0	8	4	4	0	3	3		
Dubuc, J.	GW	TCBA	1	8	.111	1	10.16	32	5	0	0	0	56.2	111	76	64	0	23	32		
Grand Rapids Wolverines	-		72	82	.468	6	3.17	260	154	74	18	75	1364.2	1256	674	480	12	641	462		
14 Pitchers	Tm	Lg	SUP		R/9	ERA	BF/9	BR/9	H/9	BB/9			HR/9 E		OBA	BF	BR	IBB	HB	WP	BK
14 Pitchers Schweitzer, A.	Tm GW	TCBA		.0	13.50	ERA .00	45.0	BR/9 18.0	H/9 18.0	BB/9		/9 .5	HR/9 E	.7	.400	10	4	IBB 0	<u>HB</u>	WP 0	BK 0
									Los e Diversite en		4			.7		11.000					
Schweitzer, A.	GW	TCBA TCBA TCBA	3	.0	13.50	.00	45.0 36.3 38.3	18.0	18.0	.0	4	.5	.00 .00	.7 2.3	.400	10	4 21 211	0	0	0	0
Schweitzer, A. Jones, E.	GW GW	TCBA TCBA	3	.0 .3	13.50 1.86	.00 1.86	45.0 36.3	18.0 9.8	18.0 7.9	.0 1.9	4 2 4	.5 .8	.00 .00	.7 2.3 16.3	.400 .230	10 78	4 21	0 0	0	0 0	0 0
Schweitzer, A. Jones, E. Cicotte, E.	GW GW GW	TCBA TCBA TCBA	3 5 3	.0 .3 .2	13.50 1.86 3.55	.00 1.86 2.06	45.0 36.3 38.3 37.7 39.1	18.0 9.8 11.2	18.0 7.9 5.6	.0 1.9 5.3	4 2 4 5	.5 .8 .0	.00 .00 .00	.7 2.3 16.3 8.4	.400 .230 .176	10 78 723	4 21 211	0 0 0	0 0 5	0 0 2	0 0 0
Schweitzer, A. Jones, E. Cicotte, E. Berger, H.	GW GW GW GW	TCBA TCBA TCBA TCBA	3 5 3 4	.0 .3 .2 .7	13.50 1.86 3.55 3.69	.00 1.86 2.06 2.60	45.0 36.3 38.3 37.7	18.0 9.8 11.2 10.6	18.0 7.9 5.6 8.1	.0 1.9 5.3 2.1	4 2 4 5 3	.5 .8 .0 .4	.00 .00 .00 .04	.7 2.3 16.3 8.4 3.8	.400 .230 .176 .235	10 78 723 970	4 21 211 272	0 0 0	0 0 5 11	0 0 2 8	0 0 0
Schweitzer, A. Jones, E. Cicotte, E. Berger, H. Beebe, F.	GW GW GW GW	TCBA TCBA TCBA TCBA TCBA TCBA TCBA	3 5 3 4 3 3	.0 .3 .2 .7 .0 .6 .2	13.50 1.86 3.55 3.69 4.38	.00 1.86 2.06 2.60 2.76	45.0 36.3 38.3 37.7 39.1 37.8 39.0	18.0 9.8 11.2 10.6 11.8	18.0 7.9 5.6 8.1 8.9	.0 1.9 5.3 2.1 2.7	4 2 4 5 3 5 4	.5 .8 .0 .4 .9 .1 .6	.00 .00 .00 .04 .04	.7 2.3 16.3 8.4 3.8 2.1 -2.3	.400 .230 .176 .235 .252	10 78 723 970 892	4 21 211 272 270	0 0 0 1	0 0 5 11 6	0 0 2 8 10	0 0 0 0
Schweitzer, A. Jones, E. Cicotte, E. Berger, H. Beebe, F. Bell, G.	GW GW GW GW GW	TCBA TCBA TCBA TCBA TCBA TCBA TCBA	3 5 3 4 3 3 3	.0 .3 .2 .7 .0 .6 .2 .2 .7	13.50 1.86 3.55 3.69 4.38 3.89 5.02 3.96	.00 1.86 2.06 2.60 2.76 2.84 3.10 3.15	45.0 36.3 38.3 37.7 39.1 37.8 39.0 37.8	18.0 9.8 11.2 10.6 11.8 10.4 10.8 11.0	18.0 7.9 5.6 8.1 8.9 7.6	.0 1.9 5.3 2.1 2.7 2.4 2.5 2.9	4 2 4 5 3 5 4 2	.5 .8 .0 .4 .9 .1 .6 .7	.00 .00 .00 .04 .04 .00	.7 2.3 16.3 8.4 3.8 2.1 -2.3 -4.6	.400 .230 .176 .235 .252 .221 .228 .233	10 78 723 970 892 944 529 792	4 21 211 272 270 260 146 230	0 0 0 1 0	0 0 5 11 6 11	0 0 2 8 10 5	0 0 0 0 0
Schweitzer, A. Jones, E. Cicotte, E. Berger, H. Beebe, F. Bell, G. Doyle, S.	GW GW GW GW GW GW	TCBA TCBA TCBA TCBA TCBA TCBA TCBA TCBA	3 5 3 4 3 3 3	.0 .3 .2 .7 .0 .6 .2	13.50 1.86 3.55 3.69 4.38 3.89 5.02	.00 1.86 2.06 2.60 2.76 2.84 3.10	45.0 36.3 38.3 37.7 39.1 37.8 39.0 37.8 38.2	18.0 9.8 11.2 10.6 11.8 10.4 10.8	18.0 7.9 5.6 8.1 8.9 7.6 8.0	.0 1.9 5.3 2.1 2.7 2.4 2.5	4 2 4 5 3 5 4 2	.5 .8 .0 .4 .9 .1 .6	.00 .00 .04 .04 .00 .30	.7 2.3 16.3 8.4 3.8 2.1 -2.3 -4.6	.400 .230 .176 .235 .252 .221 .228	10 78 723 970 892 944 529	4 21 272 270 260 146	0 0 0 1 0	0 5 11 6 11 3	0 0 2 8 10 5	0 0 0 0 0
Schweitzer, A. Jones, E. Cicotte, E. Berger, H. Beebe, F. Bell, G. Doyle, S. Killian, E.	GW GW GW GW GW GW GW	TCBA TCBA TCBA TCBA TCBA TCBA TCBA TCBA	3 5 3 4 3 3 3 2	.0 .3 .2 .7 .0 .6 .2 .2 .7	13.50 1.86 3.55 3.69 4.38 3.89 5.02 3.96	.00 1.86 2.06 2.60 2.76 2.84 3.10 3.15	45.0 36.3 38.3 37.7 39.1 37.8 39.0 37.8 38.2 39.9	18.0 9.8 11.2 10.6 11.8 10.4 10.8 11.0 11.3 12.6	18.0 7.9 5.6 8.1 8.9 7.6 8.0 7.8	.0 1.9 5.3 2.1 2.7 2.4 2.5 2.9	4 2 4 5 3 5 5 4 2 2 4 2 2	.5 .8 .0 .4 .9 .1 .6 .7 .7 .4	.00 .00 .04 .04 .00 .30 .00 .00 .00	.7 2.3 16.3 8.4 3.8 2.1 -2.3 -4.6 -4.0 -3.2	.400 .230 .176 .235 .252 .221 .228 .233 .228 .231	10 78 723 970 892 944 529 792	4 21 211 272 270 260 146 230	0 0 0 1 0 0 0	0 5 11 6 11 3 7	0 0 2 8 10 5 3 7	0 0 0 0 0
Schweitzer, A. Jones, E. Cicotte, E. Berger, H. Beebe, F. Bell, G. Doyle, S. Killian, E. Hunter, G.	GW GW GW GW GW GW GW GW	ТСВА	3 5 3 4 3 3 3 2 2 2	.0 .3 .2 .7 .0 .6 .2 .7 .7	13.50 1.86 3.55 3.69 4.38 3.89 5.02 3.96 4.50	.00 1.86 2.06 2.60 2.76 2.84 3.10 3.15 3.72	45.0 36.3 38.3 37.7 39.1 37.8 39.0 37.8 38.2 39.9 39.2	18.0 9.8 11.2 10.6 11.8 10.4 10.8 11.0 11.3	18.0 7.9 5.6 8.1 8.9 7.6 8.0 7.8 7.8 7.4	.0 1.9 5.3 2.1 2.7 2.4 2.5 3.5	4 2 4 5 3 5 5 4 2 2 4 2 2 3	.5 .8 .0 .4 .9 .1 .6 .7 .7 .4 .3	.00 .00 .04 .04 .00 .30 .00 .00	.7 2.3 16.3 8.4 3.8 2.1 -2.3 -4.6 -4.0 -3.2	.400 .230 .176 .235 .252 .221 .228 .233 .228	10 78 723 970 892 944 529 792 195	4 211 272 270 260 146 230 58	0 0 0 1 0 0 0	0 5 11 6 11 3 7	0 0 2 8 10 5 3 7 0	0 0 0 0 0 0 0
Schweitzer, A. Jones, E. Cicotte, E. Berger, H. Beebe, F. Bell, G. Doyle, S. Killian, E. Hunter, G. Mitchell, W.	GW GW GW GW GW GW GW GW GW	ТСВА	3 5 3 4 3 3 3 2 2 2	.0 .3 .2 .7 .0 .6 .2 .7 .7 .7 .7 .4	13.50 1.86 3.55 3.69 4.38 3.89 5.02 3.96 4.50 4.50 5.50 6.35	.00 1.86 2.06 2.60 2.76 2.84 3.10 3.15 3.72 3.90 4.06 4.37	45.0 36.3 38.3 37.7 39.1 37.8 39.0 37.8 38.2 39.9 39.2 45.3	18.0 9.8 11.2 10.6 11.8 10.4 10.8 11.0 11.3 12.6 12.2 17.5	18.0 7.9 5.6 8.1 8.9 7.6 8.0 7.8 7.4 7.5 11.0 11.9	.0 1.9 5.3 2.1 2.7 2.4 2.5 3.5 4.8	4 2 4 5 3 5 5 4 2 2 4 2 2 3	.5 .8 .0 .4 .9 .1 .6 .7 .7 .4	.00 .00 .04 .04 .00 .30 .00 .00 .00	.7 2.3 16.3 8.4 3.8 2.1 -2.3 -4.6 -4.0 -3.2 -4.7 -3.6	.400 .230 .176 .235 .252 .221 .228 .233 .233 .228 .231 .297 .316	10 78 723 970 892 944 529 792 195 133	4 211 272 270 260 146 230 58 42 51 44	0 0 0 1 0 0 0 0 0 0	0 0 5 11 6 11 3 7 2 1	0 0 2 8 10 5 3 7 0	0 0 0 0 0 0 0 1
Schweitzer, A. Jones, E. Cicotte, E. Berger, H. Beebe, F. Bell, G. Doyle, S. Killian, E. Hunter, G. Mitchell, W. Witherup, R.	GW GW GW GW GW GW GW GW GW	ТСВА ТСВА	3 5 3 4 3 3 3 2 2 2	.0 .3 .2 .7 .0 .6 .2 .7 .7 .7 .7 .4 .0 .0 .0 .0	13.50 1.86 3.55 3.69 4.38 3.89 5.02 3.96 4.50 4.50 5.50	.00 1.86 2.06 2.76 2.84 3.10 3.15 3.72 3.90 4.06	45.0 36.3 38.3 37.7 39.1 37.8 39.0 37.8 38.2 39.9 39.2	18.0 9.8 11.2 10.6 11.8 10.4 10.8 11.0 11.3 12.6 12.2	18.0 7.9 5.6 8.1 8.9 7.6 8.0 7.8 7.4 7.5 11.0	.0 1.9 5.3 2.1 2.7 2.4 2.5 2.9 3.5 4.8 1.2	4 4 5 3 5 4 4 2 4 2 2 3 4 2 3 4 3 3 4 3	.5 .8 .0 .4 .9 .1 .6 .7 .7 .4 .3 .0 .4	.00 .00 .04 .04 .00 .30 .00 .00 .00 .72 1.19 .00	.7 2.3 16.3 8.4 3.8 2.1 -2.3 -4.6 -4.0 -3.2 -4.7 -3.6 -1.4	.400 .230 .176 .235 .252 .221 .228 .233 .228 .231 .297	10 78 723 970 892 944 529 792 195 133 164	4 21 211 272 270 260 146 230 58 42 51 44 12	0 0 0 1 0 0 0 0 0 0 0	0 5 11 6 11 3 7 2 1 0	0 0 2 8 10 5 3 7 0	0 0 0 0 0 0 0 0 1 0
Schweitzer, A. Jones, E. Cicotte, E. Berger, H. Beebe, F. Bell, G. Doyle, S. Killian, E. Hunter, G. Mitchell, W. Witherup, R. Pastorius, J.	GW GW GW GW GW GW GW GW GW GW	ТСВА	3 5 3 4 3 3 3 2 2 2	.0 .3 .2 .7 .0 .6 .2 .7 .7 .7 .7 .4 .0 .0 .0 .0	13.50 1.86 3.55 3.69 4.38 3.89 5.02 3.96 4.50 4.50 5.50 6.35	.00 1.86 2.06 2.60 2.76 2.84 3.10 3.15 3.72 3.90 4.06 4.37	45.0 36.3 38.3 37.7 39.1 37.8 39.0 37.8 38.2 39.9 39.2 45.3	18.0 9.8 11.2 10.6 11.8 10.4 10.8 11.0 11.3 12.6 12.2 17.5	18.0 7.9 5.6 8.1 8.9 7.6 8.0 7.8 7.4 7.5 11.0 11.9	.0 1.9 5.3 2.1 2.7 2.4 2.5 3.5 3.5 1.2 5.6	4 4 5 3 5 4 4 2 2 4 4 2 3 4 4 3 3 3	.5 .8 .0 .4 .9 .1 .6 .7 .7 .4 .3 .0	.00 .00 .04 .04 .00 .30 .00 .00 .72 1.19 .00 .00	.7 2.3 16.3 8.4 3.8 2.1 -2.3 -4.6 -4.0 -3.2 -4.7 -3.6 -1.4 45.6	.400 .230 .176 .235 .252 .221 .228 .233 .228 .233 .228 .231 .297 .316 .250 .417	10 78 723 970 892 944 529 792 195 133 164 114	4 211 272 270 260 146 230 58 42 51 44	0 0 0 1 0 0 0 0 0 0 0 0 0 0	0 5 11 6 11 3 7 2 1 0	0 0 2 8 10 5 3 7 0 0 1 1	0 0 0 0 0 0 1 0 0

29 Players	Tm	Lg	AVG	G	AB	R	н	2B	3B	HR	тв	RBI	SO	BB	ASB	SB	CS	SBP	GDP
Shaw, A.	GW	TCBA	.500	4	4	0	2	0	0	0	2	0	0	0	0	0	0		0
Dubuc, J.	GW	TCBA	.375	32	8	2	3	0	0	0	3	0	0	1	0	0	0	-	1
Snodgrass, F.	GW	TCBA	.354	30	79	15	28	2	0	2	36	8	5	4	3	2	1	66.7	1
Cicotte, E.	GW	TCBA	.339	27	59	13	20	1	0	0	21	7	8	7	6	5	1	83.3	1
Crawford, S.	GW	TCBA	.308	151	613	97	189	42	15	2	267	104	49	51	36	30	6	83.3	6
Bates, J.	GW	TCBA	.279	133	524	94	146	26	5	0	182	48	44	48	39	33	6	84.6	2
Konetchy, E.	GW	TCBA	.268	153	579	71	155	19	7	0	188	99	44	79	25	22	3	88.0	9
Ward, J.	GW	TCBA	.257	72	218	20	56	10	4	0	74	27	26	9	9	3	6	33.3	1
Bresnahan, R.	GW	TCBA	.244	85	271	35	66	5	0	0	71	34	33	51	5	4	1	80.0	5
Storke, A.	GW	TCBA	.241	85	303	24	73	9	2	0	86	35	21	15	5	3	2	60.0	7
Dahlen, B.	GW	TCBA	.231	70	229	23	53	9	1	0	64	33	28	33	2	1	1	50.0	11
Devlin, A.	GW	TCBA	.229	134	537	88	123	29	5	0	162	18	49	55	28	23	5	82.1	6
Ganley, B.	GW	TCBA	.227	65	181	17	41	3	1	0	46	16	34	19	5	2	3	40.0	4
Sajdak, D.	GW	TCBA	.223	89	242	18	54	6	3	2	72	21	40	13	0	0	0	-	9
Knabe, O.	GW	TCBA	.223	109	364	26	81	12	5	0	103	38	49	33	8	4	4	50.0	8
Hunter, G.	GW	TCBA	.211	88	304	25	64	17	0	0	81	28	45	19	2	0	2	.0	10
Berger, H.	GW	TCBA	.208	30	77	11	16	9	0	0	25	3	7	5	0	0	0	-	3
Blair, W.	GW	TCBA	.194	48	134	16	26	2	3	0	34	14	16	8	0	0	0	-	5
Doyle, S.	GW	TCBA	.182	24	33	4	6	0	0	0	6	1	6	3	0	0	0		0
Land, G.	GW	TCBA	.156	47	141	4	22	0	0	0	22	11	25	5	0	0	0	-	5
Bell, G.	GW	TCBA	.130	29	77	8	10	1	1	0	13	2	13	5	0	0	0		1
Jones, E.	GW	TCBA	.125	3	8	0	1	0	0	0	1	1	3	0	0	0	0	-	0
Mitchell, W.	GW	TCBA	.111	7	9	1	1	0	0	0	1	0	5	1	0	0	0		0
Witherup, R.	GW	TCBA	.111	21	9	1	1	0	0	0	1	0	1	0	0	0	0	-	0
Killian, E.	GW	TCBA	.098	26	61	3	6	0	0	0	6	1	14	3	0	0	0	-	0
Schweitzer, A.	GW	TCBA	.071	33	56	6	4	1	0	0	5	3	8	7	0	0	0	-	1
Ellam, R.	GW	TCBA	.067	8	15	3	1	0	0	1	4	2	2	4	0	0	0		0
Beebe, F.	GW	TCBA	.043	33	70	3	3	0	0	0	3	0	12	3	0	0	0	-	1
Pastorius, J.	GW	TCBA		16	0	0	0	0	0	0	0	0	0	1	0	0	0	-	0
Grand Rapids Wolverines			.240	1652	5205	628	1251	203	52	7	1579	554	587	482	173	132	41	76.3	97

2.16 DM ILTCR910 TCR4 Origins 1909 MLR TCR4 Origins 1909 MLR Rill Kinwin Division Grand Panide Wolverines

29 Players	Tm	Lg	AVG	OBP	SLG	OPS	ISO	SECA	TA	RCON	RC	RC/G	PA	IBB	HBP	SH	SF
Shaw, A.	GW	TCBA	.500	.500	.500	1.000	.000	.000	1.000	.4	1.0	13.5	4	0	0	0	0
Dubuc, J.	GW	TCBA	.375	.444	.375	.819	.000	.125	.667	.5	1.2	4.0	11	0	0	2	0
Snodgrass, F.	GW	TCBA	.354	.386	.456	.841	.101	.165	.792	4.0	13.7	7.0	83	1	0	0	0
Cicotte, E.	GW	TCBA	.339	.409	.356	.765	.017	.203	.805	3.0	9.8	6.0	69	0	0	3	0
Crawford, S.	GW	TCBA	.308	.363	.436	.799	.127	.250	.805	28.7	102.6	6.2	676	4	3	7	2
Bates, J.	GW	TCBA	.279	.343	.347	.690	.069	.212	.692	7.8	71.1	4.7	599	2	4	22	1
Konetchy, E.	GW	TCBA	.268	.353	.325	.678	.057	.226	.663	6.5	74.6	4.5	669	3	0	6	5
Ward, J.	GW	TCBA	.257	.291	.339	.630	.083	.110	.527	-7.8	21.1	3.3	236	0	3	2	4
Bresnahan, R.	GW	TCBA	.244	.365	.262	.627	.018	.218	.607	-1.1	30.7	3.8	329	0	2	3	2
Storke, A.	GW	TCBA	.241	.276	.284	.559	.043	.096	.439	-14.8	24.0	2.5	338	0	1	15	4
Dahlen, B.	GW	TCBA	.231	.328	.279	.608	.048	.192	.527	-5.1	21.3	3.0	268	0	1	3	2
Devlin, A.	GW	TCBA	.229	.312	.302	.613	.073	.209	.588	-8.9	56.7	3.5	612	0	10	9	1
Ganley, B.	GW	TCBA	.227	.300	.254	.554	.028	.127	.456	-9.5	14.4	2.5	209	0	0	9	0
Sajdak, D.	GW	TCBA	.223	.266	.298	.563	.074	.128	.437	-11.9	17.4	2.4	256	0	1	0	0
Knabe, O.	GW	TCBA	.223	.308	.283	.591	.060	.151	.522	-12.3	33.9	3.0	423	0	14	7	5
Hunter, G.	GW	TCBA	.211	.265	.266	.532	.056	.112	.417	-18.1	20.7	2.1	336	0	5	4	4
Berger, H.	GW	TCBA	.208	.256	.325	.581	.117	.182	.469	-3.2	6.0	2.3	87	0	0	5	0
Blair, W.	GW	TCBA	.194	.262	.254	.515	.060	.119	.416	-8.4	8.9	2.1	151	0	5	2	2
Doyle, S.	GW	TCBA	.182	.250	.182	.432	.000	.091	.333	-3.0	2.1	1.7	41	0	0	5	0
Land, G.	GW	TCBA	.156	.184	.156	.340	.000	.035	.218	-18.0	3.7	.8	150	0	0	3	1
Bell, G.	GW	TCBA	.130	.183	.169	.352	.039	.104	.265	-9.6	2.7	1.0	87	0	0	4	0
Jones, E.	GW	TCBA	.125	.125	.125	.250	.000	.000	.143	-1.3	.1	.5	8	0	0	0	0
Mitchell, W.	GW	TCBA	.111	.200	.111	.311	.000	.111	.250	-1.2	.3	.9	10	0	0	0	0
Witherup, R.	GW	TCBA	.111	.111	.111	.222	.000	.000	.125	-1.5	.1	.4	9	0	0	0	0
Killian, E.	GW	TCBA	.098	.154	.098	.252	.000	.049	.182	-9.7	1.4	.6	71	0	1	6	0
Schweitzer, A.	GW	TCBA	.071	.191	.089	.280	.018	.143	.264	-7.8	1.6	.8	68	0	2	0	3
Ellam, R.	GW	TCBA	.067	.263	.267	.530	.200	.467	.571	8	1.3	2.6	19	0	0	0	0
Beebe, F.	GW	TCBA	.043	.082	.043	.125	.000	.043	.088	-14.4	.3	.1	75	0	0	2	0
Pastorius, J.	GW	TCBA	0-0	1.000		-	5 . 3		-	.3	.3	-	1	0	0	0	0
Grand Rapids Wolverines			.240	.309	.303	.612	.063	.173	.549	-117.1	521.0	3.3	5895	10	52	119	36



LONDON ONTARIO CANADA

London Tecumsehs Draft Picks

2-Jack Quinn 3-Fred Tenney 4-Dixie Walker 5-Bill O'Hara 6-Harry Ables 7-Bill Bergen 8-Frank Oberlin 8a-Chick Autry

BASEBALL CHAMPIONS 1877

1-Danny Hoffman, CF
2-Eddie Grant, 3B
3-Willie Keeler, LF
4-George Gibson, C
5-Whitey Alperman 2B
6-Fred Tenney, 1B
7-Wally Clement, RF
8-Mickey Doolan, SS
9-Frank Smith, P

PIRATES

J. Gibson




🛩 🖬 🗟 🗖 🗖

11 Pitchers	Tm	Lg	w	L	PCT	sv	ERA	G	GS	CG	вно	QS	IP	н	R	ER	HR	SO	вв		
Hebscher, E.	LT	TCBA	0	0	-	0	.00	1	0	0	0	0	1.0	0	0	0	0	1	0		
Smith, F.	LT	TCBA	23	13	.639	1	1.72	44	38	25	4	31	341.0	207	81	65	2	172	90		
Rucker, N.	LT	TCBA	23	10	.697	0	2.34	39	35	23	4	23	304.1	239	96	79	1	272	99		
Lake, J.	LT	TCBA	17	6	.739	1	2.35	34	30	15	4	24	241.0	188	77	63	1	116	76		
Quinn, J.	LT	TCBA	8	9	.471	1	2.41	33	14	7	1	9	134.2	104	44	36	0	30	40		
Walker, D.	LT	TCBA	2	3	.400	0	2.63	14	3	1	1	1	37.2	39	14	11	1	23	9		
Mattern, A.	LT	TCBA	9	4	.692	0	2.66	23	14	8	4	9	128.1	106	43	38	0	44	30		
Bailey, B.	LT	TCBA	13	5	.722	3	2.90	27	13	6	1	8	133.1	116	47	43	0	82	66		
Ables, H.	LT	TCBA	3	3	.500	0	2.95	8	4	1	1	3	36.2	30	15	12	1	29	13		
Good, W.	LT	TCBA	0	0	-	1	4.50	7	0	0	0	0	10.0	16	12	5	0	5	6		
Oberlin, F.	LT	TCBA	1	2	.333	0	4.55	12	3	1	0	1	29.2	35	15	15	0	7	11		
London Tecumsehs	-		99	55	.643	7	2.36	242	154	87	20	109	1397.2	1080	444	367	6	781	440		
	_			10	-							• 10									-
11 Pitchers	Tm	Lg	SUF		R/9	ERA	BF/9	BR/9							OBA	BF	BR	IBB	HB	WP	BK
Hebscher, E.	LT	TCBA		.0	.00	.00	27.0	.0	.0		0	9.0	.00	.3	.000	3	0	IBB 0	0	0	0
Hebscher, E. Smith, F.	LT LT	TCBA TCBA	3	.0 3.6	.00 2.14	.00 1.72	27.0 34.5	.0 8.1	.0 5.5	2	0	9.0 4.5	.00 .05	.3 46.0	.000 .178	3 1306	0 306	0 1	0 10	0 4	
Hebscher, E. Smith, F. Rucker, N.	LT LT LT	TCBA TCBA TCBA	34	.0 3.6 4.0	.00 2.14 2.84	.00 1.72 2.34	27.0 34.5 36.7	.0 8.1 10.4	.0 5.5 7.1	2.	0 3 9	9.0 4.5 8.0	.00 .05 .03	.3 46.0 20.1	.000 .178 .220	3 1306 1242	0 306 350		0	0	0
Hebscher, E. Smith, F. Rucker, N. Lake, J.	LT LT LT LT	TCBA TCBA TCBA TCBA	344	.0 3.6 1.0 1.1	.00 2.14 2.84 2.88	.00 1.72 2.34 2.35	27.0 34.5 36.7 36.8	.0 8.1 10.4 10.1	.0 5.5 7.1 7.0	2.	0 3 9 8	9.0 4.5 8.0 4.3	.00 .05 .03 .04	.3 46.0 20.1 15.4	.000 .178 .220 .215	3 1306 1242 986	0 306 350 270	0 1 1 1	0 10 13 7	0 4 5 7	0
Hebscher, E. Smith, F. Rucker, N. Lake, J. Quinn, J.	LT LT LT LT	TCBA TCBA TCBA TCBA TCBA	3 4 4 2	.0 3.6 4.0 4.1 2.3	.00 2.14 2.84 2.88 2.94	.00 1.72 2.34 2.35 2.41	27.0 34.5 36.7 36.8 36.6	.0 8.1 10.4 10.1 10.2	.0 5.5 7.1 7.0 7.0	2. 2. 2. 2.	0 3 9 8 7	9.0 4.5 8.0 4.3 2.0	.00 .05 .03 .04 .00	.3 46.0 20.1 15.4 7.8	.000 .178 .220 .215 .215	3 1306 1242 986 547	0 306 350 270 153	0 1 1 1 0	0 10 13 7 9	0 4 5 7 4	0
Hebscher, E. Smith, F. Rucker, N. Lake, J. Quinn, J. Walker, D.	LT LT LT LT LT	TCBA TCBA TCBA TCBA TCBA TCBA	3 4 4 2 1	.0 3.6 4.0 4.1 2.3 1.4	.00 2.14 2.84 2.88 2.94 3.35	.00 1.72 2.34 2.35 2.41 2.63	27.0 34.5 36.7 36.8 36.6 38.5	.0 8.1 10.4 10.1 10.2 11.5	.0 5.5 7.1 7.0 7.0 9.3	2. 2. 2. 2. 2. 2.	0 3 9 8 7 2	9.0 4.5 8.0 4.3 2.0 5.5	.00 .05 .03 .04 .00 .24	.3 46.0 20.1 15.4 7.8 1.3	.000 .178 .220 .215 .215 .260	3 1306 1242 986 547 161	0 306 350 270 153 48	0 1 1 1 0 0	0 10 13 7 9 0	0 4 5 7 4 0	0
Hebscher, E. Smith, F. Rucker, N. Lake, J. Quinn, J. Walker, D. Mattern, A.	LT LT LT LT LT LT	TCBA TCBA TCBA TCBA TCBA TCBA TCBA	3 4 4 2 1 4	.0 3.6 1.0 1.1 2.3 1.4 1.7	.00 2.14 2.84 2.88 2.94 3.35 3.02	.00 1.72 2.34 2.35 2.41 2.63 2.66	27.0 34.5 36.7 36.8 36.6 38.5 36.0	.0 8.1 10.4 10.1 10.2 11.5 10.0	.0 5.5 7.1 7.0 7.0 9.3 7.4	2 2 2 2 2 2	0 3 9 8 7 2 1	9.0 4.5 8.0 4.3 2.0 5.5 3.1	.00 .05 .03 .04 .00 .24 .00	.3 46.0 20.1 15.4 7.8	.000 .178 .220 .215 .215 .260 .226	3 1306 1242 986 547 161 514	0 306 350 270 153 48 142	0 1 1 1 0	0 10 13 7 9 0 6	0 4 5 7 4 0 3	0
Hebscher, E. Smith, F. Rucker, N. Lake, J. Quinn, J. Walker, D. Mattern, A. Bailey, B.	LT LT LT LT LT LT	TCBA TCBA TCBA TCBA TCBA TCBA TCBA	3 4 4 1 4 4	.0 3.6 4.0 4.1 2.3 1.4 4.7 4.7	.00 2.14 2.84 2.88 2.94 3.35 3.02 3.17	.00 1.72 2.34 2.35 2.41 2.63 2.66 2.90	27.0 34.5 36.7 36.8 36.6 38.5 36.0 38.5	.0 8.1 10.4 10.1 10.2 11.5 10.0 12.4	.0 5.5 7.1 7.0 7.0 9.3 7.4 7.8	2. 2. 2. 2. 2. 2. 2. 4.	0 3 9 8 7 2 1 2	9.0 4.5 8.0 4.3 2.0 5.5 3.1 5.5	.00 .05 .03 .04 .00 .24 .00 .00	.3 46.0 20.1 15.4 7.8 1.3 3.8 .4	.000 .178 .220 .215 .215 .260 .226 .241	3 1306 1242 986 547 161 514 571	0 306 350 270 153 48 142 183	0 1 1 1 0 0	0 10 13 7 9 0 6 5	0 4 5 7 4 0	0
Hebscher, E. Smith, F. Rucker, N. Lake, J. Quinn, J. Walker, D. Mattern, A. Bailey, B. Ables, H.	LT LT LT LT LT LT LT LT	TCBA TCBA TCBA TCBA TCBA TCBA TCBA TCBA	3 4 4 1 4 4	.0 3.6 4.0 4.1 2.3 1.4 4.7 4.7 5.4	.00 2.14 2.84 2.94 3.35 3.02 3.17 3.68	.00 1.72 2.34 2.35 2.41 2.63 2.66 2.90 2.95	27.0 34.5 36.7 36.8 36.6 38.5 36.0 38.5 36.0 38.5 37.8	.0 8.1 10.4 10.2 11.5 10.0 12.4 11.0	.0 5.5 7.1 7.0 9.3 7.4 7.8 7.4	2. 2. 2. 2. 2. 2. 2. 4. 2. 4.	0 3 9 8 7 2 1 2 9	9.0 4.5 8.0 4.3 2.0 5.5 3.1 5.5 7.1	.00 .05 .03 .04 .00 .24 .00 .00 .25	.3 46.0 20.1 15.4 7.8 1.3 3.8 .4 1	.000 .178 .220 .215 .215 .260 .226 .241 .224	3 1306 1242 986 547 161 514 571 154	0 306 350 270 153 48 142 183 45	0 1 1 1 0 0 0	0 10 13 7 9 0 6	0 4 5 7 4 0 3	0
Hebscher, E. Smith, F. Rucker, N. Lake, J. Quinn, J. Walker, D. Mattern, A. Bailey, B. Ables, H. Good, W.	LT LT LT LT LT LT LT LT	TCBA TCBA TCBA TCBA TCBA TCBA TCBA TCBA	3 4 4 2 1 4 4 5	.0 3.6 4.0 4.1 2.3 1.4 4.7 4.7 5.4 .0	.00 2.14 2.84 2.94 3.35 3.02 3.17 3.68 10.80	.00 1.72 2.34 2.35 2.41 2.63 2.66 2.90 2.95 4.50	27.0 34.5 36.7 36.8 36.6 38.5 36.0 38.5 37.8 47.7	.0 8.1 10.4 10.2 11.5 10.0 12.4 11.0 19.8	.0 5.5 7.1 7.0 9.3 7.4 7.4 7.4 14.4	2. 2. 2. 2. 2. 2. 2. 2. 2. 4. 2. 5.	0 3 9 8 7 2 1 2 9 4	9.0 4.5 8.0 4.3 2.0 5.5 3.1 5.5 7.1 4.5	.00 .05 .03 .04 .00 .24 .00 .00 .25 .00	.3 46.0 20.1 15.4 7.8 1.3 3.8 .4 1 -1.7	.000 .178 .220 .215 .215 .260 .226 .241 .224 .340	3 1306 1242 986 547 161 514 571 154 53	0 306 350 270 153 48 142 183 45 22	0 1 1 1 0 0 0	0 10 13 7 9 0 6 5	0 4 5 7 4 0 3 5 1 0	0
Hebscher, E. Smith, F. Rucker, N. Lake, J. Quinn, J. Walker, D. Mattern, A. Bailey, B. Ables, H.	LT LT LT LT LT LT LT LT	TCBA TCBA TCBA TCBA TCBA TCBA TCBA TCBA	3 4 4 2 1 4 4 5	.0 3.6 4.0 4.1 2.3 1.4 4.7 4.7 5.4	.00 2.14 2.84 2.94 3.35 3.02 3.17 3.68	.00 1.72 2.34 2.35 2.41 2.63 2.66 2.90 2.95	27.0 34.5 36.7 36.8 36.6 38.5 36.0 38.5 36.0 38.5 37.8	.0 8.1 10.4 10.2 11.5 10.0 12.4 11.0	.0 5.5 7.1 7.0 9.3 7.4 7.4 7.8 7.4 14.4 10.6	2. 2. 2. 2. 2. 2. 2. 2. 4. 2. 5. 3.	0 3 9 8 7 2 1 2 9 4 3	9.0 4.5 8.0 4.3 2.0 5.5 3.1 5.5 7.1	.00 .05 .03 .04 .00 .24 .00 .00 .25	.3 46.0 20.1 15.4 7.8 1.3 3.8 .4 1	.000 .178 .220 .215 .215 .260 .226 .241 .224	3 1306 1242 986 547 161 514 571 154	0 306 350 270 153 48 142 183 45	0 1 1 0 0 0 4 1	0 10 13 7 9 0 6 5 3	0 4 5 7 4 0 3 5 1	0


31 Players	Tm	L a	AVG	G	AB	R	н	2B	3B	HR	тв	RBI	so	BB	ASB	SB	cs	SBP	GDP
O'Hara, B.	WA	Lg TCBA	.324	26	74	10	24	5	<u> 36</u> 1	0	31	7	10	10	<u>A36</u>	30	3	50.0	1
Gibson, G.	LT	TCBA	.280	138	500	72	140	26	2	ŏ	170	71	47	54	15	11	4	73.3	11
Grant, E.	LT	тсва	.274	154	634	80	174	22	3	ŏ	202	55	62	36	36	25	11	69.4	6
Alperman, W.	LT	TCBA	.269	116	428	46	115	21	7	Ő	150	57	61	14	9	8	- Ye	88.9	8
Burch, A.	LT	TCBA	.269	94	376	49	101	14	2	ŏ	119	50	33	34	31	22	9	71.0	5
Deininger, P.	LT	ТСВА	.268	47	123	19	33	6	õ	Ő	39	13	16	10	10	7	3	70.0	2
Clarke, N.	LT	TCBA	.266	67	124	12	33	4	1	Ō	39	14	12	7	0	0	Ő		3
Bailey, B.	LT	TCBA	.259	32	54	4	14	2	0	0	16	12	4	1	4	4	0	100.0	1
Bergen, B.	LT	TCBA	.250	49	24	4	6	0	0	0	6	4	5	3	0	0	0		1
Hebscher, E.	LT	тсва	.244	70	201	17	49	8	3	1	66	27	44	13	1	1	0	100.0	7
Hoffman, D.	LT	тсва	.243	103	391	74	95	8	6	3	124	32	33	59	42	32	10	76.2	3
Niles, H.	WA	TCBA	.242	33	124	12	30	4	1	0	36	13	8	4	11	9	2	81.8	2
Keeler, W.	LT	TCBA	.232	90	311	34	72	5	1	0	79	32	33	26	17	13	4	76.5	7
Good, W.	LT	TCBA	.231	57	108	19	25	2	1	0	29	12	15	12	12	10	2	83.3	0
Smith, F.	LT	TCBA	.228	44	114	14	26	7	1	0	35	15	22	6	0	0	0	12	2
Doolan, M.	LT	TCBA	.205	152	511	68	105	12	16	0	149	55	62	53	7	4	3	57.1	7
Tenney, F.	LT	TCBA	.203	123	394	39	80	5	2	3	98	40	59	50	7	5	2	71.4	9
Clement, W.	LT	TCBA	.202	68	208	15	42	6	3	0	54	28	19	12	8	5	3	62.5	1
Perring, G.	LT	TCBA	.194	55	129	22	25	3	3	0	34	11	14	7	7	5	2	71.4	2
Autry, C.	LT	TCBA	.186	37	70	11	13	1	0	0	14	10	15	11	1	0	1	.0	0
Jackson, J.	LT	TCBA	.167	7	18	1	3	0	0	0	3	1	3	3	0	0	0	1	1
Lake, J.	LT	TCBA	.155	34	84	9	13	2	0	0	15	3	21	4	0	0	0	. 	0
Rucker, N.	LT	TCBA	.147	39	95	7	14	2	0	0	16	10	12	6	0	0	0		3
Ables, H.	LT	TCBA	.143	8	14	1	2	0	0	0	2	1	2	0	0	0	0	-	0
Quinn, J.	LT	TCBA	.088	33	34	4	3	0	0	0	3	2	4	3	0	0	0	-	2
Mattern, A.	LT	TCBA	.075	23	40	1	3	0	0	0	3	1	5	3	3	2	1	66.7	3
Davidson, B.	LT	TCBA	.069	12	29	3	2	0	0	0	2	5	5	3	1	1	0	100.0	0
Mowrey, M.	WA	TCBA	.000	11	10	0	0	0	0	0	0	0	4	0	0	0	0	Œ	0
Walker, D.	LT	тсва	.000	14	8	0	0	0	0	0	0	0	1	0	0	0	0	-	0
Oberlin, F.	LT	TCBA	.000	12	5	1	0	0	0	0	0	0	0	0	0	0	0	0 .	0
Midkiff, E.	LT	TCBA	.000	1	1	0	0	0	0		0	0	0	0	0	0	0	-	0
London Tecumsehs			.237	1749	5236	648	1242	165	53	7	1534	581	631	444	228	167	61	73.2	87

31 Players	Tm	Lg	AVG	OBP	SLG	OPS	ISO	SECA	TA	RCON	RC	RC/G	PA	IBB	HBP	SH	SF
O'Hara, B.	WA	TCBA	.324	.405	.419	.824	.095	.230	.815	3.2	12.7	6.0	87	0	0	3	0
Gibson, G.	LT	TCBA	.280	.352	.340	.692	.060	.182	.637	4.4	62.7	4.5	563	2	4	1	4
Grant, E.	LT	TCBA	.274	.313	.319	.631	.044	.123	.553	-12.7	65.5	3.6	684	1	1	8	4
Alperman, W.	LT	TCBA	.269	.292	.350	.643	.082	.131	.540	-7.2	44.2	3.5	460	0	2	12	4
Burch, A.	LT	TCBA	.269	.326	.316	.643	.048	.173	.609	-3.7	41.8	3.8	419	0	1	2	6
Deininger, P.	LT	TCBA	.268	.328	.317	.646	.049	.163	.611	-1.0	13.8	3.8	139	0	2	2	2
Clarke, N.	LT	TCBA	.266	.305	.315	.620	.048	.105	.489	-3.3	11.5	3.2	133	2	0	2	0
Bailey, B.	LT	TCBA	.259	.286	.296	.582	.037	.130	.537	-1.0	5.2	3.1	61	0	1	5	0
Bergen, B.	LT	TCBA	.250	.333	.250	.583	.000	.125	.474	8	2.1	2.8	28	0	0	1	0
Hebscher, E.	LT	TCBA	.244	.292	.328	.620	.085	.154	.509	-5.2	18.5	3.1	219	0	1	3	1
Hoffman, D.	LT	TCBA	.243	.361	.317	.678	.074	.281	.741	6.3	53.4	4.6	466	1	14	1	1
Niles, H.	WA	TCBA	.242	.264	.290	.554	.048	.137	.500	-5.0	9.9	2.6	131	0	0	2	1
Keeler, W.	LT	TCBA	.232	.313	.254	.567	.023	.135	.520	-10.3	28.1	2.9	364	1	12	12	3
Good, W.	LT	TCBA	.231	.317	.269	.586	.037	.222	.624	-1.6	11.6	3.6	124	0	2	1	1
Smith, F.	LT	TCBA	.228	.276	.307	.583	.079	.132	.478	-4.5	10.2	2.8	131	0	2	8	1
Doolan, M.	LT	TCBA	.205	.278	.292	.570	.086	.192	.498	-22.9	44.1	2.8	577	2	1	6	6
Tenney, F.	LT	TCBA	.203	.291	.249	.540	.046	.180	.471	-19.3	30.8	2.5	451	2	0	5	2
Clement, W.	LT	TCBA	.202	.247	.260	.506	.058	.125	.424	-14.5	14.1	2.2	226	1	1	3	2
Perring, G.	LT	TCBA	.194	.266	.264	.529	.070	.147	.481	-7.2	9.6	2.4	143	0	6	0	1
Autry, C.	LT	TCBA	.186	.286	.200	.486	.014	.157	.431	-4.9	5.4	2.2	88	0	0	4	3
Jackson, J.	LT	TCBA	.167	.286	.167	.452	.000	.167	.375	-1.4	.9	1.5	21	0	0	0	0
Lake, J.	LT	TCBA	.155	.193	.179	.372	.024	.071	.268	-9.8	3.3	1.2	92	0	0	4	0
Rucker, N.	LT	TCBA	.147	.214	.168	.382	.021	.084	.286	-10.5	3.9	1.1	113	0	2	10	0
Ables, H.	LT	TCBA	.143	.143	.143	.286	.000	.000	.167	-2.1	.3	.6	14	0	0	0	0
Quinn, J.	LT	TCBA	.088	.158	.088	.246	.000	.088	.182	-5.4	.6	.4	41	0	0	3	1
Mattern, A.	LT	TCBA	.075	.136	.075	.211	.000	.100	.195	-6.9	.3	.2	48	0	0	4	1
Davidson, B.	LT	TCBA	.069	.206	.069	.275	.000	.138	.296	-3.9	.8	.8	34	0	2	0	0
Mowrey, M.	WA	TCBA	.000	.000	.000	.000	.000	.000	.000	-2.5	.0	.0	10	0	0	0	0
Walker, D.	LT	TCBA	.000	.000	.000	.000	.000	.000	.000	-2.0	.0	.0	9	0	0	1	0
Oberlin, F.	LT	TCBA	.000	.000	.000	.000	.000	.000	.000	-1.3	.0	.0	7	0	0	2	0
Midkiff, E.	LT	TCBA	.000	.000	.000	.000	.000	.000	.000	3	.0	.0	1	0	0	0	0
London Tecumsehs			.237	.301	.293	.594	.056	.161	.531	-157.0	493.8	3.1	5884	12	54	105	44



Turin Mountaineers Draft Picks

1-Fred Luderus 2-Pat Ragan 3-Heinie Heitmuller 4-Ham Hyatt 5-Doc Martel 6-Roy Castleton 7-Heinie Beckendorf



≈ ∎ 580																				
12 Pitchers	Tm	Lg	W	L	PCT	SV	ERA	G	GS	CG	SHO	QS	IP	н	R	ER	HR	SO	BB	
Castleton, R.	TU	TCBA	5	0	1.000	1	.33	35	1	1	0	1	27.1	10	5	1	0	10	7	
Young, C.	TU	TCBA	19	17	.528	0	1.95	40	40	19	5	25	318.2	209	111	69	2	99	84	
Plank, E.	TU	TCBA	20	11	.645	0	2.14	38	36	19	5	24	289.2	214	101	69	1	139	82	
Pio, P.	TU	TCBA	0	0	-	0	2.25	3	0	0	0	0	4.0	6	1	1	0	1	2	
Brandom, C.	TU	TCBA	4	2	.667	6	2.45	40	0	0	0	0	44.0	34	19	12	0	19	8	
Burns, B.	TU	TCBA	15	12	.556	3	2.59	39	25	16	4	16	222.0	190	86	64	0	68	56	
Johnson, W.	TU	TCBA	15	18	.455	1	3.93	44	38	16	2	17	281.1	234	149	123	5	145	115	
Karger, E.	TU	TCBA	1	2	.333	0	4.01	24	4	0	0	1	42.2	43	24	19	1	14	25	
Daly, G.	TU	TCBA	0	0	-	0	4.34	9	0	0	0	0	18.2	23	14	9	0	8	11	
Ragan, P.	TU	TCBA	0	1	.000	0	4.61	7	0	0	0	0	13.2	20	9	7	0	4	6	
Rowan, J.	TU	TCBA	5	5	.500	1	4.64	40	9	2	0	4	104.2	94	61	54	0	43	58	
Bradley, B.	TU	TCBA	0	1	.000	0	27.00	2	0	0	0	0		2	1	1	0	1	1	
Turin Mountaineers			84	69	.549	12	2.82	321	153	73	16	88	1367.0	1079	581	429	9	551	455	
12 Pitchers	Tm	Lg	SUF	<u> /9</u>	R/9	ERA	BF/9	BR /9	H/9	B	B/9 \$	SO/9	HR/9	ERPT	OBA	BF	BR	IBE	B HB	
Castleton, R.	TU	TCBA		2.0	1.65	.33	32.9	5.9	3.3		2.3	3.3	.00	7.9	.112	100	18	8 0) 1	
Young, C.	TU	TCBA	4	1.3	3.13	1.95	36.4	8.4			2.3	2.8	.06	34.7	.180	1290	298	3 4		
Plank, E.	TU	TCBA	4	1.4	3.14	2.14	36.8	9.4	6.6		2.4	4.3	.03	25.3	.203	1183	304	L 4	12	
Pio, P.	TU	TCBA		.0	2.25	2.25	42.8	18.0	13.5	5. 0	4.5	2.3	.00	.3	.353	19	8	6 C) 0	
Brandom, C.	TU	TCBA		.0	3.89	2.45	37.6	9.0	7.0		1.4	3.9	.00	2.3	.207	184	44		3	
Burns, B.	TU	TCBA	4	1.0	3.49	2.59	37.1	10.3	7.7		2.2	2.8	.00	8.3	.230	915	254	1 2	2 10	
Johnson, W.	TU	TCBA	4	1.7	4.77	3.93	39.2	11.3	7.5	5	3.4	4.6	.16	-31.4	.218	1224	354	1 9	9 14	
Karger, E.	TU	TCBA	5	5.1	5.06	4.01	40.9	14.3	9.1	l D	5.3	3.0	.21	-5.1	.257	194	68	6 C) 0	
Daly, G.	TU	TCBA		.0	6.75	4.34	43.9	16.9	11.1		5.3	3.9	.00	-2.9	.303	91	35) 1	
Ragan, P.	TU	TCBA		.0	5.93	4.61	44.8	17.1	13.2		4.0	2.6	.00	-2.6	.333	68	26) 0	
Rowan, J.	TU	TCBA	4	1.0	5.25	4.64	40.0	13.0	8.1	0. 0	4.6	3.7	.00	-19.9	.243	465	151	4	4 3	
ite inality of				100 C																

81.0

10.3

108.0

37.8

54.0

7.1

27.0

3.6

27.0

2.8

.00

.06

-.9

16.0

.667

WP

0

8

3

0

0

4

4

2 0

0

4

0

25

0

24

3

4

.212 5737 1563

0

53

BK 0

0

1

0

0

0

0

0

0 0

0

0 1

.....

Bradley, B.

Turin Mountaineers

TU

TCBA

.0

4.1

27.00

3.83

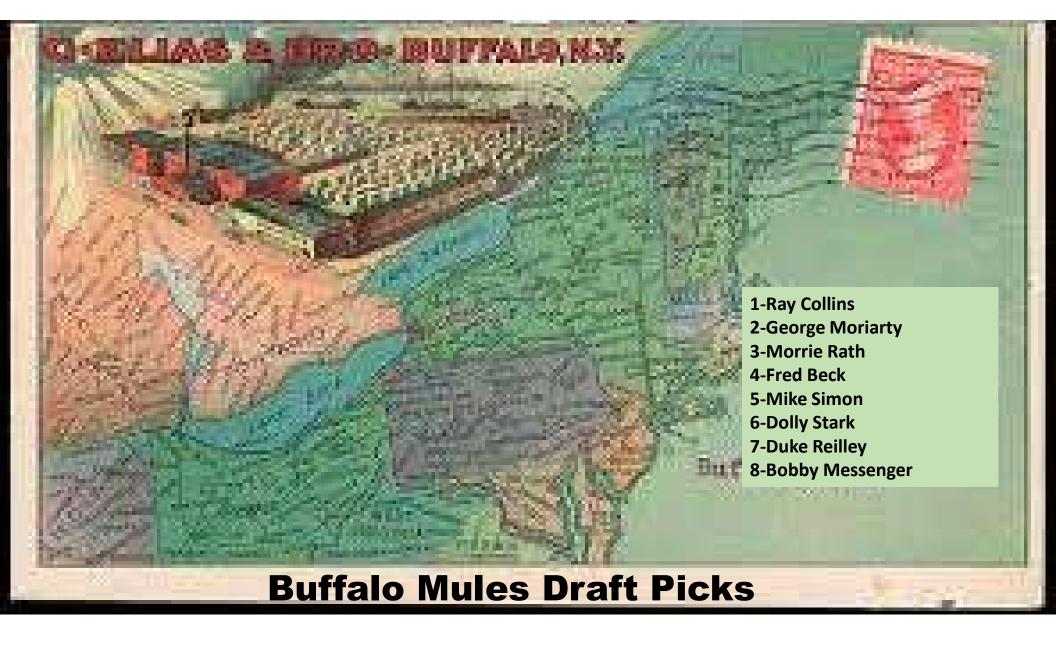
27.00

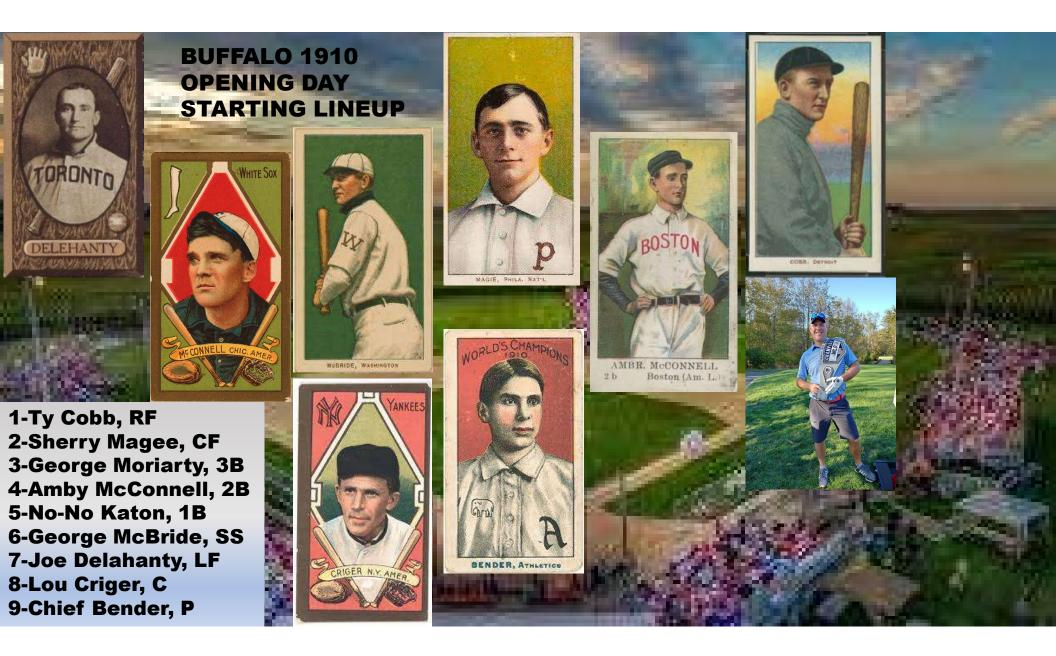
2.82

29 Players	Tm	Lg	AVG	G	AB	R	н	2B	3 B	HR	TB	RBI	SO	BB	ASB	SB	CS	SBP	GDP
Beckendorf, H.	TU	TCBA	.625	6	8	0	5	0	0	0	5	2	1	2	0	0	0	-	0
Heitmuller, H.	τu	TCBA	.344	76	224	42	77	9	11	0	108	45	18	28	10	9	1	90.0	5
Hummel, J.	TU	тсва	.306	145	529	76	162	19	8	6	215	82	40	33	23	18	5	78.3	3
Hyatt, H.	TU	TCBA	.295	45	78	14	23	5	6	0	40	6	12	2	0	0	0		1
Hofman, S.	TU	TCBA	.294	145	540	93	159	26	3	2	197	56	54	44	29	21	8	72.4	5
Lennox, E.	TU	TCBA	.279	127	408	59	114	23	5	3	156	66	41	58	11	9	2	81.8	8
Murray, R.	TU	TCBA	.273	147	560	106	153	10	11	5	200	64	70	53	62	49	13	79.0	6
Castleton, R.	TU	TCBA	.269	35	26	7	7	0	0	0	7	1	3	8	0	0	0	•	0
Donahue, P.	TU	TCBA	.267	69	176	19	47	5	1	1	57	22	25	15	0	0	0	-	3
Lord, B.	TU	TCBA	.266	95	286	37	76	13	4	3	106	38	37	10	19	11	8	57.9	3
McLean, L.	TU	TCBA	.260	103	296	26	77	12	2	4	105	52	36	15	2	2	0	100.0	7
Abstein, B.	TU	TCBA	.259	144	506	68	131	24	8	0	171	58	50	29	27	19	8	70.4	5
LaPorte, F.	TU	TCBA	.258	85	295	39	76	17	4	0	101	33	27	6	5	2	3	40.0	3
Martel, D.	TU	TCBA	.255	25	47	5	12	3	0	0	15	6	1	6	0	0	0		1
Luderus, F.	TU	TCBA	.235	17	34	3	8	0	0	0	8	6	3	4	0	0	0		0
Pio, P.	TU	TCBA	.235	102	294	25	69	15	2	0	88	27	57	17	0	0	0	-	13
Karger, E.	TU	TCBA	.222	24	9	2	2	1	0	0	3	2	1	0	0	0	0		0
Plank, E.	TU	TCBA	.208	38	101	8	21	4	0	1	28	10	18	1	2	2	0	100.0	5
Wagner, H.	TU	TCBA	.203	128	408	47	83	18	2	0	105	34	54	40	27	20	7	74.1	10
Johnson, W.	TU	TCBA	.174	44	92	8	16	2	0	1	21	6	14	4	0	0	0	-	0
Clarke, J.	TU	TCBA	.167	5	6	1	1	0	0	0	1	0	1	1	0	0	0	-	0
Young, C.	TU	TCBA	.147	40	102	11	15	4	0	0	19	3	25	8	1	0	1	.0	1
Bradley, B.	TU	тсва	.143	42	49	9	7	2	1	0	11	3	8	3	6	5	1	83.3	0
Burns, B.	TU	TCBA	.132	39	68	8	9	1	0	0	10	4	14	5	0	0	0	.	3
Rowan, J.	TU	TCBA	.120	40	25	3	3	0	0	0	3	3	5	6	1	1	0	100.0	3
Gilbert, B.	TU	тсва	.117	43	60	3	7	1	0	0	8	7	11	3	0	0	0	-	0
Brandom, C.	τu	TCBA	.000	40	3	0	0	0	0	0	0	0	0	0	0	0	0		0
Daly, G.	TU	TCBA	.000	9	4	0	0	0	0	0	0	0	0	0	0	0	0		1
Ragan, P.	TU	TCBA	.000	7	3	0	0	0	0	0	0	1	0	0	0	0	0		0
Turin Mountaineers			.260	1865	5237	719	1360	214	68	26	1788	637	626	401	225	168	57	74.7	86

29 Players	Tm	Lg	AVG	OBP	SLG	OPS	ISO	SECA	ТА	RCON	RC	RC/G	PA	IBB	HBP	SH	SF
Beckendorf, H.	TU	ТСВА	.625	.700	.625	1.325	.000	.250	2.333	2.2	3.9	34.8	10	0	0	0	0
Heitmuller, H.	TU	TCBA	.344	.416	.482	.898	.138	.299	.954	19.6	47.6	8.0	260	0	1	5	2
Hummel, J.	TU	TCBA	.306	.341	.406	.748	.100	.187	.712	13.0	78.6	5.2	593	3	1	19	11
Hyatt, H.	TU	TCBA	.295	.313	.513	.825	.218	.244	.750	2.5	12.1	5.8	80	1	0	0	0
Hofman, S.	TU	TCBA	.294	.344	.365	.709	.070	.176	.668	6.6	72.4	4.7	603	1	1	10	8
Lennox, E.	TU	TCBA	.279	.365	.382	.747	.103	.262	.737	13.3	62.2	5.2	485	1	1	11	7
Murray, R.	TU	TCBA	.273	.338	.357	.695	.084	.243	.718	8.6	74.7	4.6	627	1	4	5	5
Castleton, R.	TU	TCBA	.269	.441	.269	.710	.000	.308	.789	1.1	4.0	5.7	34	0	0	0	0
Donahue, P.	TU	TCBA	.267	.330	.324	.654	.057	.142	.561	-1.8	19.8	3.9	199	0	2	5	1
Lord, B.	TU	TCBA	.266	.289	.371	.660	.105	.150	.579	-5.9	29.7	3.4	310	0	1	8	4
McLean, L.	TU	тсва	.260	.294	.355	.649	.095	.152	.553	-3.8	31.7	3.5	330	1	3	7	9
Abstein, B.	TU	TCBA	.259	.300	.338	.638	.079	.158	.570	-9.7	53.0	3.6	551	1	2	11	3
LaPorte, F.	TU	TCBA	.258	.275	.342	.618	.085	.102	.493	-10.3	27.0	3.2	307	0	2	2	2
Martel, D.	TU	TCBA	.255	.340	.319	.659	.064	.191	.583	2	5.2	3.9	53	1	0	0	0
Luderus, F.	TU	TCBA	.235	.308	.235	.543	.000	.118	.462	-1.5	2.9	2.9	39	1	0	0	1
Pio, P.	TU	TCBA	.235	.278	.299	.577	.065	.122	.450	-12.0	22.6	2.5	321	1	2	4	4
Karger, E.	TU	TCBA	.222	.222	.333	.556	.111	.111	.429	5	.7	2.6	9	0	0	0	0
Plank, E.	TU	TCBA	.208	.250	.277	.527	.069	.099	.424	-5.5	6.6	1.9	113	0	5	5	1
Wagner, H.	TU	TCBA	.203	.280	.257	.537	.054	.184	.494	-19.5	31.3	2.4	459	0	4	5	2
Johnson, W.	TU	TCBA	.174	.214	.228	.443	.054	.098	.342	-8.4	5.2	1.7	103	0	1	5	1
Clarke, J.	TU	TCBA	.167	.444	.167	.611	.000	.167	.800	.2	.8	4.3	9	0	2	0	0
Young, C.	TU	TCBA	.147	.214	.186	.401	.039	.108	.315	-11.1	4.7	1.3	118	0	1	6	1
Bradley, B.	TU	TCBA	.143	.192	.224	.417	.082	.224	.442	-4.2	2.5	1.6	53	0	0	1	0
Burns, B.	TU	TCBA	.132	.211	.147	.358	.015	.088	.274	-8.0	2.4	1.0	81	0	2	5	1
Rowan, J.	TU	TCBA	.120	.273	.120	.393	.000	.280	.400	-1.8	1.2	1.1	34	0	0	1	2
Gilbert, B.	TU	TCBA	.117	.232	.133	.365	.017	.067	.321	-6.7	2.8	1.3	74	0	6	5	0
Brandom, C.	TU	TCBA	.000	.000	.000	.000	.000	.000	.000	8	.0	.0	5	0	0	2	0
Daly, G.	TU	тсва	.000	.000	.000	.000	.000	.000	.000	-1.0	0	0	4	0	0	0	0
Ragan, P.	TU	тсва	.000	.000	.000	.000	.000	.000	.000	8	.0	.0	3	0	0	0	0
Turin Mountaineers			.260	.314	.341	.655	.082	.179	.597	-46.3	589.5	3.8	5867	12	41	122	65
			_									_					







🛩 🖬 🗟 🖻 🔟

13 Pitchers	Tm	Lg	w	L	PCT	sv	ERA	G	GS	CG	SHO	QS	_	IP	н	R EF	R HR	SO	BB		
Katon, N.	BU	TCBA	1	0	1.000	0	.79	2	1	1	0	1	11	1.1	10	3	1 0	2	7		
Bender, C.	BU	TCBA	23	10	.697	0	1.34	37	32	25	7	28	294	4.2 1	160	56 4	4 0	186	66		
Raymond, B.	BU	TCBA	17	18	.486	0	2.81	42	39	24	6	25	30	8.0 2	255 1	23 9	56	143	111		
Dorner, G.	BU	TCBA	1	2	.333	4	2.91	16	1	1	0	1	34	4.0	30	13 1	10	13	20		
Brockett, L.	BU	TCBA	7	10	.412	0	3.18	24	21	10	2	10	17	5.1 1	156	77 6	2 1	78	82		
Spade, B.	BU	TCBA	8	7	.533	0	3.30	17	14	8	2	7	11	1.2 1	103	52 4	1 0	25	37		
Frock, S.	BU	TCBA	1	2	.333	1	3.43	19	0	0	0	0	42	2.0	42	20 1	50	16	8		
Brown, B.	BU	TCBA	6	9	.400	0	3.99	17	15	8	2	7	11	5.0 1	116	58 5	1 0	32	53		
Collins, R.	BU	TCBA	4	3	.571	0	4.54	14	10	5	1	4	7	7.1	95	48 3	95	49	21		
Liebhardt, G.	BU	TCBA	1	6	.143	4	4.61	27	2	1	0	1	54	4.2	59	34 2	31	16	24		
Marquard, R.	BU	TCBA	6	8	.429	0	4.77	23	16	6	1	6	12	2.2 *	147	79 6	51	113	48		
Reilley, D.	BU	TCBA	0	1	.000	0	5.06	1	1	1	0	0	:	5.1	3	3 :	30	4	2		
Coakley, A.	BU	TCBA	0	3	.000	0	5.59	6	2	0	0	0		9.1		18 13		12	13		
Buffalo Mules			75	79	.487	9	3.08	245	154	90	21	90	137	1.1 12	213 5	84 46	9 14	689	492		
13 Pitchers	Tm	Lg	SUP/			RA	BF/9	BR/9	H/9	BB /9			HR/9	ERPT	OBA	BF	BR	IBB	HB	WP	BK
Katon, N.	BU	TCBA	4.		2.38	.79	39.7	13.5	7.9	5.6		.6	.00	2.7	.233	50	17	0	0	0	0
Bender, C.	BU	TCBA	3.			1.34	33.8	7.2	4.9	2.0		.7	.00	51.9	.159	1105	235	0	9	3	0
Raymond, B.	BU	TCBA	3.			2.81	37.7	10.9	7.5	3.2		.2	.18	4.3	.223	1290	374	0	8	11	0
Dorner, G.	BU	TCBA				2.91	39.7	14.0	7.9	5.3		.4	.00	.1	.246	150	53	0	3	0	0
Brockett, L.	BU	TCBA	3.			3.18	38.8	12.6	8.0	4.2		.0	.05	-4.9	.242		245	0	7	4	0
Spade, B.	BU	TCBA	4.			3.30	38.4	11.8	8.3	3.0		.0	.00	-4.7	.248	476	146	0	6	5	0
Frock, S.	BU	TCBA				3.43	38.1	11.1	9.0	1.7		.4	.00	-2.3	.261	178	52	0	2	0	0
Brown, B.	BU	TCBA	3.			3.99	39.4	13.8	9.1	4.1		.5	.00	-13.6	.270	503	176	0		6	0
Collins, R.	BU	TCBA	4.			4.54	39.9	13.5	11.1	2.4		.7	.58	-13.8	.299	343	116	0	0	6	0
Liebhardt, G.	BU	TCBA				4.61	41.2	13.8	9.7	3.6		.6	.16	-10.2	.272	250	84	2	3	1	0
Marquard, R.	BU	TCBA	4.			4.77	41.5	14.7	10.8	3.5		.3	.07	-25.1	.295	566	201	0	6	1	0
Reilley, D.	BU	TCBA	3.			5.06	35.4	8.4	5.1	3.4		.8	.00	-1.3	.167	21	5	0	0	0	2
Coakley, A.	BU	TCBA				5.59	48.9	23.7	17.2	6.1		.6	.00	-5.7	.416	105	51	0		0	0
Buffalo Mules			3.	2	3.83	3.08	38.0	11.5	8.0	3.2	4	.5	.09	-22.6	.238	5793	1755	2	52	37	2


																			n
26 Players	Tm	Lg	AVG	G	AB	R	Н	2B	3 B	HR	тв	RBI	SO	BB	ASB	SB	CS	SBP	GDP
Cobb, T.	BU	TCBA	.383	148	598	122	229	48	11	8	323	80	62	59	66	45	21	68.2	6
Spade, B.	BU	TCBA	.333	17	39	12	13	3	0	0	16	6	5	5	0	0	0		0
Brockett, L.	BU	TCBA	.313	24	64	6	20	0	0	0	20	1	5	1	1	1	0	100.0	0
Frock, S.	BU	TCBA	.308	19	13	5	4	0	0	0	4	0	1	0	0	0	0	-	0
Moriarty, G.	BU	TCBA	.300	121	483	59	145	16	3	0	167	60	45	27	65	55	10	84.6	6
McConnell, A.	BU	TCBA	.268	142	542	57	145	14	9	0	177	59	89	53	44	32	12	72.7	7
Rath, M.	BU	TCBA	.261	22	23	2	6	1	0	0	7	2	2	2	0	0	0	<u> </u>	0
Magee, S.	BU	TCBA	.251	138	505	72	127	40	15	0	197	72	37	56	43	32	11	74.4	4
Beck, F.	BU	TCBA	.224	65	152	10	34	2	3	2	48	23	22	11	4	2	2	50.0	3
Marquard, R.	BU	TCBA	.214	24	42	7	9	1	0	0	10	6	4	4	0	0	0	-	2
Delahanty, J.	BU	TCBA	.213	119	413	30	88	15	0	1	106	29	53	47	8	7	1	87.5	4
McBride, G.	BU	TCBA	.209	146	540	42	113	15	0	0	128	40	68	36	15	8	7	53.3	11
Merkle, F.	BU	TCBA	.205	146	561	41	115	21	2	0	140	67	84	31	20	16	4	80.0	11
Katon, N.	BU	TCBA	.201	67	199	13	40	5	2	3	58	20	32	8	0	0	0		8
Criger, L.	BU	TCBA	.185	150	496	38	92	2	2	0	98	22	73	53	3	1	2	33.3	15
Stark, D.	BU	TCBA	.185	14	27	2	5	0	0	0	5	1	2	5	3	3	0	100.0	0
Simon, M.	BU	TCBA	.176	6	17	1	3	0	0	0	3	0	3	0	0	0	0		0
Reilley, D.	BU	TCBA	.161	30	62	12	10	0	0	0	10	1	8	4	5	5	0	100.0	0
Bender, C.	BU	TCBA	.126	37	103	13	13	2	0	0	15	5	15	9	1	1	0	100.0	4
Raymond, B.	BU	TCBA	.117	42	103	9	12	1	1	0	15	4	24	9	0	0	0	-	3
Messenger, B.	BU	TCBA	.112	35	116	10	13	0	0	0	13	2	29	15	9	6	3	66.7	0
Collins, R.	BU	TCBA	.100	14	30	3	3	1	0	0	4	2	4	0	0	0	0		1
Dorner, G.	BU	TCBA	.100	16	10	0	1	0	0	0	1	0	1	0	0	0	0	-	0
Liebhardt, G.	BU	TCBA	.100	27	10	0	1	0	0	0	1	0	3	0	0	0	0	-	0
Brown, B.	BU	TCBA	.077	17	39	1	3	0	0	0	3	1	5	3	0	0	0	-	3
Coakley, A.	BU	TCBA	.000	6	6	0	0	0	0	0	0	0		0	0	0	0	-	0
Buffalo Mules			.240	1592	5193	567	1244	187	48	14	1569	503	680	438	287	214	73	74.6	88

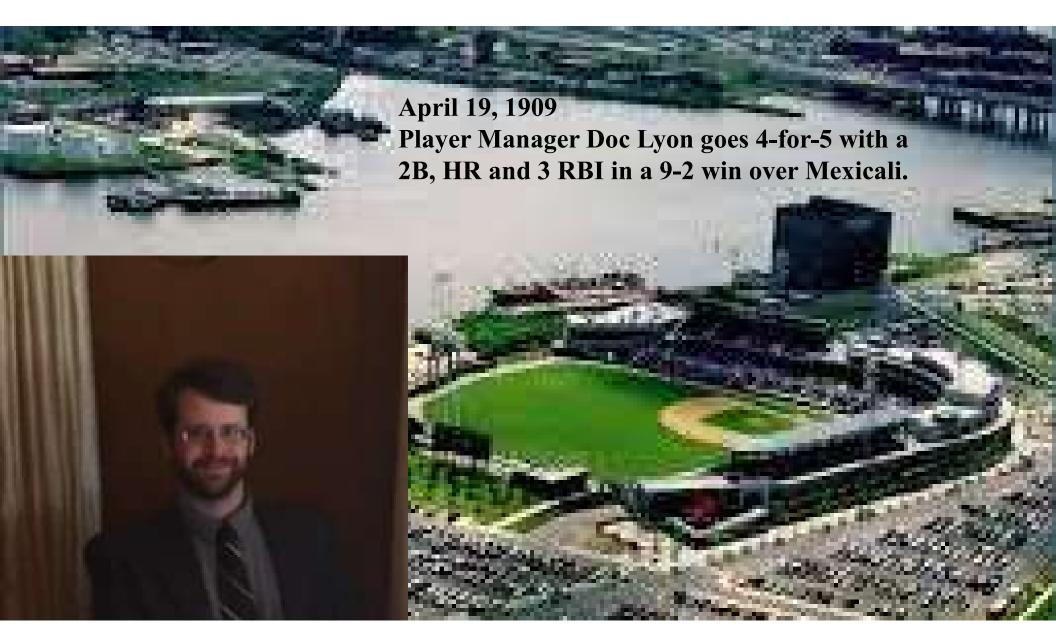
			.240	1332	0100	501	1244	107 -		1505	505 00		201	214	15	14.	0 0
26 Players	Tm	Lg	AVG	OBP	SLG	OPS	ISO	SECA	ТА	RCON	RC	RC/G	PA	IBB	HBP	SH	SF
Cobb, T.	BU	ТСВА	.383	.437	.540	.978	.157	.296	1.083	64.1	143.2	9.5	671	12	2	8	4
Spade, B.	BU	TCBA	.333	.409	.410	.819	.077	.205	.808	2.1	7.1	7.1	45	0	0	1	0
Brockett, L.	BU	TCBA	.313	.353	.313	.665	.000	.031	.568	2	7.7	4.6	69	0	3	1	0
Frock, S.	BU	TCBA	.308	.308	.308	.615	.000	.000	.444	4	1.2	3.7	13	0	0	0	0
Moriarty, G.	BU	TCBA	.300	.335	.346	.680	.046	.195	.706	9.1	62.6	4.6	521	1	1	4	6
McConnell, A.	BU	TCBA	.268	.333	.327	.659	.059	.194	.637	-1.9	64.0	4.0	612	1	3	8	6
Rath, M.	BU	TCBA	.261	.370	.304	.675	.043	.130	.647	.2	3.0	4.7	27	0	2	0	0
Magee, S.	BU	TCBA	.251	.344	.390	.734	.139	.291	.768	13.0	74.8	5.0	589	1	17	7	4
Beck, F.	BU	TCBA	.224	.280	.316	.596	.092	.164	.512	-5.9	13.7	2.8	173	0	2	5	3
Marquard, R.	BU	TCBA	.214	.298	.238	.536	.024	.119	.429	-2.1	3.0	2.2	48	0	1	1	0
Delahanty, J.	BU	TCBA	.213	.300	.257	.556	.044	.172	.500	-16.1	36.0	2.9	470	1	5	3	2
McBride, G.	BU	TCBA	.209	.261	.237	.498	.028	.096	.393	-38.6	34.3	2.0	602	1	3	19	4
Merkle, F.	BU	TCBA	.205	.243	.250	.492	.045	.121	.406	-37.7	35.4	2.0	606	0	0	5	9
Katon, N.	BU	TCBA	.201	.231	.291	.523	.090	.131	.401	-12.7	12.2	1.9	214	0	1	2	4
Criger, L.	BU	TCBA	.185	.267	.198	.464	.012	.117	.368	-39.3	27.7	1.7	565	0	3	9	3
Stark, D.	BU	TCBA	.185	.313	.185	.498	.000	.296	.591	7	2.5	3.0	32	0	0	0	0
Simon, M.	BU	TCBA	.176	.176	.176	.353	.000	.000	.214	-2.1	.5	1.0	17	0	0	0	0
Reilley, D.	BU	TCBA	.161	.212	.161	.373	.000	.145	.365	-5.6	3.1	1.5	69	0	0	3	0
Bender, C.	BU	TCBA	.126	.196	.146	.342	.019	.117	.266	-12.6	3.0	.8	115	0	0	2	0
Raymond, B.	BU	тсва	.117	.188	.146	.333	.029	.117	.255	-13.4	3.1	.8	117	0	0	5	0
Messenger, B.	BU	TCBA	.112	.212	.112	.324	.000	.155	.321	-14.8	3.9	1.0	132	0	0	0	1
Collins, R.	BU	TCBA	.100	.100	.133	.233	.033	.033	.143	-5.0	.3	.3	32	0	0	2	0
Dorner, G.	BU	тсва	.100	.100	.100	.200	.000	.000	.111	-1.8	.1	.3	10	0	0	0	0
Liebhardt, G.	BU	TCBA	.100	.100	.100	.200	.000	.000	.111	-1.8		.3	10	0	0	0	0
Brown, B.	BU	TCBA	.077	.143	.077	.220	.000	.077	.154	-6.6	.3	.2	42	0	0	0	0
Coakley, A.	BU	TCBA	.000	.000	.000	.000	.000	.000	.000	-1.5	.0	.0	6	0	0	0	0
Buffalo Mules			.240	.302	.302	.604	.063	.174	.551	-132.3	503.6	3.2	5807	17	43	85	46
		1															



Hereford Highlanders Draft Picks

1-Art Fletcher 2-Clyde Engle 3-Bill Rariden 4-Fred Anderson 5-Kirby White 6-Kaiser Wilhelm 7-Gus Getz 8-Champ Osteen





12 Pitchers	Tm	Lg	W	L	PCT	SV	ERA	G	GS	CG	SHO	QS	IP	Н	R	ER	HR	SO	BB		
Waller, R.	HH	TCBA	0	0	-	0	.00	1	0	0	0	0	1.0	0	0	0	0	1	1		
Moore, E.	HH	TCBA	13	19	.406	2	2.06	39	32	23	3	19	288.1	218	103	66	3	182	85		
Ames, R.	HH	TCBA	10	16	.385	1	2.93	32	28	20	2	14	242.2	202	109	79	2	205	89		
Hall, S.	HH	TCBA	3	5	.375	2	3.10	19	4	3	0	3	49.1	50	18	17	2	21	16		
Graham, B.	HH	TCBA	4	16	.200	0	3.28	22	21	9	1	7	178.1	196	95	65	2	88	56		
Griffith, C.	HH	TCBA	3	2	.600	0	3.72	8	4	3	0	1	46.0	55	26	19	0	25	15		
Anderson, F.	HH	TCBA	0	1	.000	0	4.15	1	1	0	0	0	8.2	9	5	4	0	6	2		
White, K.	HH	TCBA	4	12	.250	0	4.40	22	18	7	1	6	141.0	158	100	69	9	89	61		
Van Dyke, B.	HH	TCBA	0	0	-	0	4.54	23	0	0	0	0	41.2	46	27	21	0	37	12		
Wilhelm, K.	HH	TCBA	6	13	.316	0	4.70	27	19	11	1	6	168.2	218	108	88	3	62	61		
Lush, J.	HH	TCBA	7	19	.269	0	5.24	32	27	16	1	8	202.2	284	153	118	3	85	70		
Osteen, C.	HH	TCBA	0	1	.000	0	13.50	2	0	0	0	0	2.0	8	6	3	0	1	2		
Hereford Highlanders			50	104	.325	5	3.61	228	154	92	9	64	1370.1	1444	750	549	24	802	470		
12 Pitchers	Tm	Lg	SUP	/9	R/9	ERA	BF/9	BR/9	H/9	BB/9	sc)/9 H	IR/9 E	RPT	OBA	BF	BR	IBB	НВ	WP	BK
12 Pitchers Waller, R.	Tm HH	Lg TCBA	SUP	2/9 .0	R/9 .00	ERA .00	BF/9 36.0	BR/9 9.0	H/9 .0			0/9 H 9.0	HR/9 E	RPT	0BA .000	BF 4	BR 1	IBB 0	HB 0	WP 0	<u>вк</u> 0
) 9										
Waller, R.	HH	TCBA	2	.0 .9	.00	.00	36.0	9.0	.0	9.0) 9 ; 5	9.0	.00	.3	.000	4	1	0	0	0	0
Waller, R. Moore, E.	HH HH	TCBA TCBA	2	.0 .9	.00 3.22	.00 2.06	36.0 36.6	9.0 9.7	.0 6.8	9.0 2.6) 9 5 5 8 7).0 5.7	.00 .09	.3 27.9 0	.000 .208	4 1174	1 310	0 3	0 10	0 3	0 0
Waller, R. Moore, E. Ames, R.	HH HH HH	TCBA TCBA TCBA	2 2 1	.0 .9 .5 .5	.00 3.22 4.04	.00 2.06 2.93	36.0 36.6 38.6	9.0 9.7 11.3	.0 6.8 7.5	9.0 2.6 3.3) 9 5 5 8 7 9 3	9.0 5.7 7.6	.00 .09 .07	.3 27.9 0 9	.000 .208 .222	4 1174 1042	1 310 304	0 3 0	0 10 13	0 3 13	0 0 0
Waller, R. Moore, E. Ames, R. Hall, S.	HH HH HH HH	TCBA TCBA TCBA TCBA	2 2 1 2	.0 2.9 2.5 .5 2.3	.00 3.22 4.04 3.28	.00 2.06 2.93 3.10	36.0 36.6 38.6 37.4	9.0 9.7 11.3 12.6	.0 6.8 7.5 9.1	9.0 2.6 3.3 2.9) 9 5 5 5 7 9 3 5 4	9.0 5.7 7.6 8.8	.00 .09 .07 .36	.3 27.9 0 9	.000 .208 .222 .279	4 1174 1042 205	1 310 304 69	0 3 0 0	0 10 13 3	0 3 13	0 0 0 0
Waller, R. Moore, E. Ames, R. Hall, S. Graham, B.	HH HH HH HH	TCBA TCBA TCBA TCBA TCBA	2 2 1 2 2	.0 2.9 2.5 .5 2.3 2.3	.00 3.22 4.04 3.28 4.79	.00 2.06 2.93 3.10 3.28	36.0 36.6 38.6 37.4 40.0	9.0 9.7 11.3 12.6 12.7	.0 6.8 7.5 9.1 9.9	9.0 2.6 3.3 2.9 2.6) 9 5 5 8 7 9 3 5 4 9 4	9.0 5.7 7.6 3.8 4.4	.00 .09 .07 .36 .10	.3 27.9 0 9 -7.0	.000 .208 .222 .279 .276	4 1174 1042 205 792	1 310 304 69 251	0 3 0 0 5	0 10 13 3 4	0 3 13 0 4	0 0 0 0
Waller, R. Moore, E. Ames, R. Hall, S. Graham, B. Griffith, C.	HH HH HH HH HH	TCBA TCBA TCBA TCBA TCBA TCBA	2 2 1 2 2 3	.0 2.9 2.5 .5 2.3 2.3 3.1	.00 3.22 4.04 3.28 4.79 5.09	.00 2.06 2.93 3.10 3.28 3.72	36.0 36.6 38.6 37.4 40.0 41.9	9.0 9.7 11.3 12.6 12.7 13.7	.0 6.8 7.5 9.1 9.9 10.8	9.0 2.6 3.3 2.9 2.6 2.9) 9 5 5 7 9 3 5 4 9 4 9 4	9.0 5.7 7.6 3.8 4.4 4.9	.00 .09 .07 .36 .10 .00	.3 27.9 0 9 -7.0 -4.0	.000 .208 .222 .279 .276 .291	4 1174 1042 205 792 214	1 310 304 69 251 70	0 3 0 0 5	0 10 13 3 4 0	0 3 13 0 4	0 0 0 0 0
Waller, R. Moore, E. Ames, R. Hall, S. Graham, B. Griffith, C. Anderson, F.	HH HH HH HH HH HH	TCBA TCBA TCBA TCBA TCBA TCBA TCBA	2 2 1 2 3 3	.0 2.9 2.5 2.3 2.3 3.1 2.4	.00 3.22 4.04 3.28 4.79 5.09 5.19	.00 2.06 2.93 3.10 3.28 3.72 4.15	36.0 36.6 38.6 37.4 40.0 41.9 40.5	9.0 9.7 11.3 12.6 12.7 13.7 10.4	.0 6.8 7.5 9.1 9.9 10.8 9.3	9.0 2.6 3.3 2.9 2.6 2.9 1.0	9 9 5 5 7 3 7 3 3 4 4 4 5 4 5 5	0.0 5.7 7.6 3.8 4.4 4.9 5.2	.00 .09 .07 .36 .10 .00	.3 27.9 0 9 -7.0 -4.0 -1.2 -23.1	.000 .208 .222 .279 .276 .291 .250	4 1174 1042 205 792 214 39	1 310 304 69 251 70 10	0 3 0 5 0 1	0 10 13 3 4 0 0	0 3 13 0 4 0 0	0 0 0 0 0
Waller, R. Moore, E. Ames, R. Hall, S. Graham, B. Griffith, C. Anderson, F. White, K.	HH HH HH HH HH HH HH	TCBA TCBA TCBA TCBA TCBA TCBA TCBA	2 2 1 2 2 3 2	.0 2.9 2.5 2.3 2.3 2.3 2.4 2.4 .0	.00 3.22 4.04 3.28 4.79 5.09 5.19 6.38	.00 2.06 2.93 3.10 3.28 3.72 4.15 4.40	36.0 36.6 38.6 37.4 40.0 41.9 40.5 41.2	9.0 9.7 11.3 12.6 12.7 13.7 10.4 14.4	.0 6.8 7.5 9.1 9.9 10.8 9.3 10.1	9.0 2.6 3.3 2.9 2.6 2.9 1.0 3.9	0 9 5 5 7 3 7 3 7 3 7 4 4 0 4 0 6 9 5 8 8	0.0 5.7 7.6 3.8 4.4 4.9 5.2 5.7	.00 .09 .07 .36 .10 .00 .00 .57 .00	.3 27.9 0 9 -7.0 -4.0 -1.2 -23.1 -7.4	.000 .208 .222 .279 .276 .291 .250 .282	4 1174 1042 205 792 214 39 646	1 310 304 69 251 70 10 226	0 3 0 5 0 1 0	0 10 13 3 4 0 0 7	0 3 13 0 4 0 0	0 0 0 0 0 0 1
Waller, R. Moore, E. Ames, R. Hall, S. Graham, B. Griffith, C. Anderson, F. White, K. Van Dyke, B.		TCBA TCBA TCBA TCBA TCBA TCBA TCBA TCBA	2 2 1 2 2 3 2 3 3	.0 2.9 2.5 2.3 2.3 2.3 2.3 2.4 2.4 2.4 2.3	.00 3.22 4.04 3.28 4.79 5.09 5.19 6.38 5.83	.00 2.06 2.93 3.10 3.28 3.72 4.15 4.40 4.54	36.0 36.6 38.6 37.4 40.0 41.9 40.5 41.2 39.5	9.0 9.7 11.3 12.6 12.7 13.7 10.4 14.4 12.5	.0 6.8 7.5 9.1 9.9 10.8 9.3 10.1 9.9	9.0 2.6 3.3 2.9 2.6 2.9 1.0 3.9 2.6	0 9 5 5 3 7 3 3 4 4 6 6 5 8 5 8 3 3	0.0 5.7 7.6 3.8 4.4 4.9 5.2 5.7 3.0	.00 .09 .07 .36 .10 .00 .00 .57 .00 .16	.3 27.9 0 9 -7.0 -4.0 -1.2 -23.1 -7.4 -33.1	.000 .208 .222 .279 .276 .291 .250 .282 .274	4 1174 1042 205 792 214 39 646 183	1 310 304 69 251 70 10 226 58	0 3 0 5 0 1 0 0	0 10 13 3 4 0 0 7 0	0 3 13 0 4 0 0 2 0	0 0 0 0 0 0 1
Waller, R. Moore, E. Ames, R. Hall, S. Graham, B. Griffith, C. Anderson, F. White, K. Van Dyke, B. Wilhelm, K.		TCBA TCBA TCBA TCBA TCBA TCBA TCBA TCBA	2 2 1 2 2 2 3 3 2 3 3 3	.0 9.9 9.5 .5 9.3 9.3 9.4 .0 9.3 9.6	.00 3.22 4.04 3.28 4.79 5.09 5.19 6.38 5.83 5.76 6.79	.00 2.06 2.93 3.10 3.28 3.72 4.15 4.40 4.54 4.70	36.0 36.6 38.6 37.4 40.0 41.9 40.5 41.2 39.5 41.5	9.0 9.7 11.3 12.6 12.7 13.7 10.4 14.4 12.5 15.3	.0 6.8 7.5 9.1 9.9 10.8 9.3 10.1 9.9 11.6	9.0 2.6 3.3 2.9 2.6 2.9 1.0 3.9 2.6 3.3	0 9 5 5 3 7 3 7 4 4 0 6 5 8 3 3 3 3	0.0 5.7 7.6 3.8 4.4 4.9 5.2 5.7 3.0 3.3	.00 .09 .07 .36 .10 .00 .00 .57 .00 .16	.3 27.9 0 9 -7.0 -4.0 -1.2 -23.1 -7.4 -33.1 -52.0	.000 .208 .222 .279 .276 .291 .250 .282 .274 .316	4 1174 1042 205 792 214 39 646 183 777	1 310 304 69 251 70 10 226 58 287	0 3 0 5 0 1 0 0 0	0 10 13 3 4 0 0 7 0 8	0 3 13 0 4 0 0 2 0 2	0 0 0 0 0 0 1 0
Waller, R. Moore, E. Ames, R. Hall, S. Graham, B. Griffith, C. Anderson, F. White, K. Van Dyke, B. Wilhelm, K. Lush, J.		TCBA TCBA TCBA TCBA TCBA TCBA TCBA TCBA	2 2 1 2 2 3 2 3 3 3	.0 .9 .5 .3 .1 .4 .0 .3 .4 .0 .3 .4 .0 .3 .0 .2 .3 .1 .4 .0 .3 .3 .3 .1 .4 .0 .3 .3 .3 .3 .4 .5 .3 .3 .3 .3 .4 .5 .3 .3 .3 .3 .3 .3 .3 .3 .3 .3	.00 3.22 4.04 3.28 4.79 5.09 5.19 6.38 5.83 5.76 6.79	.00 2.06 2.93 3.10 3.28 3.72 4.15 4.40 4.54 4.70 5.24	36.0 36.6 38.6 37.4 40.0 41.9 40.5 41.2 39.5 41.5 43.4	9.0 9.7 11.3 12.6 12.7 13.7 10.4 14.4 12.5 15.3 15.9	.0 6.8 7.5 9.1 9.9 10.8 9.3 10.1 9.9 11.6 12.6	9.0 2.6 3.3 2.9 2.6 2.9 1.0 3.9 2.6 3.3 3.0	0 9 5 5 3 7 3 3 5 4 0 6 5 8 3 3 3 3 0 4	9.0 5.7 7.6 3.8 4.4 4.9 5.2 5.7 3.0 3.3 3.8	.00 .09 .07 .36 .10 .00 .00 .57 .00 .16 .13 .00	.3 27.9 0 9 -7.0 -4.0 -1.2 -23.1 -7.4 -33.1 -52.0	.000 .208 .222 .279 .276 .291 .250 .282 .274 .316 .324	4 1174 1042 205 792 214 39 646 183 777 978	1 310 304 69 251 70 10 226 58 287 359	0 3 0 5 0 1 0 0 0 3	0 10 13 3 4 0 0 7 0 8	0 3 13 0 4 0 0 2 0 2 0 2 10	0 0 0 0 0 0 1 0 0

29 Players	Tm	Lg	AVG	G	AB	R	Н	2B	3 B	HR	TB	RBI	SO	BB	ASB	SB	CS	SBP	GDP
Griffith, C.	HH	TCBA	.400	8	15	1	6	0	0	0	6	0	2	0	0	0	0		0
Wilhelm, K.	HH	TCBA	.281	27	57	5	16	2	3	0	24	7	7	1	0	0	0	-	0
Lush, J.	HH	TCBA	.267	41	86	9	23	6	0	0	29	8	13	1	1	1	0	100.0	4
Evers, J.	HH	TCBA	.253	110	403	50	102	21	7	0	137	46	47	63	21	18	3	85.7	5
Moran, P.	HH	TCBA	.250	25	92	7	23	5	0	1	31	8	8	7	0	0	0	-	2
Anderson, F.	HH	TCBA	.250	1	4	1	1	0	0	0	1	0	0	0	0	0	0	-	0
Lumley, H.	HH	TCBA	.246	47	138	8	34	5	1	0	41	9	10	4	1	1	0	100.0	2
Engle, C.	HH	TCBA	.237	118	455	56	108	21	5	3	148	40	40	58	17	12	5	70.6	7
Phelps, E.	HH	TCBA	.226	76	217	20	49	15	1	0	66	21	28	24	2	1	1	50.0	3
Lyon, D.	HH	TCBA	.224	131	495	35	111	24	3	1	144	60	118	24	0	0	0	-	16
Lobert, H.	HH	TCBA	.223	139	489	63	109	16	9	1	146	39	69	58	53	42	11	79.2	4
Paskert, D.	HH	TCBA	.222	103	333	40	74	7	4	0	89	23	38	34	16	11	5	68.8	5
Getz, G.	нн	TCBA	.211	19	57	4	12	2	0	0	14	9	6	1	0	0	0		3
Cree, B.	HH	TCBA	.208	101	317	40	66	3	0	3	78	28	43	22	8	7	1	87.5	6
Osteen, C.	нн	TCBA	.200	100	300	35	60	6	0	0	66	9	37	49	2	1	1	50.0	7
Fletcher, A.	нн	TCBA	.185	94	330	16	61	1	5	0	72	27	58	6	0	0	0	-	6
Kleinow, R.	нн	TCBA	.180	51	178	21	32	9	2	0	45	21	34	22	4	4	0	100.0	2
Donahue, J.	нн	TCBA	.174	45	149	4	26	2	0	0	28	17	16	12	9	4	5	44.4	5
Hahn, E.	нн	TCBA	.161	152	534	44	86	10	0	1	99	41	84	65	15	11	4	73.3	11
Rariden, B.	нн	TCBA	.150	30	100	3	15	3	0	0	18	1	20	2	1	0	1	.0	5
Moore, E.	нн	TCBA	.135	39	96	7	13	2	0	0	15	6	21	13	3	3	0	100.0	4
White, K.	нн	TCBA	.114	22	44	3	5	0	1	0	7	3	5	0	0	0	0	-	1
Strunk, A.	нн	TCBA	.109	25	64	4	7	0	0	0	7	3	11	4	8	5	3	62.5	1
Graham, B.	нн	TCBA	.102	22	59	2	6	0	0	0	6	2	10	4	0	0	0	-	0
Siner, H.	нн	TCBA	.100	11	30	0	3	0	0	0	3	1	4	3	0	0	0		2
Ames, R.	HH	TCBA	.050	32	80	5	4	0	0	0	4	5	10	6	0	0	0	<u>-</u>	3
Hall, S.	нн	TCBA	.000	19	11	1	0	0	0	0	0	1	0	0	0	0	0		0
Van Dyke, B.	HH	TCBA	.000	23	11	1	0	0	0	0	0	0	1	0	0	0	0	-	2
Waller, R.	HH	TCBA	-	1	0	0	0	0	0	0	0	0	0	0	0	0	0		0
Hereford Highlanders			.205	1612	5144	485	1052	160	41	10	1324	435	740	483	161	121	40	75.2	106

2.10 PM

🛩 🖬 🗟 🖻 🔟

29 Players	Tm	Lg	AVG	OBP	SLG	OPS	ISO	SECA	TA	RCON	RC	RC/G	PA	IBB	HBP	SH	SF
Griffith, C.	HH	TCBA	.400	.400	.400	.800	.000	.000	.667	.5	2.4	7.2	15	0	0	0	0
Wilhelm, K.	HH	TCBA	.281	.293	.421	.714	.140	.158	.610	2	7.1	4.6	59	0	0	1	0
Lush, J.	HH	TCBA	.267	.300	.337	.637	.070	.093	.507	-1.5	7.8	3.1	90	0	3	0	0
Evers, J.	HH	TCBA	.253	.354	.340	.694	.087	.280	.712	7.8	56.0	4.7	480	2	2	8	4
Moran, P.	HH	TCBA	.250	.303	.337	.640	.087	.163	.535	-1.7	9.4	3.5	101	0	0	2	0
Anderson, F.	HH	TCBA	.250	.250	.250	.500	.000	.000	.333	3	.3	2.3	4	0	0	0	0
Lumley, H.	HH	TCBA	.246	.273	.297	.570	.051	.087	.443	-6.2	11.4	2.8	149	0	1	6	0
Engle, C.	HH	TCBA	.237	.325	.325	.650	.088	.231	.610	-4.2	51.5	3.8	520	0	1	6	0
Phelps, E.	HH	TCBA	.226	.312	.304	.616	.078	.189	.552	-4.9	22.5	3.4	253	0	4	6	2
Lyon, D.	HH	TCBA	.224	.259	.291	.549	.067	.115	.422	-25.9	35.0	2.3	527	1	1	0	6
Lobert, H.	HH	TCBA	.223	.328	.299	.627	.076	.258	.673	-1.7	57.6	3.8	578	1	20	8	3
Paskert, D.	HH	TCBA	.222	.294	.267	.562	.045	.165	.498	-14.6	27.8	2.7	372	2	0	5	0
Getz, G.	HH	TCBA	.211	.224	.246	.470	.035	.053	.313	-4.7	2.5	1.4	58	0	0	0	0
Cree, B.	HH	TCBA	.208	.274	.246	.520	.038	.126	.442	-17.5	23.1	2.4	352	0	7	5	1
Osteen, C.	HH	TCBA	.200	.311	.220	.531	.020	.183	.468	-14.5	24.1	2.5	364	1	0	14	1
Fletcher, A.	HH	TCBA	.185	.209	.218	.427	.033	.052	.302	-32.4	14.6	1.4	344	1	5	0	3
Kleinow, R.	HH	TCBA	.180	.273	.253	.526	.073	.219	.493	-8.5	14.6	2.6	208	1	2	3	3
Donahue, J.	HH	TCBA	.174	.245	.188	.433	.013	.087	.346	-15.3	6.4	1.3	168	2	2	5	0
Hahn, E.	HH	TCBA	.161	.255	.185	.441	.024	.159	.387	-44.4	28.8	1.7	608	0	4	1	4
Rariden, B.	HH	TCBA	.150	.165	.180	.345	.030	.040	.220	-13.3	2.1	.6	105	0	0	2	1
Moore, E.	HH	TCBA	.135	.239	.156	.395	.021	.188	.356	-8.9	4.2	1.3	112	0	0	3	0
White, K.	HH	TCBA	.114	.152	.159	.311	.045	.045	.225	-6.2	1.1	.7	48	0	2	2	0
Strunk, A.	HH	TCBA	.109	.171	.109	.281	.000	.094	.279	-9.7	1.3	.6	70	0	1	0	1
Graham, B.	HH	TCBA	.102	.159	.102	.260	.000	.068	.189	-9.2	1.2	.6	65	0	0	2	0
Siner, H.	HH	TCBA	.100	.182	.100	.282	.000	.100	.207	-4.4	.5	.4	33	0	0	0	0
Ames, R.	HH	TCBA	.050	.126	.050	.176	.000	.075	.139	-14.8	.6	.2	88	0	1	1	0
Hall, S.	HH	TCBA	.000	.000	.000	.000	.000	.000	.000	-2.8	.0	.0	13	0	0	2	0
Van Dyke, B.	HH	TCBA	.000	.000	.000	.000	.000	.000	.000	-2.8	0	0	11	0	0	0	0
Waller, R.	HH	TCBA		-		-	-	-		.0	-	-	0	0	0	0	0
Hereford Highlanders			.205	.279	.257	.536	.053	.163	.468	-262.1	394.5	2.4	5795	11	56	82	29

FINISH LINE

	w	L	РСТ	GB	Mg #	STRK	Last 10	Home	Away	1 Run	X-Inn
TCBA Origins 1909 MLB											
Don Mahley Division											
South Starrucca Ainspans	92	61	.601	-	Х	L 1	6-4	45-31	47-30	22-14	8-4
Hyde Park Vitamen	87	67	.565	5.5	-	W 1	6-4	39-38	48-29	17-22	5-11
Cleveland Spiders	83	71	.539	9.5	-	W 1	6-4	43-34	40-37	24-23	7-9
Long Island Islanders	31	123	.201	61.5		L 1	2-8	14-63	17-60	12-25	3-11
Stu McCorkindale Division											
Bradenton Buckeyes	97	57	.630	-	Х	W 2	5-5	48-29	49-28	37-17	9-4
Cleveland Naps	84	70	.545	13.0	-	L 2	4-6	44-33	40-37	25-25	10-11
Bergen Barflies	65	89	.422	32.0	-	W 1	5-5	28-49	37-40	17-31	8-11
Mexicali Mallards	63	91	.409	34.0	-	L 1	6-4	31-46	32-45	26-28	7-15
Bill Kirwin Division											
Pittsburgh Rebels	93	61	.604	-	Х	L 1	4-6	48-29	45-32	29-26	11-10
Mimosa Mirthmakers	81	73	.526	12.0	-	L 3	4-6	42-35	39-38	23-23	9-3
Waukesha Freemen	75	79	.487	18.0		W 3	9- 1	36-41	39-38	23-28	9-7
Grand Rapids Wolverines	72	82	.468	21.0		W 1	3-7	35-42	37-40	25-27	4-5
Richard Seitz Division											
London Tecumsehs	99	55	.643	-	Х	W 2	6-4	50-27	49-28	26-15	12-4
Turin Mountaineers	84	69	.549	14.5		L 2	7-3	47-30	37-39	16-19	8-4
Buffalo Mules	75	79	.487	24.0	-	L 2	4-6	34-43	41-36	18-15	7-5
Hereford Highlanders	50	104	.325	49.0	-	W 2	3-7	23-54	27-50	22-24	6-9

FINAL STANDINGS – 1910 TCBA ORIGINS

16 Teams	AVG	OBP	SLG	G	AB	н	2B	3 B	HR	R	R/G	SO	BB	LOB	SB	CS	SBP
Turin Mountaineers	.260	.314	.341	153	5237	1360	214	68	26	719	4.7	626	401	1066	168	57	74.7
Hyde Park Vitamen	.255	.310	.307	154	5353	1366	160	49	7	678	4.4	569	393	1149	208	69	75.1
South Starrucca Ainspans	.253	.318	.330	153	5287	1336	210	59	27	748	4.9	560	451	1184	95	27	77.9
Mimosa Mirthmakers	.252	.310	.317	154	5239	1322	172	57	18	616	4.0	606	407	1117	115	44	72.3
Bradenton Buckeyes	.246	.310	.309	154	5185	1273	196	51	11	633	4.1	630	457	1117	216	56	79.4
Pittsburgh Rebels	.246	.301	.321	154	5226	1283	198	60	25	684	4.4	599	391	1034	224	77	74.4
Cleveland Spiders	.243	.314	.297	154	5166	1255	178	46	3	618	4.0	642	512	1174	181	68	72.7
Grand Rapids Wolverines	.240	.309	.303	154	5205	1251	203	52	7	628	4.1	587	482	1161	132	41	76.3
Buffalo Mules	.240	.302	.302	154	5193	1244	187	48	14	567	3.7	680	438	1121	214	73	74.6
Cleveland Naps	.239	.322	.313	154	5203	1246	200	71	13	687	4.5	661	582	1166	243	82	74.8
London Tecumsehs	.237	.301	.293	154	5236	1242	165	53	7	648	4.2	631	444	1099	167	61	73.2
Waukesha Freemen	.230	.302	.300	154	5183	1194	186	73	9	635	4.1	667	495	1087	246	94	72.4
Bergen Barflies	.224	.293	.286	154	5218	1169	176	52	14	578	3.8	733	484	1088	177	61	74.4
Mexicali Mallards	.210	.276	.268	154	5099	1070	185	46	6	490	3.2	721	421	1074	167	61	73.2
Hereford Highlanders	.205	.279	.257	154	5144	1052	160	41	10	485	3.1	740	483	1117	121	40	75.2
Long Island Islanders	.200	.263	.250	154	5079	1016	150	36	10	416	2.7	732	421	1025	76	46	62.3
TCBA Origins 1909 MLB	.236	.302	.300	1231	83253	19679	2940	862	207	9830	8.0	10384	7262	17779	2750	957	74.2

Turin led the leagues in hitting, slugging and doubles, but South Starrucca led in scoring and home runs while being the toughest team to strike out. Waukesha led in triples and stolen bases. The Cleveland Naps led in OBP with a league best 582 walks.

🖻 🖶 🗧 🗖

46 Teams	EDA	~	~~	CUO.	00	C)/	10	ш		ED	uв	80	DD	uр		ВИ	OBA
16 Teams	ERA	G	CG	SHO	QS	SV	IP	Н	R	ER	HR	SO	BB	HB	WP	BK	OBA
London Tecumsehs	2.36	154	87	20	109	7	1397.2	1080	444	367	6	781	440	53	31	1	.215
Bergen Barflies	2.44	154	81	19	78	9	1388.2	1089	592	377	9	650	359	51	11	1	.212
Cleveland Spiders	2.52	154	120	17	95	4	1389.2	1171	538	389	11	490	418	47	18	1	.226
Bradenton Buckeyes	2.57	154	65	19	106	31	1392.2	1064	540	398	7	700	487	47	18	0	.209
Mimosa Mirthmakers	2.62	154	65	18	94	13	1369.2	1178	570	398	10	571	467	54	16	2	.231
Pittsburgh Rebels	2.65	154	102	22	97	10	1395.1	1173	516	411	12	724	405	52	22	0	.225
South Starrucca Ainspans	2.71	153	55	10	77	29	1374.1	1188	587	414	15	613	506	54	24	2	.231
Hyde Park Vitamen	2.72	154	64	14	98	13	1389.1	1185	574	420	18	646	457	46	18	5	.228
Turin Mountaineers	2.82	153	73	16	88	12	1367.0	1079	581	429	9	551	455	53	25	1	.212
Waukesha Freemen	2.98	154	78	13	89	9	1389.0	1347	623	460	16	477	393	46	18	1	.253
Mexicali Mallards	3.05	154	66	12	78	11	1386.1	1309	700	470	10	746	510	59	24	1	.246
Buffalo Mules	3.08	154	90	21	90	9	1371.1	1213	584	469	14	689	492	52	37	2	.238
Cleveland Naps	3.10	154	86	12	89	10	1386.1	1274	623	478	23	708	406	49	25	0	.244
Grand Rapids Wolverines	3.17	154	74	18	75	6	1364.2	1256	674	480	12	641	462	51	40	1	.240
Hereford Highlanders	3.61	154	92	9	64	5	1370.1	1444	750	549	24	802	470	54	34	1	.268
Long Island Islanders	4.52	154	59	3	49	7	1357.0	1629	934	681	11	595	535	58	37	2	.294
TCBA Origins 1909 MLB	2.93	1231	1257	243	1376	185	22089.1	19679	9830	7190	207	10384	7262	826	398	21	.236

London led the league in ERA, allowing only 6 home runs while pitching the most innings. Bradenton had the most saves (31) and Pittsburgh the most shutouts (22). Hyde Park committed the most balks (5) while Grand Rapids had the most wild pitches (40). Bradenton had the lowest OBA (.209) and Bergen issued the fewest walks. Hereford led the league with 802 strikeouts and Mexicali hit the most batters (59).

🗁 🖬 | 🖷 🗏 🛄

16 Teams	FLD	G	PO	А	Е	DP	TP	РВ	OSB	ocs	OSBP	OSBA	DER	UER	UERP
London Tecumsehs	.975	154	4193	1880	153	134	0	11	107	57	65.2	.689	.730	77	17.3
Buffalo Mules	.973	154	4114	1915	169	125	0	14	133	45	74.7	.873	.709	115	19.7
Pittsburgh Rebels	.970	154	4186	1849	185	101	0	15	111	41	73.0	.716	.718	105	20.3
Bradenton Buckeyes	.965	154	4178	1864	218	98	0	21	80	46	63.5	.517	.732	142	26.3
Cleveland Spiders	.965	154	4169	1996	225	114	0	11	158	54	74.5	1.023	.725	149	27.7
Waukesha Freemen	.965	154	4167	2033	228	118	0	9	200	74	73.0	1.296	.698	163	26.2
Cleveland Naps	.964	154	4159	1923	226	118	0	11	184	67	73.3	1.195	.696	145	23.3
Mimosa Mirthmakers	.964	154	4109	1911	225	120	0	28	180	72	71.4	1.183	.715	172	30.2
Hyde Park Vitamen	.964	154	4168	1909	229	103	0	20	162	55	74.7	1.049	.715	154	26.8
South Starrucca Ainspans	.962	153	4123	1948	241	120	0	24	132	55	70.6	.864	.711	173	29.5
Turin Mountaineers	.958	153	4101	1979	266	86	0	14	140	56	71.4	.922	.729	152	26.2
Grand Rapids Wolverines	.957	154	4094	1844	269	103	0	19	225	60	78.9	1.484	.694	194	28.8
Hereford Highlanders	.956	154	4111	1785	269	124	0	28	214	85	71.6	1.405	.656	201	26.8
Mexicali Mallards	.954	154	4159	1884	291	107	0	11	214	64	77.0	1.389	.681	230	32.9
Long Island Islanders	.953	154	4071	1971	299	134	0	18	237	63	79.0	1.572	.640	253	27.1
Bergen Barflies	.950	154	4166	1854	318	95	0	24	273	63	81.3	1.769	.718	215	36.3
TCBA Origins 1909 MLB	.962	1231	66268	30545	3811	1800	0	278	2750	957	74.2	1.120	.704	2640	26.9

London led in fielding, allowed the fewest unearned runs, and tied Long Island in Double Plays. Waukesha had the fewest passed balls and the most assists. Bradenton allowed the least stolen bases (80) and Bergen the most (273). Hereford threw out the most base stealers (85) but Bradenton threw out 36.5% of opposing thieves.

	0.0	ЦВ	C C		PP	C 1	DE	ME	PD	м	14/4	CIM		-	ви	ш
TCBA Origins 1909 MLB	SO	HP	CS	LI	BR	CL	BE	ME	PR	MI	WA	GW	LT	τu	BU	HH
Don Mahley Division																
South Starrucca Ainspans		9-9	9-9	14-4	3-5	5-3	5-3	5-3	5-4	7-2	6-3	6-3	5-3	2-5	5-3	6-2
Hyde Park Vitamen	9-9		7-11	16-2	5-3	4-4	6-2	7-1	2-7	6-3	5-4	5-4	3-5	4-4	3-5	5-3
Cleveland Spiders	9-9	11-7		13-5	2-6	3-5	5-3	6-2	5-4	6-3	3-6	5-4	1-7	4-4	5-3	5-3
Long Island Islanders	4-14	2-16	5-13		2-6	1-7	3-5	4-4	2-7	1-8	1-8	1-8	1-7	0-8	3-5	1-7
Stu McCorkindale Division																
Bradenton Buckeyes	5-3	3-5	6-2	6-2		12-6	13-5	7-11	5-3	5-3	4-4	5-3	6-3	8- 1	7-2	5-4
Cleveland Naps	3- 5	4-4	5-3	7-1	6-12		11-7	12-6	4-4	2-6	5-3	4-4	3- 6	5-4	6-3	7-2
Bergen Barflies	3- 5	2-6	3-5	5-3	5-13	7-11		10- 8	2-6	3- 5	4-4	3-5	1- 8	4-5	5-4	8-1
Mexicali Mallards	3- 5	1-7	2-6	4-4	11-7	6-12	8-10		3-5	2-6	4-4	4-4	5-4	1- 8	6-3	3-6
Bill Kirwin Division																
Pittsburgh Rebels	4-5	7-2	4-5	7-2	3-5	4-4	6-2	5-3		9-9	8-10	12-6	3- 5	5-3	8- 0	8-0
Mimosa Mirthmakers	2-7	3-6	3-6	8- 1	3- 5	6-2	5-3	6-2	9-9		8-10	8-10	4-4	5-3	4-4	7-1
Waukesha Freemen	3-6	4-5	6-3	8- 1	4-4	3- 5	4-4	4-4	10-8	10- 8		10-8	0-8	3- 5	1-7	5-3
Grand Rapids Wolverines	3-6	4-5	4-5	8-1	3- 5	4-4	5-3	4-4	6-12	10-8	8-10		4-4	2-6	3-5	4-4
Richard Seitz Division																
London Tecumsehs	3- 5	5-3	7-1	7-1	3-6	6-3	8- 1	4-5	5-3	4-4	8- 0	4-4		10- 8	9-9	16-2
Turin Mountaineers	5-2	4-4	4-4	8-0	1- 8	4-5	5-4	8- 1	3- 5	3-5	5-3	6-2	8-10		8-10	12-6
Buffalo Mules	3- 5	5-3	3-5	5-3	2-7	3-6	4- 5	3-6	0-8	4-4	7-1	5-3	9-9	10- 8		12-6
Hereford Highlanders	2-6	3- 5	3- 5	7-1	4- 5	2-7	1-8	6-3	0-8	1-7	3- 5	4-4	2-16	6-12	6-12	

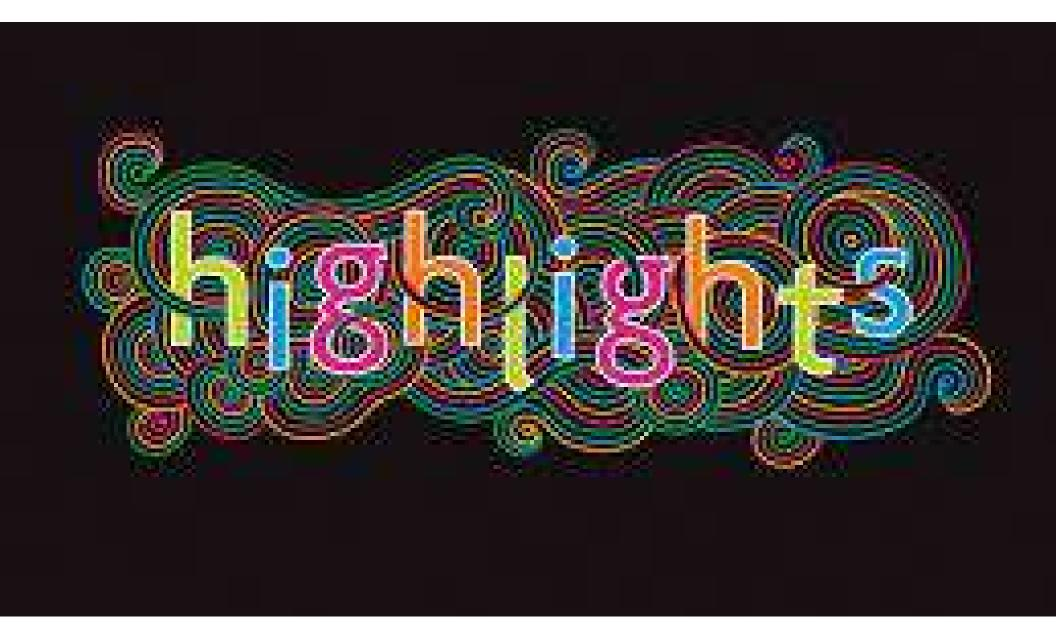
We had four sweeps this year. Pittsburgh swept both Buffalo and Hereford while London swept Waukesha and Turin swept Long Island. Hyde Park (vs Long Island) and London (vs Hereford) each registered 16 wins against their division rivals

StatMaster v5.75 - [U-	-TCB910	- TCBA	Origins	1909 I	MLB - Si	ummary]									_		×
😭 Select Reports M	lulti O	ptions	Windo	w He	elp													- & ×
📽 🖬 🗟 🗄 🔟																		
Batting	AVG	OBP	SLG	G	AB	н	2B	3B	HR	R	R/G	so	BB	LOB	SB	CS	SBP	RRpW
TCBA Origins 1909 MLB	.236	.302	.300	1231	83253	19679	2940	862	207	9830	8.0	10384	7262	17779	2750	957	74.2	9.43
Pitching	ERA	G	CG	SHO	QS	sv	IP	H	4	RE	R HR	so	BB	НВ	WP	вк	ОВА	
TCBA Origins 1909 MLB	2.93	1231	1257	243	1376	185 22	089.1	19679	983	0 719	207	10384	7262	826	398	21	.236	
Fielding	FLD	G	PO	4	<u>е</u>	DP	TP	PB	OSB	ocs	OSBP	OSBA	DER	UER	UERP	Č.		
TCBA Origins 1909 MLB	.962	1231	66268	3054	5 3811	1800	0	278	2750	957	74.2	1.120	.704	2640	26.9			

 1909 MLB COMPARISONS

 244/306/311
 7.10 rpg

 2.53 ERA
 .957 Fielding








April 23-Jack Warhop survives 3 errors and 3 walks to no-hit Long Island as Waukesha wins 5-1.

Team		1 2	3		4	5	6		7	8	9		R	Н		E		LOB	D	P					
Waukesha Freemen		4 0	0		0	0	1		0	0	0		5	11		1		10		0					
Long Island Islanders		0 0	0		1	0	0		0	0	0		1	0		3		3		1					
Long Island Islanders	U				÷	ă							ē.												
							Wa	uke	sha				ame 8	-											
NAME	FT		AB	R		BI							IBB					CS G		AVG	PO	A		DP	PB
H. Wagner, ss			4	1	1	0	1	0	0	2	0	1	0	0	0	0	0	0	0	.242	1	4	0	0	
M. Mitchell, rf			5	1	1	0	0	0	0	1	0	0	0	0	0	0	1	0	0	.375	2	0	0	0	
A. Burch, cf			5	0	1	0	0	0	0	1	1	0	0	0	0	0	0	1	0	.321	6	0	0	0	
J. Stahl, 1b			5	1	1	1	0	0	0	1	0	0	0	0	0	0	0	0	0	.265	13	1	1	0	
J. Austin, 3b			5	1	2	0	0	0	0	2	1	0	0	0	0	0	1	0	0	.182	0	1	0	0	
T. Spencer, c			4	0	0	0	0	0	0	0	1	1	0	0	0	0	0	0	0	.000	2	0	0	0	0
F. Isbell, lf			3	0	1	1	0	0	0	1	0	1	0	0	0	0	0	0	0	.071	1	0	0	0	
R. Killefer, 2b			3	1	3	1	0	0	0	3	0	0	0	1	0	0	0	0	0	.300	1	5	0	0	
J. Warhop, p			4	0	1	0	0	0	0	1	0	0	0	0	0	0	0	0	1	.200					
Totals			38	5	11	3	1	0	0	12	3	3	0	1	0	0	2	1	1						
NAME	FT	G SC	IP	н	R	ER	2B	3B	HR	BF	SO	BB	IBB	НВ	SH	SF	WP	BK	IR	ERA					
J. Warhop, W, 1-1		83 9		0	1	0	0	0	0	31	1	3	0	0	0	1	0	0	0	2.65	1	2	0	0	
Totals		200.0000	9.0	0	1	0	0	0	0	31	1	3	0	0	0	1	0	0	0	* 200 No. 6 10 -	27	13	1	0	0
			- 15 A.	1041	100	-	26.9	1.00	17.20		100						154.	2.2.2	62		1944	CARDON A	1.5	- 60 A	- 1987 - 1987
													ame												
NAME	FT		AB	R		BI		3B					IBB		SH			CS G		AVG	PO	A		DP	PB
E. Flick, cf			3	0	0	0	0	0	0	0	0	1	0	0	0	0	0	0	0	.091	1	0	0	0	
G. Browne, rf			4	0	0	0	0	0	0	0	0	0	0	0	0	0	0	0	0	.200	1	0	0	0	
D. White, lf			3	1	0	0	0	0	0	0	0	1	0	0	0	0	0	0	0	.273	4	0	0	0	
B. Sweeney, 3b			4	0	0	0	0	0	0	0	0	0	0	0	0	0	0	0	0	.313	2	2	1	0	
S. McInnis, ss			2	0	0	1	0	0	0	0	0	0	0	0	0	1	0	0	0	.111	1	3	0	1	
J. Atz, 2b			2	0	0	0	0	0	0	0	0	1	0	0	0	0	0	0	0	.240	5	2	1	0	
G. Davis, 1b			3	0	0	0	0	0	0	0	0	0	0	0	0	0	0	0	0	.063	9	1	0	1	
B. Killefer, c			3	0	0	0	0	0	0	0	1	0	0	0	0	0	0	0	0	.000	3	1	1	0	0
P. Stremmel, p			3	0	0	0	0	0	0	0	0	0	0	0	0	0	0	0	0	.000					
Totals			27	1	0	1	0	0	0	0	1	3	0	0	0	1	0	0	0						
NAME	FT	G SC	IP	н	R	ER	2B	3B	HR	BF	SO	BB	IBB	НВ	SH	SF	WP	BK	IR	ERA					
N 101 101 101 101 101 101 101 101							1/			42								0	0	.96			0	0	
P. Stremmel, L, 0-1		53 9	9.0 1	11	5	1	1	0	0	42	3	3	0	1	0	0	0	U	0	.90	1	1	0	0	



April 25-Cy Young beaned Jack Barry, and Del Howard reached on an error, the only base runners in Cy's 10 inning No-hitter, outdueling Lew Moren of Mexicali.

· · · · ·					0																					
Mexicali Mallards at Turin Mounta	aineers																							-		×
Team		1 2	3		4	5	6		7	8	9	10		R		Н		E	LO	B D	P					
Mexicali Mallards	(0 0	0		0	0	0		0	0	0	0		0		0		0		1	2					
Turin Mountaineers		0 0	0		0	0	0		0	0	0	1		1		7		1		3	0					
							ſ	Mex	icali	Malla	ards	(Ga	ame	9)												
NAME	FT		AB	R	HR				HR	TB				HBP					GDP	AVG		0_	A			PB
J. Barry, ss			3	0	0	0	0	0	0	0	0	0	0	1	0	0	1	0	0	.333		1	5	0	1	
C. Milan, rf			4	0	0	0	0	0	0	0	1	0	0	0	0	0	0	0	0	.087	6 10	0	0	0	0	
P. Dougherty, If			4	0	0	0	0	0	0	0	0	0	0	0	0	0	0	0	0	.257		4	0	0	0	
M. McCormick, cf			4	0	0	0	0	0	0	0	0	0	0	0	0	0	0	0	0	.308	3	3	0	0	0	
L. Tannehill, 3b			3	0	0	0	0	0	0	0	1	0	0	0	0	0	0	0	0	.156	5	1	4	0	1	
D. Howard, 1b			3	0	0	0	0	0	0	0	0	0	0	0	0	0	1	0	0	.105	5 1	1	1	0	2	
J. Williams, 2b			3	0	0	0	0	0	0	0	0	0	0	0	0	0	0	0	0	.188		2	2	0	1	
B. Schmidt, c			3	0	0	0	0	0	0	0	1	0	0	0	0	0	0	0	0	.071		6	1	0	0	0
L. Moren, p			3	0	0	0	0	0	0	0	0	0	0	0	0	0	0	0	0	.222	2					
Totals			30	0	0	0	0	0	0	0	3	0	0	1	0	0	2	0	0							
NAME	FT	G SC	IP	H_	R	ER	2B	3B	HR	BF	SO	BB	IBB	HB	SH	SF	WP	BK	IR	ERA						
L. Moren, L, 2-1		76	9.2	7	1	1	2	0	0	33	5	0	0	0	0	0	0	0	0	.65	;	1	2	0	0	
Totals			9.2	7	1	1	2	0	0	33	5	0	0	0	0	0	0	0	0		2	9	15	0	2	0
							Τι	urin	Μοι	untaii	neer	s (C	Same	9)												
NAME	FT		AB	R	HR	BI	2B	3B	HR	TB	SO	BB	IBB	HBP	SH	SF	SB	CS	GDP	AVG		0_	A	E	DP	PB
S. Hofman, cf			4	0	1	0	0	0	0	1	1	0	0	0	0	0	0	0	0	.121	R 10	2	0	0	0	
R. Murray, rf			4	0	0	0	0	0	0	0	1	0	0	0	0	0	0	0	1	.189		2	0	0	0	
J. Hummel, 2b			4	0	0	0	0	0	0	0	0	0	0	0	0	0	0	0	0	.400		0	3	0	0	
E. Lennox, 3b			4	1	1	0	1	0	0	2	0	0	0	0	0	0	0	0	0	.316		1	4	0	0	
B. Abstein, 1b			4	0	2	0	0	0	0	2	0	0	0	0	0	0	0	1	0	.233		4	1	0	0	
B. Lord, If			3	0	0	0	0	0	0	0	0	0	0	0	0	0	0	0	0	.455		4	1	0	0	
H. Heitmuller, ph			1	0	1	1	0	0	0	1	0	0	0	0	0	0	0	0	0	.278		0	0	0	0	
H. Wagner, ss			3	0	0	0	0	0	0	0	2	0	0	0	0	0	0	0	0	.222		2	4	0	0	
L. McLean, c			3	0	1	0	1	0	0	2	1	0	0	0	0	0	0	0	0	.231		4	0	1	0	0
C. Young, p			3	0	1	0	0	0	0	1	0	0	0	0	0	0	0	0	0	.167	'					
Totals			33	1	7	1	2	0	0	9	5	0	0	0	0	0	0	1	1							
NAME	FT	G SC	IP	Н	R	ER	2B	3B	HR	BF	SO	BB	IBE	B HE	3 S⊦	I SF	WP	BK	IR	ER	A					
C. Young, W, 1-2		95	10.0	0	0	0	0	0	0	31	3	0	C) 1	L C) ()	0	0	0 0	1.5	9	1	2	0	0	
Totals			10.0	0	0	0	0	0	0	31	3	0	C) 1	1 0) ()	0	C	0 0			30	15	1	0	0




May 5-Orval Overall walked the bases loaded in the 1st inning, but goes on to No-Hit Bergen, 3-1, walking a 4th hitter and nothing more.

Bradenton Buckeyes at Bergen Barf	lies																						-		×
Team		1 2	3		4	5	e	5	7	8	9		R	н		E		LO	B D	P					
Bradenton Buckeyes		1 0	1		0	1	C)	0	0	0		3	8	6	0			7	1					- 1
Bergen Barflies		1 0	0		0	0	C)	0	0	0		1	0	1	1		8	2	0					- 1
							Bra	dent	ton F	Buck	eves	G	ame 1	(8)											
NAME	FT		AB	R	н						SO		IBB		SH	SE	SB	CS	GDP	AVG	PO	А	F	DP	PB
R. Oakes, If			5	2	1	0	0	0	0	1	0	0	0	0	0	0	0	0	0	.327	3	0	0	0	
R. Downey, rf			4	ō	1	0	0	0	0	1	0	0	0	0	0	0	1	0	0	.270	0	0	0	0	- 1
N. Lajoie, 2b			4	1	3	2	1	0	0	4	0	0	0	0	0	0	ō	0	0	.375	1	1	0	1	- 1
H. Davis, 1b			4	0	1	1	1	0	0	2	0	0	0	0	0	0	0	0	0	.333	7	1	0	0	- 1
W. Miller, cf			4	0	0	0	0	0	0	0	1	0	0	0	0	0	0	0	0	.265	3	1	0	1	- 1
C. Dolan, 3b			0	0	0	0	0	0	0	0	0	0	0	0	0	0	0	0	0	.250	0	0	0	0	- 1
W. Wood, 3b			3	0	0	0	0	0	0	0	2	0	0	0	0	0	0	0	0	.154	1	1	0	0	- 1
C. Seymour, ph-cf			1	0	0	0	0	0	0	0	0	0	0	0	0	0	0	0	0	.244	3	0	0	0	- 1
K. Elberfeld, ss			3	0	2	0	0	0	0	2	0	1	0	0	0	0	2	0	0	.190	0	3	0	0	- 1
G. Street, c			4	0	0	0	0	0	0	0	2	0	0	0	0	0	0	0	0	.143	8	0	0	0	0
O. Overall, p			4	0	0	0	0	0	0	0	0	0	0	0	0	0	0	0	0	.063					
Totals			36	3	8	3	2	0	0	10	5	1	0	0	0	0	3	0	0						- 1
NAME	FT	G SC	IP	н	R	ER	2B	3B	HR	BF	SO	BB	IBB	НВ	SH	SF	WP	BK	IR	ERA					- 1
O. Overall, W, 5-0		86	9.0	0	1	1	0	0	0	30	7	4	0	0	0	1	0	0	0	.41	1	2	0	0	
Totals			9.0	0	1	1	0	0	0	30	7	4	0	0	0	1	0	0	0	_	27	9	0	1	0
													101								_				-1
													e 18)												
NAME	FT		AB	R		RBI			HR			BB	IBB		SH				GDP	AVG	PO	<u>A</u>		DP	PB
F. Parent, ss			4	0	0	0	0	0	0	0	2	0	0	0	0	0	0	0	0	.159	1	2	0	0	- 1
R. Hulswitt, 2b			3	1	0	0	0	0	0	0	0	1	0	0	0	0	0	0	0	.118	1	2	0	0	- 1
T. Jordan, 1b			2	0	0	0	0	0	0	0	0	2	0	0	0	0	0	0	0	.211	7	0	0	0	- 1
R. Demmitt, rf			2	0	0	0	0	0	0	0	1	1	0	0	0	0	0	0	0	.268	3	0	0	0	- 1
L. Meade, If			2	0	0	1	0	0	0	0	0	0	0	0	0	1	0	0	0	.215	3	0	0	0	- 1
J. Barbeau, 3b			3	0	0	0	0	0	0	0	0	0	0	0	0	0	0	0	0	.269	2	0	1	0	- 1
T. Raftery, cf			3	0	0	0	0	0	0	0	0	0	0	0	0	0	0	0	0	.167	5	0	0	0	
F. Roth, c			3	0	0	0	0	0	0	0	2	0	0	0	0	0	0	0	0	.182	5	0	0	0	0
F. Arellanes, p			2	0	0	0	0	0	0	0	1	0	0	0	0	0	0	0	0	.182					
O. Clymer, ph			1	0	0	0	0	0	0	0	1	0	0	0	0	0	0	0	0	.182	0	0	0	0	
R. Savidge, p			0	0	0	0	0	0	0	0	0	0	0	0	0	0	0	0	0	-					
Totals			25	1	0	1	0	0	0	0	7	4	0	0	0	1	0	0	0						
NAME	FT	G SC	IP	Н	R	ER	2B	3B	HR	BF	SO	BB	IBB	HB	SH	SF	WP	BK	IR	ERA					
F. Arellanes, L, 3-2		61	8.0	7	3	2	2	0	0	33	4	1	0	0	0	0	0	0	0	1.82	0	3	0	0	_



May 31-Kaiser Wilhelm walks 3, hits another and survives an error to outduel Fred Burchell with a NO-HITTER for Hereford

Waukesha Freemen at Hereford Hig	hlander	5).	-		×
Team		1 2	3		4	5	e	5	7	8	9		R	н		E		LOB	D	Р				8150.5	
Waukesha Freemen		0 0	0		0	0	C		0	0	0		0	0		2		3		0					
Hereford Highlanders		0 0	0		0	0	C)	0	0	1		1	4		1		8		0					
		e				00	6	5		1.000	-			15				1.000	4 19	64 					
							Wa	uke	sha I	Freer	nen	(Ga	me 4												
NAME	FT		AB	R	HR		2B	3B		TB			IBB	HBP	SH		SB	CS G		AVG	PO	A		DP	PB
D. Altizer, rf			3	0	0	0	0	0	0	0	0	0	0	1	0	0	0	0	0	.240	4	0	0	0	
A. Burch, cf			4	0	0	0	0	0	0	0	1	0	0	0	0	0	0	0	0	.253	4	0	0	0	
H. Wagner, ss			3	0	0	0	0	0	0	0	0	1	0	0	0	0	0	1	0	.258	2	5	0	0	
K. Sajdak, 1b			2	0	0	0	0	0	0	0	0	1	0	0	0	0	0	0	0	.100	9	0	0	0	
F. Isbell, lf			2	0	0	0	0	0	0	0	1	0	0	0	1	0	0	0	0	.167	3	0	0	0	
J. Austin, 3b			2	0	0	0	0	0	0	0	0	1	0	0	0	0	0	1	0	.161	2	0	0	0	
R. Killefer, 2b			3	0	0	0	0	0	0	0	2	0	0	0	0	0	0	0	0	.117	0	2	2	0	
T. Spencer, c			3	0	0	0	0	0	0	0	1	0	0	0	0	0	0	0	0	.120	2	0	0	0	0
F. Burchell, p	Ι		3	0	0	0	0	0	0	0	0	0	0	0	0	0	0	0	0	.000					
Totals			25	0	0	0	0	0	0	0	5	3	0	1	1	0	0	2	0						
NAME	FT	G SC	IP	н	RI	ER	2B	3B	HR	BF	SO	BB	IBB	HB	SH	SF	WP	вк	IR	ERA					
F. Burchell, L, 0-1	Ī	71 8		4	1	0	0	0	0	35	2	3	2	0	0	1	0	0	0	1.32	0	1	0	0	
Totals	-		3.2	4	1	0	0	0	0	35	2	3	2	0	0	1	0	0	0	1.52	26	8	2	0	0
			8792 - C	12	22	32	10	- 22	18	1.00		1.195	1.0	7-41	22	121	191	19	- 6		1.42	223	1000	- 22	100
				122									ame												
NAME	FT			R	HR			<u>3B</u>					IBB		SH			CS G		AVG	PO	A		DP	PB
B. Cree, rf			4	0	0	0	0	0	0	0	0	0	0	0	0	0	0	0	0	.159	2	0	0	0	
C. Engle, cf			3	0	2	0	0	0	0	2	0	1	0	0	0	0	2	0	0	.244	3	0	0	0	
J. Evers, 2b			4	0	0	0	0	0	0	0	0	0	0	0	0	0	0	0	0	.273	4	4	0	0	
R. Kleinow, c			4	0	0	0	0	0	0	0	0	0	0	0	0	0	0	0	0	.226	4	3	0	0	0
H. Lobert, 3b			4	1	1	0	0	0	0	1	1	0	0	0	0	0	4	0	0	.211	0	1	1	0	
J. Donahue, 1b			3	0	1	0	0	0	0	1	0	1	1	0	0	0	1	0	0	.205	9	2	0	0	
E. Hahn, If			3	0	0	0	0	0	0	0	0	0	0	0	0	0	0	0	0	.137	2	0	0	0	
D. Paskert, ph			0	0	0	0	0	0	0	0	0	1	1	0	0	0	0	0	0	.194	0	0	0	0	
			3	0	0	1	0	0	0	0	1	0	0	0	0	1	0	0	0	.115	1	2	0	0	
A. Fletcher, ss	I		2	0											1000		100								
A. Fletcher, ss K. Wilhelm, p	I I			0	0	0	0	0	0	0	0	0	0	0	0	0	0	0	0	.364					
The second second second second second		-					0	0	0	0 4	0	0	0	0	0	0	0	0	0	.364					
K. Wilhelm, p		G SC	3 31	0	0 4	0	0		0	4		3			0		7		0						
K. Wilhelm, p Totals	I		3 31 IP	0	0 4	0	0	0	0	4	2	3	2	0	0	1	7	0		.364 ERA 4.00	2	2	0	0	



June 6-Only two errors mar an otherwise perfect game as Ed Walsh spins a No-Hitter for the Cleveland Spiders, who defeat Kaiser Wilhelm and the Hereford Highlanders, 2-0.

Hereford Highlanders at Cleveland	Coidore												,			-	-)					_		×
			2		-		-	_	0	0		-			-								U	^
Team		1 2	3	4	5		5	7	8	9		R	H		E		LOE							- 1
Hereford Highlanders		0 0	0	0	0		0	0	0	0		0	0		2		2		0					
Cleveland Spiders		0 0	0	1	0	C C	0	0	1			2	3	5	2	6	4	1	0					
						Her	efor	d Hig	ghlar	der	s (G	ame	46)											
NAME	FT	AE	8 R	Н	RBI	2B	3B	HR	тв	SO	BB	IBB	HBP	SH	SF	SB	CS (GDP	AVG	PO	Α	Е	DP	PB
D. Paskert, rf		4	1 0	0	0	0	0	0	0	2	0	0	0	0	0	0	0	0	.190	4	0	0	0	
E. Hahn, cf		4	1 0	0	0	0	0	0	0	0	0	0	0	0	0	0	0	0	.128	3	1	0	0	
H. Lumley, If		3	3 0	0	0	0	0	0	0	2	0	0	0	0	0	0	0	0	.250	0	0	0	0	
H. Lobert, 3b		3	3 0	0	0	0	0	0	0	0	0	0	0	0	0	1	0	0	.185	1	3	0	0	
J. Donahue, 1b		З	3 0	0	0	0	0	0	0	0	0	0	0	0	0	0	0	0	.202	9	0	1	0	
G. Getz, 2b		З	3 0	0	0	0	0	0	0	0	0	0	0	0	0	0	0	0	.175	1	2	0	0	
A. Fletcher, ss		3	3 0	0	0	0	0	0	0	0	0	0	0	0	0	0	0	0	.118	1	4	1	0	
B. Rariden, c		2	2 0	0	0	0	0	0	0	1	0	0	0	1	0	0	0	0	.150	5	2	0	0	0
K. Wilhelm, p		2	2 0	0	0	0	0	0	0	1	0	0	0	0	0	0	0	0	.308					
B. Cree, ph		1	0	0	0	0	0	0	0	0	0	0	0	0	0	0	0	0	.144	0	0	0	0	
Totals		28	3 0	0	0	0	0	0	0	6	0	0	0	1	0	1	0	0						
NAME	FT	G SC IF	РН	R	ER	2B	3B	HR	BF	SO	BB	IBB	HB	SH	SF	WP	BK	IR	ERA					
K. Wilhelm, L, 1-3		69 8.0) 3	2	2	1	0	0	30	4	3	0	0	1	0	0	0	0	3.68	0	0	0	0	
Totals		8.0) 3	2	2	1	0	0	30	4	3	0	0	1	0	0	0	0	-	24	12	2	0	0
						0	a a	and a	Cald		10-	me 4	63											
NAME					DDI									CU	C.F.	CD	<u> </u>			DO	•	-		00
NAME	FT	AB			RBI														AVG	PO	<u>A</u>		DP	PB
D. Bush, ss		2		0		0	0	0	0	1	2	0	0	0	0	2	0	0	.236	0	4	0	0	
T. Leach, cf		4			1	0	0	0	1	0	0	0	0	0	0	1	0	0	.215	5	0	0	0	
K. Bransfield, 1b		4	1 1 1 1		0	0	0	0	0	0	0	0	0	0	0	0	0	0	.285	11	0	0	0	
J. Titus, rf		3		_	0	1	0	0	2	0	0	0	0	0	0	0	1	0	.269	2	0	0	0	
M. McIntyre, If		2		0	0	0	0	0	0	1	1	0	0	0	0	1	0	0	.211	2	0	0	0	
B. Purtell, 3b		3	1. 1. 2. 2.		1	0	0	0	1	1	0	0	0	0	0	1	0	0	.284	0	1	1	0	~
M. Powers, c		3	-	0	0	0	0	0	0	0	0	0	0	0	0	0	0	0	.168	7	1	0	0	0
C. Starr, 2b		2		1.1.1	0	0	0	0	0	0	0	0	0	1	0	0	0	0	.270	0	4	1	0	
E. Walsh, p		3			0	0	0	0	0	_1	0	0	0	0	0	0	0	0	.176					
Totals		26	5 2	3	2	1	0	0	4	4	3	0	0	1	0	5	1	0						
NAME	FT	G SC IF	РН	R	ER	2B	3B	HR	BF	SO	BB	IBB	HB	SH	SF	WP	BK	IR	ERA					
E. Walsh, W, 7-3		93 9.0) ()	0	0	0	0	0	29	6	0	0	0	1	0	0	0	0	1.50	0	1	0	0	
Totals		9.0) ()	0	0	0	0	0	29	6	0	0	0	1	0	0	0	0		27	11	2	0	0



June 20-George Bell walks two men in his No-Hitter, outdueling Ed Summers as Grand Rapids defeats Bergen in a tight 1-0 battle.

Grand Rapids Wolverines at Bergen Barflie	s																					,	-		×
Team		1	2 3	3	4	5	e	5	7	8	9		R	H	1	E		LOB	D	P					
Grand Rapids Wolverines		0	0 0)	1	0	C)	0	0	0	1	1	2	1	C)	4	15	0					- 1
Bergen Barflies		0	0 0)	0	0	0)	0	0	0		0	(D	1	S.	2		1					- 1
					(Grar	nd R	apio	ds W	olve	rines	s (G	ame	60)											
NAME	FT		AB	R	HF	RBI	2B	3B	HR	TB	SO	BB	IBB	HBP	SH	SF	SB	CS G	DP	AVG	PO	A	E	DP	PB
A. Devlin, 3b			2	0	0	0	0	0	0	0	0	2	0	0	0	0	0	1	0	.214	0	1	0	0	
J. Bates, rf			3	1	1	0	0	0	0	1	1	0	0	0	1	0	1	1	0	.310	0	0	0	0	- 1
S. Crawford, cf			4	0	1	0	0	0	0	1	0	0	0	0	0	0	0	0	0	.294	2	0	0	0	- 1
E. Konetchy, 1b			3	0	1	1	0	0	0	1	0	0	0	0	0	1	2	0	0	.301	8	0	0	0	- 1
B. Dahlen, ss			4	0	1	0	0	0	0	1	0	0	0	0	0	0	1	0	0	.253	0	3	0	0	- 1
D. Sajdak, If			3	0	0	0	0	0	0	0	1	0	0	0	0	0	0	0	0	.177	3	0	0	0	- 1
J. Ward, 2b			2	0	0	0	0	0	0	0	0	1	0	0	0	0	0	0	0	.326	2	3	0	0	
G. Land, c			3	0	0	0	0	0	0	0	0	0	0	0	0	0	0	0	0	.159	12	0	0	0	0
G. Bell, p			3	0	0	0	0	0	0	0	0	0	0	0	0	0	0	0	0	.097					- 1
Totals			27	1	4	1	0	0	0	4	2	3	0	0	1	1	4	2	0						- 1
NAME	FT	G S	C IP	Н	R	ER	2B	3B	HR	BF	SO	BB	IBB	HB	SH	SF	WP	BK	IR	ERA					_
G. Bell, W, 6-5		94	4 9.0	0	0	0	0	0	0	29	9	2	0	0	_1	0	0	0	0	2.01	0	1	0	0	_
Totals			9.0	0	0	0	0	0	0	29	9	2	0	0	1	0	0	0	0		27	8	0	0	0
							Be	rger	Bar	flies	(Ga	me	60)												
NAME	FT		AB	R	HR	RBI	2B	3B	HR	ТВ	SO	BB	IBB	HBP	SH	SF	SB	CS G	DP	AVG	PO	A	E	DP	PB
G. Stone, cf			4	0	0	0	0	0	0	0	2	0	0	0	0	0	0	0	0	.256	4	0	0	0	
J. Barbeau, 3b			4	0	0	0	0	0	0	0	1	0	0	0	0	0	0	0	0	.246	3	3	0	0	- 1
T. Jordan, 1b			3	0	0	0	0	0	0	0	0	0	0	0	0	0	0	0	0	.256	9	0	0	0	- 1
R. Demmitt, rf			2	0	0	0	0	0	0	0	2	1	0	0	0	0	1	0	0	.294	1	0	0	0	- 1
T. Raftery, If			3	0	0	0	0	0	0	0	0	0	0	0	0	0	0	0	0	.195	1	1	0	0	- 1
R. Hulswitt, 2b			3	0	0	0	0	0	0	0	1	0	0	0	0	0	0	0	0	.219	1	3	1	0	- 1
F. Roth, c			3	0	0	0	0	0	0	0	1	0	0	0	0	0	0	0	0	.179	4	2	0	1	0
S. Nicholls, ss			2	0	0	0	0	0	0	0	1	1	0	0	0	0	0	0	0	.173	4	3	0	1	
E. Summers, p			1	0	0	0	0	0	0	0	1	0	0	0	1	0	0	0	0	.143					- 5
L. Gardner, ph	Ι		1	0	0	0	0	0	0	0	0	0	0	0	0	0	0	0	0	.154	0	0	0	0	
Totals			26	0	0	0	0	0	0	0	9	2	0	0	1	0	1	0	0						
NAME	FT	G S	C IP	Н	R	ER	2B	3B	HR	BF	SO	BB	IBB	HB	SH	SF	WP	BK	IR	ERA					
E. Summers, L, 7-6		7	6 9.0	4	1	0	0	0	0	32	2	3	0	0	1	1	0	0	0	1.54	0	1	0	0	
Totals			9.0	4	1	0	0	0	0	32	2	3	0	0	1	1	0	0	0		27	13	1	1	0



July 2-Earl Moore walks 5 while No-Hitting Buffalo as Hereford triumphs, 3-0


Hereford Highlanders at Buffalo Mu	ules																								×
Team		1 2	3		4	5	6	5	7	8	9		R	Н		E		LOI	B D	P					
Hereford Highlanders	3	0 0	0		1	0	C)	0	0	2		3	5		0			4	2					
Buffalo Mules	1	0 0	0		0	0	C)	0	0	0		0	0		0			3	1					
						ł	Here	efor	d Hig	ghlan	der	s (G	ame	71)											
NAME	FT		AB	R	HF	RBI	2B	3B	HR	ТВ	SO	BB	IBB	HBP	SH	SF	SB	CS (GDP	AVG	PO	Α	E	DP	PB
B. Cree, rf			4	1	1	0	1	0	0	2	0	0	0	0	0	0	0	0	0	.182	0	0	0	0	
C. Engle, cf			3	0	0	0	0	0	0	0	0	0	0	0	1	0	0	0	0	.245	1	0	0	0	
J. Evers, 2b			3	1	1	0	0	1	0	3	1	1	0	0	0	0	1	0	0	.272	2	5	0	2	
E. Phelps, c			3	1	0	1	0	0	0	0	2	0	0	0	1	0	0	0	0	.192	6	0	0	0	0
H. Lobert, 3b			3	0	0	0	0	0	0	0	1	0	0	0	1	0	0	0	0	.191	2	2	0	0	
J. Donahue, 1b			3	0	1	1	0	0	0	1	1	1	0	0	0	0	1	0	0	.195	12	0	0	2	
E. Hahn, lf			4	0	1	0	0	0	0	1	0	0	0	0	0	0	0	0	1	.139	2	0	0	0	
A. Fletcher, ss			3	0	1	0	1	0	0	2	0	0	0	0	0	0	0	0	0	.152	2	5	0	2	
E. Moore, p			3	0	0	0	0	0	0	0	0	0	0	0	0	0	0	0	0	.136					
Totals			29	3	5	2	2	1	0	9	5	2	0	0	3	0	2	0	1						
NAME	FT	G SC	IP	н	R	ER	2B	3B	HR	BF	SO	BB	IBB	HB	SH	SF	WP	BK	IR	ERA					
E. Moore, W, 5-10		88	9.0	0	0	0	0	0	0	30	6	5	0	0	0	0	0	0	0	2.05	0	0	0	0	
Totals			9.0	0	0	0	0	0	0	30	6	5	0	0	0	0	0	0	0		27	12	0	2	0
								Buff	alo I	Mules	5 (G	ame	71)												
NAME	FT		AB	R	HF	RBI	2B	3 B	HR	ΤВ	SO	BB	IBB	HBP	SH	SF	SB	CS (GDP	AVG	PO	Α	E	DP	PB
T. Cobb, rf			3	0	0	0	0	0	0	0	3	1	0	0	0	0	0	0	0	.371	1	0	0	0	
D. Reilley, cf			4	0	0	0	0	0	0	0	1	0	0	0	0	0	0	0	0	.186	1	0	0	0	
N. Katon, 3b			3	0	0	0	0	0	0	0	0	1	0	0	0	0	0	0	0	.173	1	3	0	0	
A. McConnell, 2b			3	0	0	0	0	0	0	0	0	0	0	0	0	0	0	0	1	.251	3	3	0	1	
F. Merkle, 1b			2	0	0	0	0	0	0	0	1	1	0	0	0	0	0	0	0	.251	14	2	0	1	
G. McBride, ss			3	0	0	0	0	0	0	0	0	0	0	0	0	0	0	0	0	.172	1	6	0	1	
J. Delahanty, lf			2	0	0	0	0	0	0	0	1	1	0	0	0	0	0	0	0	.230	0	0	0	0	
L. Criger, c			3	0	0	0	0	0	0	0	0	0	0	0	0	0	0	0	1	.146	5	0	0	0	0
B. Brown, p	Ι		2	0	0	0	0	0	0	0	0	1	0	0	0	0	0	0	0	.000					
Totals			25	0	0	0	0	0	0	0	6	5	0	0	0	0	0	0	2						
NAME	FT	G SC	IP	Н	R	ER	2B	3B	HR	BF	SO	BB	IBB	HB	SH	SF	WP	BK	IR	ERA					
B. Brown, L, 2-2	I	68	9.0	5	3	3	2	1	0	34	5	2	0	0	3	0	1	0	0	2.43	1	3	0	0	
Totals			9.0	5	3	3	2	1	0	34	5	2	0	0	3	0	1	0	0	and the set of the	27	17	0	1	0



ARELLANES, BOSTON AMER.

July 28-Frank Arellanes walks 4, hits 1 and survives an error to NO-HIT Bradenton, 5-0 for Bergen.

												U												
Bradenton Buckeyes at Bergen Barflie	es																					<u> </u>		×
Team		1 2	3	4	5	e	5	7	8	9		R	H	1	E	2	LOB	D	P					
Bradenton Buckeyes		0 0	0	0	0	C		0	0	0		0	C		1		5		0					
Bergen Barflies		2 0	1	0	0	C)	1	1			5	9)	1		10		1					
			<u> </u>		_	Dued	lant				10-		()											-
												me 9		~							-	-		
NAME	FT	AB			RBI	2B	3B	HR		so	BB			SH	SF		CS G		AVG	PO	A		DP	PB
R. Oakes, If-rf		4	S (73)		0	0	0	0	0	0	0	0	0	0	0	0	0	0	.286	3	0	0		
R. Downey, rf		1		0	0	0	0	0	0	0	1	0	0	0	0	0	0	0	.305	1	0	0		
B. Shotton, ph-rf-lf N. Lajoie, 2b		3			0	0	0	0	0	0	0	0	1	0	0	0	0	0	.257	2	3	0		
H. Davis, 1b		4		0	0	o	0	0	0	0	0	0	0	0	0	0	0	0	.280	7	2	0		
W. Miller, cf		3			o	o	o	o	0	ŏ	1	0	0	0	0	0	0	o	.260	2	ō	0		
W. Wood, 3b		2			o	o	o	o	o	1	ō	o	o	o	o	o	o	o	.227	1	2	0		
C. Dolan, ph-3b		Ō		5 TO 1	ō	o	o	ō	ō	ō	1	ŏ	o	ō	o	o	õ	õ	.120	ō	ō	0		
G. Street, c		3	3 0	ō	ō	ō	ō	o	ō	ō	ō	0	0	0	0	0	0	0	.216	5	1	o		0
F. Stem, ss		2		0	0	0	0	0	0	1	0	0	0	0	0	0	0	0	.247	0	1	0	0	
E. Gardner, ph		1	. 0	0	0	0	0	0	0	0	0	0	0	0	0	0	0	1	.418	0	0	0	0	
H. Zimmerman, ss		C	0	0	0	0	0	0	0	0	0	0	0	0	0	0	0	0	.290	1	0	0	0	
H. Camnitz, p		2	2 0	0	0	0	0	0	0	0	0	0	0	0	0	0	0	0	.200					
E. Knetzer, p		C	S	100	0	0	0	0	0	0	0	0	0	0	0	0	0	0	.000					
K. Durbin, ph		1		0	0	0	0	0	0	0	0	0	0	0	0	0	0	0	.200	0	0	0	0	
D. Criss, p		C		0	0	0	0	0	0	0	0	0	0	0	0	0	0	0	.167					
Totals		27	0	0	0	0	0	0	0	2	4	0	1	0	0	0	0	1						
NAME	FT	G SC IF	Р	R	ER	2B	3B	HR	BF	SO	BB	IBB	HB	SH	SF	WP	BK	IR	ERA					
H. Camnitz, L, 17- 8		45 6.1				2	0	0	30	4	2	0	0	0	0	0	0	0	2.17	1	1	1	0	
E. Knetzer		.2					0	0	4	1	2	1	0	0	0	0	0	1		1	0			
D. Criss		1.0		1	1	0	0	0	5	0	1	0	0	1	0	0	0		11.33		0	0		
Totals		8.0) 9	5	4	2	0	0	39	5	5	1	0	1	0	0	0	1		24	10	1	0	0
										10		00												
						Be	erge	n Ba	arflies	G (G	ame	90)												
NAME	FT	AB	R	H	RBI	2B	3B	HR	TB	SO	BB	IBB	HBP S	SH	SF	SB (CS GD	P	AVG	PO	A	E	DP	PB
F. Parent, ss		5	1	1	0	0	0	0	1	2	0	0	0	0	0	0	0	0	.243	0	6	0	1	
G. Stone, rf		5	2	2	1	0	0	0	2	0	0	0	0	0	0	0	0	0	.249	1	0	0	0	
A CONTRACTOR OF		3			1		0	0	2	0	2	0	0	0	õ	ō	0		.240	12		0		
T. Jordan, 1b				1		1												0			0		1	
R. Demmitt, cf		3	0	2	1	0	0	0	2	0	1	1	0	0	0	0	0	0	.267	4	0	0	0	
T. Raftery, c		4	0	1	2	1	0	0	2	1	0	0	0	0	0	0	0	0	.202	4	0	0	0	0
T. Catterson, If		3	0	1	0	0	0	0	1	0	1	0	0	0	0	0	0	0	.209	3	0	0	0	
J. Barbeau, 3b		4	1.1.1.1.1.1	Ō	0	0	0	0	0	2	ō	0	0	0	0	0	0	0	.240	1	0	0	0	
			-					1.16						1.1										- 1
L. Meade, 2b		3	1	1	0	0	0	0	1	0	1	0	0	0	0	0	0	0	.217	2	4	1	1	- 1
F. Arellanes, p		3	0	0	0	0	0	0	0	0	0	0	0	1	0	0	0	0	.164					
Totals		33	5	9	5	2	0	0	11	5	5	1	0	1	0	0	0	0						
		55	9			-	-	-		-	-	-	×		×		×	~						
NAME	FT	G SC IP	H	R	ER	2B	3B	HR	BF	SO	BB	IBB	HB S	SH	SF \	NP I	BK 1	R	ERA					
F. Arellanes, W, 9-11		85 9.0		0	0	0	0	0	32	2	4	0	1	0	0	0	0	0	2.96	0	2	0	0	
The second				0	0	0	0	0	32	2	4	0		0	0	0	0	0	2.50	27	12	1		0
Totals		9.0	U	U	U	U	U	U	32	2	4	U	1	U	0	U	U	U		21	12	T	1	0



SUMMERS, DETROIT

August 7-Ed Summers and the Barflies have a lot of fun as Ed No-Hits Mexicali, 11-0, walking only Patsy Dougherty to spoil an otherwise perfect game.

Bergen Barflies at Mexicali Mallards																							_		×
Team		1	2	3	4	5	6	5	7	8	9		R	F	1	E		LOE	3 D	D		100		U	^
Bergen Barflies		3	2	0	0)	2	3	1		11	19		C		11		0					1.1
Mexicali Mallards		0	0	0	0			5	0	0	ō		0	1		4				2					- 11
Hexical Hanards		0	0	U	U	U			U	U	Ŭ		U			36.0		-		2					
							Be	rger	Bar	flies	(Ga	me	106)												
NAME	FT		A	BF	२	HRBI	2B	3B	HR	тв	SO	BB	IBB	HBP	SH	SF	SB	CS C	GDP	AVG	PO	Α	Е	DP	PB
F. Parent, ss				6 4	1	4 0	0	0	0	4	0	0	0	0	0	0	1	0	1	.264	2	4	0	0	
G. Stone, rf				6 :	1	1 1	0	0	0	1	0	0	0	0	0	0	0	0	0	.243	2	0	0	0	- 11
T. Jordan, 1b			8	4 :	1	2 1	1	0	0	3	1	2	0	0	0	0	0	0	0	.239	13	1	0	0	- 11
R. Demmitt, cf				5 3	3	4 2	0	0	0	4	0	0	0	0	0	1	0	0	0	.277	2	0	0	0	- 11
T. Raftery, If				5 :	1	3 4	1	0	0	4	0	0	0	0	0	0	0	0	1	.216	1	0	0	0	- 11
J. Barbeau, 3b				5 (C	0 0	0	0	0	0	1	0	0	0	0	0	0	0	0	.226	0	3	0	0	- 11
F. Roth, c				5 (0	2 2	0	1	0	4	0	0	0	0	0	0	0	0	0	.198	4	1	0	0	0
L. Meade, 2b			2	4 :	1	2 0	1	0	0	3	0	1	0	0	0	0	0	0	0	.225	2	4	0	0	
E. Summers, p				5 (C	1 0	0	0	0	1	0	0	0	0	0	0	0	0	0	.130					- 11
Totals			4	5 1:	1 1	9 10	3	1	0	24	2	3	0	0	0	1	1	0	2						- 11
NAME	FT	G	SC I	PH	H	R ER	2B	3B	HR	BF	so	BB	IBB	НВ	SH	SF	WP	BK	IR	ERA					- 11
E. Summers, W, 10-12			91 9.	0 0	0	0 0	0	0	0	28	5	1	0	0	0	0	0	0	0	1.99	1	1	0	0	
Totals			9.	_	0	0 0	0	0	0	28	5	1	0	0	0	0	0	0	0	and a state of the second	27	14	0	0	0
Control Design (C)							_				-	- 24									10.00	1041-040			_
							Mex	ical	i Ma	llards	G(G	ame	106												
NAME	FT		A	B F	۲	HRBI	2B	3B	HR	TB	SO	BB	IBB	HBP	SH	SF	SB	CS (SDP	AVG	PO	A	E	DP	PB
F. Chance, 1b				183 - E		0 0	0	0	0	0	2	0	0	0	0	0	0	0	0	.212	11	1	0	2	
J. Lelivelt, rf					-	0 0	0	0	0	0	1	0	0	0	0	0	0	0	0	.279	2	0	0	0	- 11
M. McCormick, cf						0 0	0	0	0	0	0	0	0	0	0	0	0	0	0	.281	2	1	0	0	- 11
P. Dougherty, If					C	0 0	0	0	0	0	0	1	0	0	0	0	0	0	0	.317	4	1	0	0	- 11
J. Knight, ss						0 0	0	0	0	0	0	0	0	0	0	0	0	0	0	.161	4	6	1	2	-
J. Sweeney, c					C	0 0	0	0	0	0	0	0	0	0	0	0	0	0	0	.268	3	0	1	0	0
L. Tannehill, 3b				3 (D	0 0	0	0	0	0	1	0	0	0	0	0	0	0	0	.238	0	3	0	0	- 11
J. Williams, 2b				2 (C	0 0	0	0	0	0	1	0	0	0	0	0	0	0	0	.144	1	1	1	1	- 11
A. Keefer, ph				1 (C	0 0	0	0	0	0	0	0	0	0	0	0	0	0	0	.285	0	0	0	0	- 11
C. Sitton, p	Ι			2 (C	0 0	0	0	0	0	0	0	0	0	0	0	0	0	0	.000					- 11
P. Wilson, p	Ι			0 (C	0 0	0	0	0	0	0	0	0	0	0	0	0	0	0	.200					
C. Milan, ph				1 (C	0 0	0	0	0	0	0	0	0	0	0	0	0	0	0	.229	0	0	0	0	
Totals			2	7 (0	0 0	0	0	0	0	5	1	0	0	0	0	0	0	0						
NAME	FT	G	SC I	PH	H	R ER	2B	3B	HR	BF	SO	BB	IBB	HB	SH	SF	WP	BK	IR	ERA					
C. Sitton, L, 0-2	I		97.	1 10	5 1	0 8	3	1	0	40	2	3	0	0	0	1	0	0	0	5.23	0	1	0	0	
P. Wilson	Ι		1.	2 :	3	1 0	0	0	0	9	0	0	0	0	0	0	0	0	2	4.30	0	1	1	0	
				0 40	_				0	10	2	2	~	0	0		0	0	2	-	27				



We had 34 one-hit complete games thrown this season, in addition to the nine no-hitters. We also had three more combined 1-hitters, the most unique coming on August 13 when Chief Bender relieved the injured Rube Marquard (24 days) who threw only one pitch for Buffalo. The Chief gave up a single to Jimmy Austin and walked Honus Wagner while two men reached base on an error during his nine innings of relief. Two 7th inning runs allowed the Mules to defeat Waukesha, 7-0.

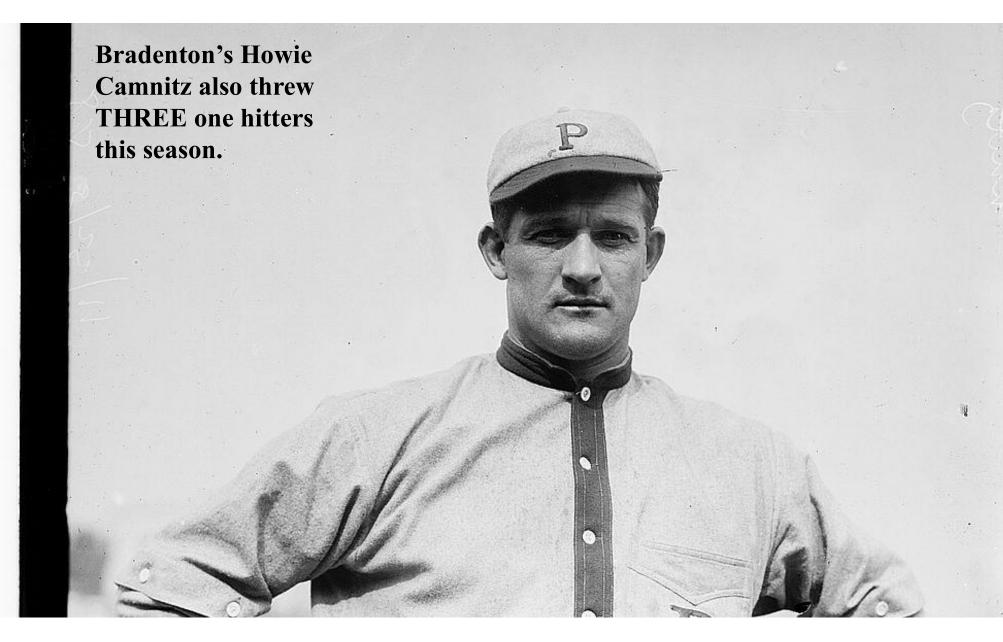
The other two combined efforts were by South Starrucca (Rube Kroh for 8.2 and Rip Hagerman for 0.1) and by Turin (Walter Johnson for 6.2, Roy Castleton for 0.2 and Ed Karger for 1.2)





THE SILENT STRUGGLE OF A BASEBALL STAR

CHIEF BENDER[®]S BURDEN Tom Swift Our longest effort was produced by Hyde Park's Harry Krause, who pitched 12 innings of one hit ball on May 6 to defeat Big Ed Walsh and the Cleveland Spiders, 1-0. Turin's Eddie Plank threw THREE one hitters for Turin.



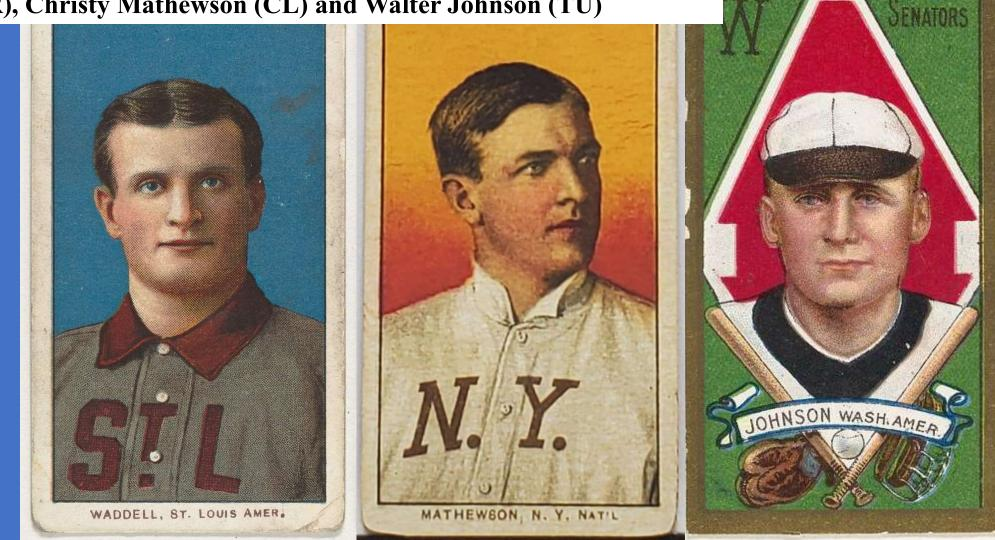
Ed Reulbach matched the pair with his own THREE one hitters this season for Mimosa. Chief Bender threw three onehitters in unique fashion. Two were complete games as a starter for Buffalo and the 3rd involved nine innings of one-hit relief for his injured team mate Rube Marquard, who threw only one pitch. Joe Lake had a pair of one-hit games for London, helping them to a league high 99 wins.




Orval Overall (Bradenton and George Bell (Grand Rapids) each tossed a one hit game to complement their no-hit efforts this season.




Others to throw one-hitters included Hall of Famers Rube Waddell (PR), Christy Mathewson (CL) and Walter Johnson (TU)




Kirwin Division hurlers Addie Joss (WA), Art Fromme (PR) and Ed Cicotte (GW) had one hit games as well.









Hyde Park team mates Slim Sallee, Doc Scanlan and Barney Pelty each tossed one hitters for the Vitamen Buffalo team mates Lew Brockett and Bugs Raymond each tossed one hitters, as did Bill Burns for Turin.







London pitchers Nap Rucker and Al Mattern had 1-hitters, as did Doc White (Long Island)




Cy Morgan (CS), Lew Moren (ME) and Billy Campbell (WA) had one-hitters as well.



MORGAN, ATHLETICS ANER.





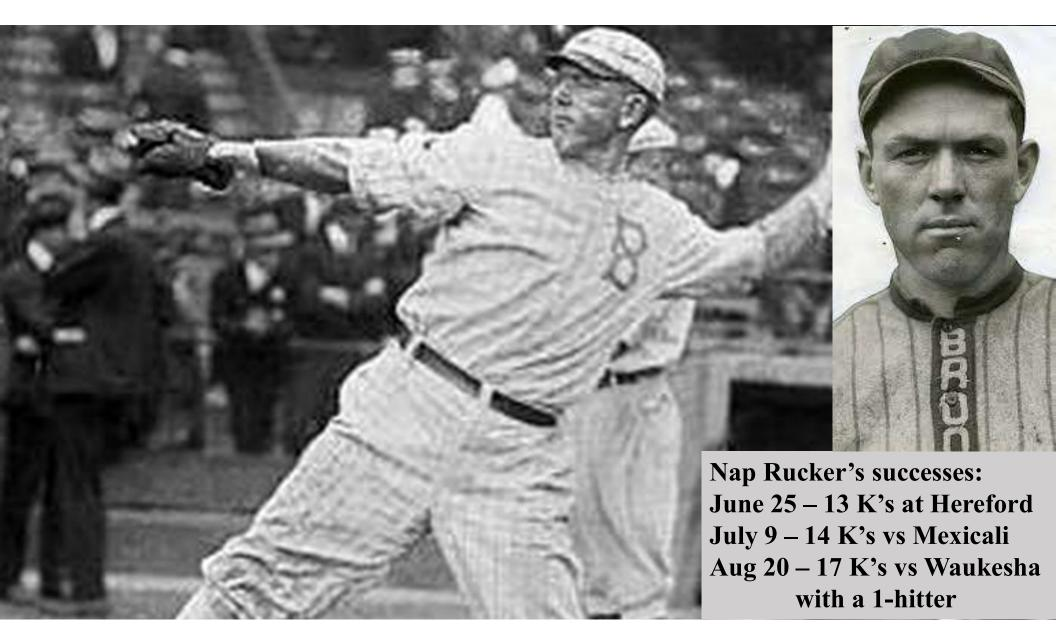
CAMPBELL, CINCONNATI



Five times this season a pitcher struck out more than a dozen batters in one game. Two of those came in extra inning games.

The other three were all turned in by Nap Rucker of London!







George Hunter (Left) fanned 13 batters in 12 innings on April 28 as Grand Rapids defeated the visiting Spiders, 5-4

Mordecai Brown struck out 14 men in 14 innings to earn a 3-2 win for Bergen over visiting Mexicali on July 3rd.



Chief Bender (BU, July 6) and Rube Waddell (PR, Aug 31) each had a dozen strikeouts in winning efforts





One hundred twenty three (123) games were settled in extra innings this season, down from the 146 in 1908 MLB last year

10 innings – 62 11 innings – 26 12 innings – 19 13 innings – 7 14 innings – 4 15 innings – 3

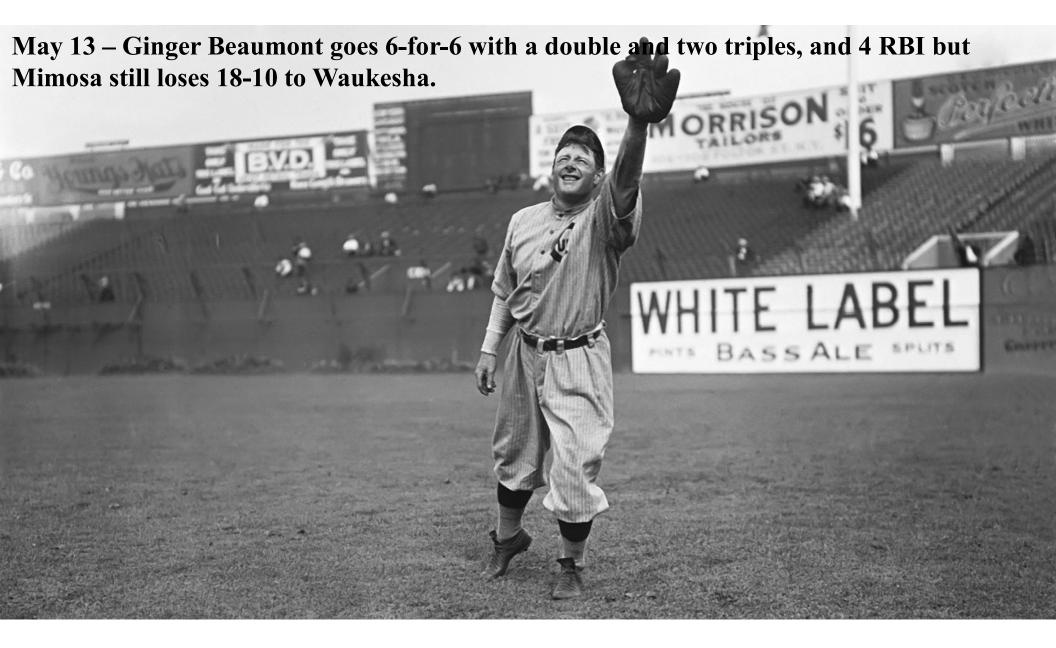


plus these two extended contests:

16 Innings – June 1 – Hereford scored in the 9th inning to force extra innings, then won in the 16th when DOC LYON singled home the game winner with 2 men out to defeat Jack Warhop and the Waukesha Freemen, 3-2.

17 Innings – May 27 – Waukesha was again on the losing side, and Jack Warhop again the losing pitcher as London defeated the Freemen, 5-3 in 17 innings









June 13 & 14 Ty Cobb has back-to-back five hit afternoons for Buffalo in Hyde Park, leading the Mules to wins of 14-5 and 11-0. George Moriarty has a pair of 5-hit days for Buffalo (June 29 and August 14), matching team mate Ty Cobb for the league high










Eddie Collins has a pair of 5hit days for the Cleveland Naps (July 20 and September 26) Eddie Grant has a pair of 5-hit days for London (May 29 and September 14) July 8 Kaiser Wilhelm is the only pitcher to record five hits in one game, going 5-for-6 with a triple as Hereford crushes the Mallards, 20-2. August 31 Player-Manager Roy Hobbs goes 5-for-5 with a double as the Naps win 10-2 in Grand Rapids

de-

A trio of Cleveland Spiders each had a five-hit day this season: Bill Carrigan, Kitty Bransfield and Donie Bush









A trio of Pittsburgh Rebels each had five-hit days this season: George Stovall, Joe Tinker and Tris Speaker




Frank "Home Run" Baker and Chief Wilson of South Starrucca had 5-hit days, as did Circus Solly Hofman of Turin.







Tom Raftery and George Stone of Bergen each had a 5-hit day this year, as did Earle Gardner of Bradenton.







Three others with 5-hit days were Whitey Alperman (London), Doc Egan (Mimosa) and

